

(2.54 mm) .100" PITCH • IDSS/IDSD/IDMS/IDMD SERIES

IDSS/IDMS/IDMD

Mates:

TSW, MTSW, TSM, EJH, PHT, HMTSW, HTSW, HW, DW, EW, ZW, MTLW

IDSD Mates:

TST, HTST, ZST, BST, EJH

SPECIFICATIONS

Insulator Material: Black Glass Filled Polyester Contact (IDSS/IDSD):

Terminal (IDMS/IDMD): Phosphor Bronze Plating:

Au over 50 μ" (1.27 μm) Ni or Sn over 100 μ" (2.54 μm) Cu or 50 μ" (1.27 μm) Ni

Wire: 28 AWG 7/36 stranded

Tinned Copper
Current Rating (IDSD/TST):

3.4 A per pin (2 pins powered)

Current Rating (IDMD):

3 A per pin (2 pins powered)

Temperature Range: -20 °C to +105 °C (Rainbow Cable) -40 °C to +105 °C (Gray Cable)

Voltage Rating: 425 VAC/600 VDC Lead Size Range:

(0.56 mm) .022" SQ to (0.71 mm) .028" SQ **Lead Insertion Depth:**

(5.59 mm) .220" to (6.22 mm) .245"

SERIES ROW OPTION

NO. PINS PER ROW

IDM

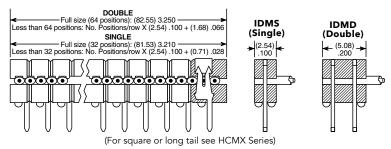
= Standard Tail Male Plug

IDS = Socket

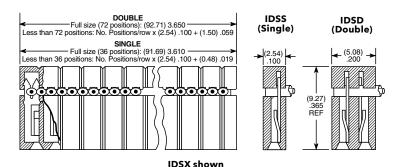
S = Single

D = Double (Color coded cable Not available for 31 thru 36 pins/row. See –G option.) -02 thru -32

-02 thru -36 = IDSS/IDSD



IDMX shown



ALSO AVAILABLE

Molded-To-Position IDC Assembles

Low Profile

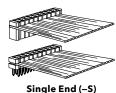
Skinny side locks

Dual beam contacts

Single and double row

(6.35mm) .025" square and (5,84mm) .230" length tail available

Visit samtec.com?HCSD, samtec.com?HCSS, samtec.com?HCMD or samtec.com?HCMS for more detailed information.







Double End (-D) Transfer End (-T)

Note:

This Series is non-standard, non-returnable.







END ASSEMBLY

ASSEMBLED LENGHTH

OPTION

= Single End (Socket or Male Plug on one end)

-D

= Double End (Socket or Male Plug on each end)

-T

= Transfer End (Male Plug on one end with socket on other. Begin part number with IDM)

-"XX.XX"

= Assembled Length

= Tin Plating (Both Ends)

 $\begin{array}{c} \textbf{-C} \\ = \text{Tin IDM,} \\ \text{10 } \mu^{\text{\tiny{II}}} \ (0.25 \ \mu\text{m}) \ \text{Gold IDS} \\ \text{(-T End } \ \text{Assembly Required)} \end{array}$

= Tin IDS, 10 μ "(0.25 μ m) Gold IDM (-T End Assembly Required)

-P "XX"

=Polarized
Specify "XX" as position.
For Double the same position will be polarized on both ends. (Not available on IDM unless transfer, then only the socket is polarized.)

Gray Cable
Specify –G for Gray cable.
Gray cable has one red edge.
IDSS and IDMS uses
(2.54 mm) .100" centerline cable.
IDSD and IDMD uses
(1.27 mm) .050" centerline cable.
Cable is 28 AWG 7/36 copper wire.
Standard cable is same as
above except color above except color

-ST "X"

= Stripped & Tinned
(Specify Suffix from table)
(All dimensions are \pm $^{1}/_{16}$ " (1.59 mm)
(Not available in 28 positions and higher)

-B "XX" = Breakout

(Specify "XX" as number of conductors to be broken out) (Breakout starts with Number 1 lead indicated by brown wire or red stripe. Shown on top side)

-RW

= Reversed Wiring (#1 wire opposite position #1)

-**S "XX"** = Daisy Chain, Single (When mating double row connector with two single row connectors, the outer most single will be connected to Conductor #1 and the inside single to Conductor #2)

-D "XX" = Daisy Chain, Double

-W "XX"= Wiring Reverse Daisy Chain, Single (Same as –S "XX" except outer strip connected to Conductor #2 and inside strip connected to Conductor #1)

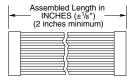
-R

= Reverse

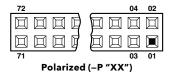
-M

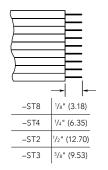
= Middle Reverse (Requires –SXX, –WXX or –DXX)

= Outside Reverse (Requires –SXX, –WXX or –DXX)



Assembled Length (-"XX.XX")





Stripped & Tinned (-ST "X")

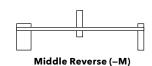


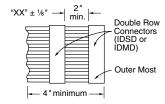
Reverse (-R)



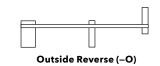
Breakout starts with Number 1 lead indicated by brown wire or red stripe. Shown on top side.

Breakout (-B "X")





Daisy Chain Single (-S "XX")



X-ON Electronics

Largest Supplier of Electrical and Electronic Components

Click to view similar products for Ribbon Cables / IDC Cables category:

Click to view products by Samtec manufacturer:

Other Similar products are found below:

FSK-12A AWG28-10G EHJ3C EHJ4C cab-LVDV-PWR-10-15 FSP-25A 3365/15 (100FT) cab-LVDV-DAT-34-15 49635-C62-S2 1-3636-600-5204 92315-1408 426171120-3 3625/08 (100M) 0044704 2-1589735-3 JSM015PP2DCC23N 92301-0283 ACL-eSSI-2 92301-0718 MMSDT-06-20-S-05.5-D-K-LDX IDD-04-G NM-2J2-051-PS1-JJAB 1700/14SF (100FT) 1700/26SF (100FT) 1700/34SF (100FT) 3801/09 (100FT) 119-885 DS1057-06A282R-30.5 DS1057-12A282R-30.5 DS1057-14A282R-76.5 DS1057-20A282R-76.5 DS1057-24A282R-76.5 DS1057-26A282R-76.5 DS1057-30A282R-76.5 DS1057-34A282R-76.5 DS1057-40A282R-76.5 DS1057-60A282R-76.5 DS1057-64A282R-76.5 DS1058-30M28-30.5 3750/10 (100FT) 0015712 0015905 S30109 11203 11223 11243 11262 0037147 0022512