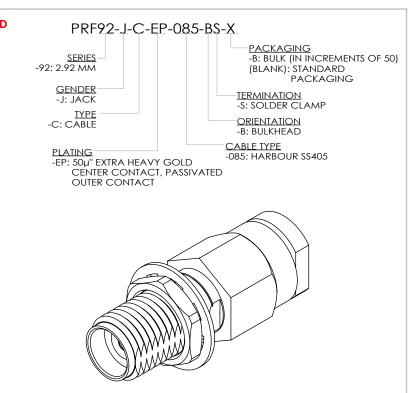
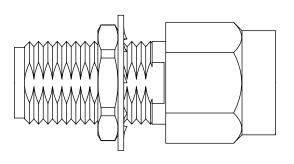
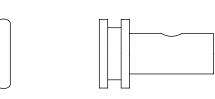
REVISION C DESIGNED & DIMENSIONED IN INCHES[MILLIMETERS] DO NOT .888±.020[22.56±0.51] SCALE FROM THIS PRINT .227±.010[5.77±0.25] .250 FLATS .450[11.43] .250-36 UNS-2B · Ø .120 [3.05] THREAD -.076[1.93] REF .025 [0.64] REF $\emptyset.310[7.87]$ REF. PLANE (TYP) .125 3.18



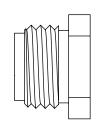


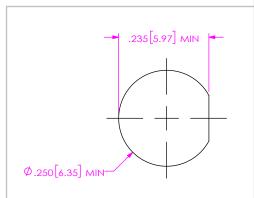
LOCK NUT

LOCKWASHER



.312 HEX





EXPLODED VIEW NOT TO SCALE (FOR CLARITY ONLY)

MAX PANEL

NOTES:

1. MATERIALS:

BODY, CLAMP NUT, OUTER CONTACT, JAM NUT, LOCK WASHER: STAINLESS STEEL

CONTACT: BERYLLIUM COPPER SOLDER FERRULE: BRASS ALLOY

BEAD: PCTFE O-RING: SILICONE RUBBER

2. FINISH:

BODY, CLAMP NUT, OUTER CONTACT, JAM NUT, LOCK WASHER: PASSIVATED CONTACT, SOLDER FERRULE: 50µ" GOLD OVER 50µ" NICKEL PLATE

3. PCI P/N: 3187

4. BULK PACKAGING OPTION (-B) FOR ORDERS IN INCREMENTS OF 50 PCS.

UNLESS OTHERWISE SPECIFIED, DIMENSIONS ARE IN INCHES. TOLERANCES ARE:

DECIMALS **ANGLES** .XX: ±.01[0.3] .XXX: ±.005[0.13] .XXXX: ±.0005[0.013]

F:\DWG\MISC\MKTG\PRF92-J-C-EP-085-BS-X-MKT.SLDDRW

PROPRIETARY NOTE

THIS DOCUMENT CONTAINS CONFIDENTIAL AND PROPRIETARY INFORMATION AND ALL DESIGN, MANUFACTURING, REPRODUCTION, USE, PATENT RIGHTS AND SALES RIGHTS ARE EXPRESSLY RESERVED BY SAMTEC, INC. THIS DOCUMENT SHALL NOT BE DISCLOSED, IN WHOLE OR PART, TO ANY UNAUTHORIZED PERSON OR ENTITY NOR REPRODUCED, TRANSFERRED OR INCORPORATED IN ANY
OTHER PROJECT IN ANY MANNER WITHOUT THE EXPRESS

DO NOT SCALE DRAWING

520 PARK EAST BLVD, NEW ALBANY, IN 47150 PHONE: 812-944-6733 FAX: 812-948-5047 e-Mail info@SAMTEC.com code 55322

DESCRIPTION: 2.92MM BULKHEAD JACK. SOLDER CLAMP FOR HARBOUR SS405 CABLE

DWG. NO.

PRF92-J-C-EP-085-BS-X

RECOMMENDED PCB LAYOUT

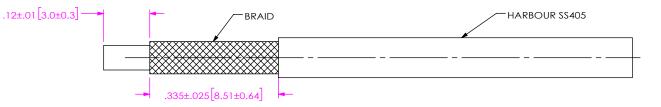
SHEET SCALE: 3.5:1

BY: HENSON T 04/16/2019 | SHEET 1 OF 2

REVISION C

CABLE APPLICATION VIEWS

1A. TRIM CABLE TO EXPOSE DIELECTRIC CORE & BRAID AS SHOWN. 1B. PRE-TIN EXPOSED BRAID.



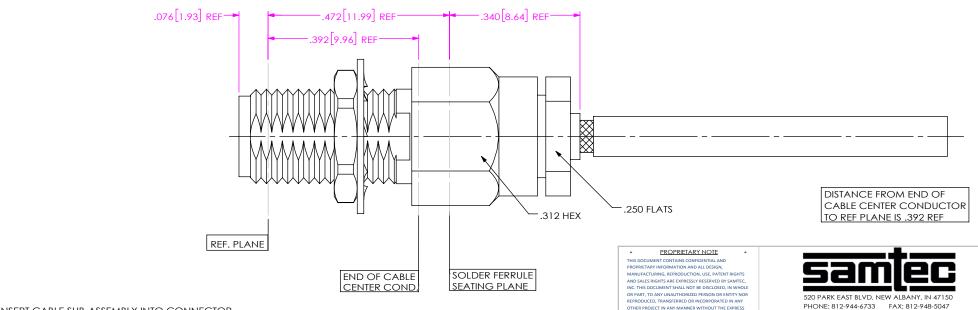
IN-PROCESS VIEW 1

2A: SLIDE CLAMP NUT ONTO CABLE IN ORIENTATION SHOWN.

- 2B: INSERT CABLE INTO SOLDER FERRULE UNTIL FULLY SEATED. THEN SOLDER CABLE TO FERRULE WHERE SHOWN.
- 2C: TRIM CABLE DIELECTRIC FLUSH WITH FERRULE FACE (DO NOT SCORE CENTER CONDUCTOR). THEN POINT CENTER CONDUCTOR AS SHOWN

.08±.01 [2.0±0.3] O-RING SOLDER **FERRULE** SOLDER CLAMP NUT-

IN-PROCESS VIEW 2



IN-PROCESS VIEW 3

CLAMP NUT TO 25-35 IN. LBS.

3: INSERT CABLE SUB-ASSEMBLY INTO CONNECTOR

BODY UNTIL SOLDER FERRULE IS SEATED AND TIGHTEN

F:\DWG\MISC\MKTG\PRF92-J-C-EP-085-BS-X-MKT.SLDDRW

PHONE: 812-944-6733 FAX: 812-948-5047 e-Mail info@SAMTEC.com code 55322

DESCRIPTION: 2.92MM BULKHEAD JACK. SOLDER CLAMP FOR HARBOUR SS405 CABLE

DWG. NO.

DO NOT SCALE DRAWING

SHEET SCALE: 3:1

PRF92-J-C-EP-085-BS-X

BY: HENSON T 04/16/2019 SHEET 2 OF 2

X-ON Electronics

Largest Supplier of Electrical and Electronic Components

Click to view similar products for RF Connectors / Coaxial Connectors category:

Click to view products by Samtec manufacturer:

Other Similar products are found below:

8915-1511-000 89674-0827 6001-7071-019 6002-7051-003 6002-7551-202 6059674-1 619550-1 630059-000 M39030/3-01N 6500-7071-046 6769 CX050L2AQ 7002-1541-010 7002-1542-011 7004-1512-000 7009-1511-004 7010-1511-000 7029-1511-060 7101-1541-010 7101-1571-002 7145-1521-002 7203-1571-003 7209-1511-011 7210-1511-015 7210-1511-019 73137-5015 73216-2241 73404-2300 7405-1521-005 7405-1521-802 8527 8547 FS11V 877931 8808-1511-001 9074-9513-000 9101-9573-002 910A205F 9130-9573-002 PL11SC-026 PL375-33 PL40-5 PL74C-221 PL75MC-217 PL803-7 1200690078 1-201144-1 R107003010W R110A172100 R112186000