

## (1.27 mm) .050" PITCH • DISCRETE WIRE ASSEMBLY/COMPONENTS

## **SERIES**

# POSITIONS PER ROW

## WIRE GAUGE

**PLATING** 

OPTION

**-G** = 10 μ" (0.25 μm)

Gold on

contact.

Gold Flash

on balance

No. of Positions ← x (1.27) .050 → + (0.53) .021

End 1 Notch (Always Up)

# ASSEMBLED LENGTH

### **END** OPTION

# END 2 OPTION

**SFSS** 

= Single Row Blue \*Teflon® Cable

= Single Row PVC Cable **SFSST** 

-03, -04, -05, -07, -10, -15, -20, -25, -40, -50 (Standard sizes)

-28 = 28 AWG

-28C = Color Coded Cable (SFSS only)

-30

= 30 AWG

-"XX.XX" = Assembled Length in Inches

(76.20 mm) 03.00" min. for –S end option

(82.60 mm) 03.25" min. for –D end option **-S** = Single Ended

-D = Double Ended

-SR = Single Ended

Retention Latch (TFM-WT option required for mating)

-DR = Double Ended Retention Latch (TFM-WT option required for mating)

Requires -D or -DR (End 1 Notch Up)

–NUS

= Notch up, straight (Pin 1 to Pin N)

-NDS

Notch down, straight (Pin 1 to Pin 1)

### SFSS(T) **Board Mates:**

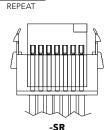
(-SR & -DR requires -WT option)

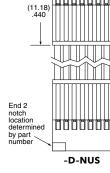
### **SPECIFICATIONS**

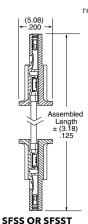
Insulator Material: Black I CF **Contact Material:** BeCu Plating: Au over 50 μ" (1.27 μm) Ni **Current Rating:** 2.9 A per pin (2 pins powered)

Operating Temp Range:
-10 °C to +80 °C (PVC)
-40 °C to +125 °C (\*Teflon®) Voltage Rating: 275 VAC (PVC) 235 VAC (\*Teflon®) Wire: 28 or 30 AWG

### -28C CABLE COLOR CODING PIN **COLOR** BROWN RFD 2 3 ORANGE 4 YELLOW 5 GREEN 6 VIOLET GRAY 8 WHITE 9 BLACK 10 BLUE ETC







\*DuPont™ Teflon® is a registered trademark of the E.I. du Pont de Nemours and Company or its affiliates.

**Notes:** Teflon® cable is intended for crimp only. Contact Samtec for solderable cable applications.

For wiring option information refer to drawings on web.

## **ISDF**

### **POSITIONS PER ROW**

# **OPTION**

## **OPTION**

View complete specifications at: samtec.com?SFSS & samtec.com?SFSST

## **SERIES**

# **GAUGE**

### 01 **PLATING**

-03, -04, -05, -07, -10, -15, -20, -25, -40, -50 (Standard sizes)

-S Single Row

No. of Positions ← x (1.27) .050 → + (0.53) .021

-M CC03R = Metal Contact, Full Reel Retention (35,000 Parts per Reel) Latch

**CC03M** 

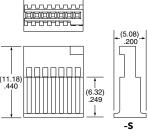
= Contact, Mini Reel (1,000 - 5,000 Parts

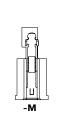


-GF Gold flash contact

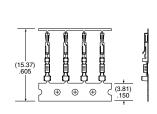
-G  $= 10 \mu'' (0.25 \mu m)$ Gold on contact











TOOLING	
Hand Tool: CAT-HT-203-2830-12	Mini Applicator: CAT-MC-203-2830-XX-01
Clamp for mounting hand tool: CAT-HT-MNT-01	Extraction Tool: CAT-EX-169-01

**Note:** Some lengths, styles and options are non-standard, non-returnable.

View complete specifications at: samtec.com?ISDF, samtec.com?CC03R & samtec.com?CC03M

## **X-ON Electronics**

Largest Supplier of Electrical and Electronic Components

Click to view similar products for Rectangular Cable Assemblies category:

Click to view products by Samtec manufacturer:

Other Similar products are found below:

MC320E-N-23 A08KR08KR26E203B G125FC10668L0-0300L G125FC10668L0-0150L G125-FC11068L0-0150L G125-FC11068L0-0300L A06XAF06XAF22K254B A10XAF10XAF22K152B A13KR13KR26E254B A12SUR12SUR32W203A A16KR16KR26E203B A12KR12KR26E305A A12KR12KR26E305B A12ZR12ZR28H203B A12ZR12ZR28H203A A10SR10SR30K254A A09SR09SR30K305A A14KR14KR26E254B A10ZR10ZR28H254A A09ZR09ZR28H305A A09ZR09ZR28H305B A13ZR13ZR28H203A A15KR15KR26E254A A13KR13KR26E305B A11ZR11ZR28H254A A11ZR11ZR28H254B A11SR11SR30K254A A12SUR12SUR32W254A A10ZR10ZR28H305A A14KR14KR26E305B A10ZR10ZR28H305B A12ZR12ZR28H254A A15KR15KR26E305A A15KR15KR26E305B A11ZR11SR30K305A A11ZR11ZR28H305B A12ZR12ZR28H254A A12SUR12SUR32W305A A15KR15KR26E305B A11ZR11SR30K305A A11ZR11ZR28H305B A13ZR13ZR28H254A A12SUR12SUR32W305A A12ZR12ZR28H305A A12ZR12ZR28H305A A12ZR12ZR28H305A A12ZR12ZR28H305A A12ZR12ZR28H305A A12ZR12ZR28H305A A12ZR12ZR28H305A A12ZR12ZR28H305A A12ZR12ZR28H305B A20XAF20XAF22K51B A13ZR13ZR28H305A A20XAF20XAF22K102B A20XAF20XAF22K102B A20XAF20XAF22K305B A20XAF20XAF22K254B A20XAF20XAF22K305B A16XSR16XSR36R254B