Product data sheet Characteristics

ABL8MEM12020 regulated SMPS - 1 or 2-phase - 100..240 V AC - 12 V - 2 A

Product availability: Stock - Normally stocked in distribution facility

L N TO:-SOUND TO:-SO

Main	
Range of product	Phaseo
Product or component type	Power supply
Power supply type	Regulated switch mode
Input voltage	100240 V AC phase to phase, terminal(s): L1-L2 100240 V AC single phase, terminal(s): N-L1 120250 V DC
Output voltage	1215 V DC
Rated power in W	25 W
Input protection type	Integrated fuse (not interchangeable)
Power supply output current	2.1 A
Output protection type	Against short-circuits
Ambient air temperature for operation	-13131 °F (-2555 °C) without 5570 °C with

Complementary

Complementary	
Input voltage limits	85264 V
Network frequency	4763 Hz
Inrush current	20 A
Cos phi	0.5
Efficiency	80 %
Output voltage limits	11.415 V adjustable
Power dissipation in W	6.2 W
Current consumption	0.35 A at 240 V 0.6 A at 100 V
Line and load regulation	+/- 3 %
Residual ripple	250 mV
Holding time	>= 10 ms at 100 V
Connections - terminals	Screw type terminals input connection, connection capacity: 2 x 0.142 x 2.5 mm ² AWG 26AWG 14 Screw type terminals output connection, connection capacity: 4 x 0.144 x 2.5 mm ² AWG 26AWG 14
Marking	CE
Mounting support	35 x 15 mm symmetrical DIN rail Panel 2 screws, diameter : 4 mm 35 x 7.5 mm symmetrical DIN rail
Operating position	Vertical
Operating altitude	6561.68 ft (2000 m)
Output coupling	Series Parallel
Name of test	Harmonic current emission conforming to EN/IEC 61000-3-2 Conducted emissions on the power line conforming to EN 55022 Class B Electrostatic discharges conforming to EN/IEC 61000-4-2 Emission conforming to EN 50081-1 Induced electromagnetic field conforming to EN/IEC 61000-4-6 Primary outage conforming to IEC 61000-4-11 Radiated electromagnetic field conforming to EN/IEC 61000-4-3 Radiated emissions conforming to EN 55022 Class B Rapid transient conforming to IEC 61000-4-4 Surge conforming to EN/IEC 61000-4-5
Status LED	1 LED green output voltage
Depth	



The information provided in this documentation contains general descriptions and/or technical characteristics of the performance of the products contained herein. This documentation is not interned as a substitute for and is not to be used for determining substituting or these products for specific user applications. It is the dury of any sub-user or integrator to perform the appropriate and complete risk analysis, evaluation and testing of the products for specific user applications. Neither Schneider Electric Industries SAS nor any of its affiliates or subsidiaries shall be responsible or liable for misuse of the information contained herein.

Height	3.94 in (100 mm)		
Width	2.13 in (54 mm)		
Product weight	0.43 lb(US) (0.195 kg)		
Environment			
oduct certifications KC CSA 22-2 No 950 CCSAus CULus 508 RCM EAC TUV 60950-1			
Standards	CSA C22.2 No 60950-1 UL 508		
Environmental characteristic	EMC conforming to EN 55022 Class B EMC conforming to EN 61000-6-3 EMC conforming to EN/IEC 61000-6-2 EMC conforming to EN/IEC 61204-3 Safety conforming to EN/IEC 60950-1 Safety conforming to SELV		
IP degree of protection	IP20 conforming to EN/IEC 60529		
Ambient air temperature for storage	-40158 °F (-4070 °C)		
Relative humidity	090 % during operation		

	095 % in storage
Overvoltage category	Class II conforming to VDE 0106-1
Dielectric strength	Between input and output

Ordering and shipping details

Category	22525 - ABL8 AND ABL7 POWER SUPPLIE		
Discount Schedule	CP12		
GTIN	00785901608264		
Nbr. of units in pkg.	1		
Package weight(Lbs)	0.51000000000001		
Returnability	Y		
Country of origin	CN		

Offer Sustainability

California proposition 65	WARNING: This product can expose you to chemicals including:
Substance 1	Lead and lead compounds, which is known to the State of California to cause can- cer and birth defects or other reproductive harm.
More information	For more information go to www.p65warnings.ca.gov

Contractual warranty

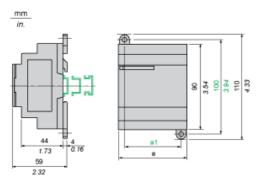
Warranty period

18 months

ABL8MEM12020

Regulated Switch Mode Power Supplies

Dimensions

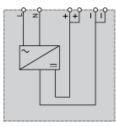


	a in mm	a in in.	a1 in mm	a1 in in.
ABL8MEM05040	54	2.12	42	1.65
ABL8MEM12020	54	2.12	42	1.65
ABL8MEM24003	36	1.41	24	0.94
ABL8MEM24006	36	1.41	24	0.94
ABL8MEM24012	54	2.12	42	1.65
ABL7RM24025	74	2.91	60	2.36

ABL8MEM12020

Regulated Switch Mode Power Supply

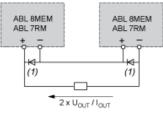
Internal Wiring Diagram



Regulated Switch Mode Power Supplies

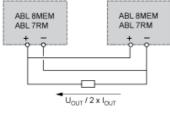
Series or Parallel Connection

Series Connection



(1) Two Shottky diodes Imin = power supply In and Vmin = 50 V

Parallel Connection



Family	Series	Parallel
ABL 7RM/8MEM	2 products max.	2 products max.

NOTE: Series or parallel connection is only recommended for products with identical references.

ABL8MEM12020

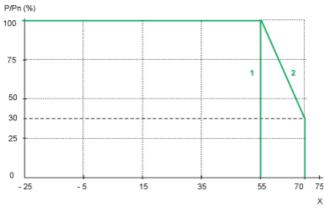
Regulated Switch Mode Power Supplies

Derating

The ambient temperature is a determining factor that limits the power an electronic power supply can deliver continuously. If the temperature around the electronic components is too high, their life will be significantly reduced.

The nominal ambient temperature for the Modular range of Phaseo power supplies is 55°C. Above this temperature, derating is necessary up to a maximum temperature of 70°C (except for the ABL7RM24025 model).

The graph below shows the power as a percentage of the nominal power that the power supply can deliver continuously, depending on the ambient temperature.



X Maximum operating temperature (°C)

(1) With an ABL7RM24025

(2) With an ABL8MEM•••••

X-ON Electronics

Largest Supplier of Electrical and Electronic Components

Click to view similar products for DIN Rail Power Supplies category:

Click to view products by Schneider manufacturer:

Other Similar products are found below :

 PS-S6024
 DVP01PU-S
 DVP06AD-S
 DVP06XA-S
 DVPDNET-SL
 DVPDT01-S
 DVPPS01
 PS-6012
 PS9Z-5R1G
 PS-C24024

 DVP08ST11N
 DVPACAB530
 DVPCOPM-SL
 DVPEN01-SL
 DVPPF01-S
 ADNB008-48-1PM-C
 ADNB017-24-1PM-C
 ADNB040-24

 1PM-C
 ADNB034-12-1PM-C
 SS14011524
 S8TS-06024-E1
 PS-UPS40
 PSC-6024
 PSD-A60W12
 96PS-A120WDIN
 PSD-A60W48
 PSD

 A40W12
 PSD-A40W24
 SMP21-L20-DC24V-5A
 PSD-A40W48
 S8T-DCBU-02
 PS-S4024
 NTPS-24-1.3
 PST-96024
 S82YVSC4P
 PS

 S4005
 PS-10024
 PS-C12024
 PSP-480S24
 PS-C48024
 PSC-2024
 PSC-4012
 PSC-4048
 PSC-9615
 PSC-15124
 PSC-15148

 PSC-24148
 PSC-48148
 TRIO-PS-2G/1AC/12DC/5/C2LP
 PS
 PS
 PS
 PS
 PS