Product data sheet Characteristics

RM17TG00 phase control relay RM17-T - range 183..528 V AC



Product availability: Stock - Normally stocked in distribution facility



Main	
Range of product	Zelio Control
Product or component type	Modular measurement and control relays
Relay type	Control relay
Product specific applica- tion	For 3-phase supply
Relay name	RM17TG
Relay monitored para- meters	Phase failure detection Phase sequence
Time delay	Without
Switching capacity in VA	1250 VA
Measurement range	208480 V voltage AC

Complementary

Complementary	
Maximum switching voltage	250 V AC 250 V DC
Minimum switching current	10 mA at 5 V DC
Supply voltage limits	183528 V AC
Control circuit voltage limits	- 12 % + 10 % Un
Power consumption in VA	022 VA at 400 V AC 50 Hz
Voltage detection threshold	< 100 V for phase failure AC
Control circuit frequency	5060 Hz +/- 10 %
Output contacts	1 C/O
Nominal output current	5 A
Measurement voltage limits	183528 V AC
Delay at power up	<= 650 ms
Voltage range	183528 V
Response time	<= 130 ms in the event of a fault
Marking	CE
Overvoltage category	III conforming to IEC 60664-1
Insulation resistance	> 500 MOhm at 500 V DC conforming to IEC 60255-5> 500 MOhm at 500 V DC conforming to IEC 60664-1
[Ui] rated insulation voltage	400 V conforming to IEC 60664-1
Supply frequency	50/60 Hz +/- 10 %
Operating position	Any position without
Connections - terminals	Screw terminals 1 x 0.51 x 4 mm ² - AWG 20AWG 11, solid cable without ca- ble end Screw terminals 2 x 0.52 x 2.5 mm ² - AWG 20AWG 14, solid cable without cable end Screw terminals 1 x 0.21 x 2.5 mm ² - AWG 24AWG 12, flexible cable with ca- ble end Screw terminals 2 x 0.22 x 1.5 mm ² - AWG 24AWG 16, flexible cable with ca- ble end
Tightening torque	5.318.85 lbf.in (0.61 N.m) conforming to IEC 60947-1
Housing material	Self-extinguishing plastic
Local signalling	LED yellow relay ON
Mounting support	35 mm symmetrical DIN rail conforming to EN/IEC 60715
Electrical durability	100000 cycles



Mechanical durability	<= 30000000 cycles	
Operating rate	<= 360 operations/hour under full load	
Utilisation category	AC-12 conforming to IEC 60947-5-1 AC-13 conforming to IEC 60947-5-1 AC-14 conforming to IEC 60947-5-1 AC-15 conforming to IEC 60947-5-1 DC-12 conforming to IEC 60947-5-1 DC-13 conforming to IEC 60947-5-1	
Safety reliability data	MTTFd = 924.6 years B10d = 850000	
Width	0.69 in (17.5 mm)	
Product weight	0.29 lb(US) (0.13 kg)	

Environment

Electromagnetic compatibility	Emission standard for industrial environments conforming to EN/IEC 61000-6-4
	Emission standard for residential, commercial and light-industrial environments
	conforming to EN/IEC 61000-6-3
	Immunity for industrial environments conforming to EN/IEC 61000-6-2
Standards	EN/IEC 60255-1
Product certifications	CSA
	C-Tick
	GL
	GOST
	UL
Directives	89/336/EEC - electromagnetic compatibility
	73/23/EEC - low voltage directive
Ambient air temperature for storage	-40158 °F (-4070 °C)
Ambient air temperature for operation	-4122 °F (-2050 °C)
Relative humidity	95 % at 131 °F (55 °C) conforming to IEC 60068-2-30
Vibration resistance	0.35 mm (f = 557.6 Hz) conforming to IEC 60068-2-6
	1 gn (f = 57.6150 Hz) conforming to IEC 60255-21-1
Shock resistance	15 gn 11 ms conforming to IEC 60255-21-1
IP degree of protection	IP20(Terminals) conforming to IEC 60529
	IP30 (casing) conforming to IEC 60529
Pollution degree	3 conforming to IEC 60664-1
Dielectric test voltage	2 kV 1 min AC 50 Hz
Non-dissipating shock wave	4 kV

Ordering and shipping details

Category	22380 - RELAYS-MEASUREMENT (RM17-RM35)
Discount Schedule	CP2
GTIN	00785901662785
Nbr. of units in pkg.	1
Package weight(Lbs)	0.19
Returnability	Υ
Country of origin	ID

Offer Sustainability

Compliant - since 0701 - Schneider Electric declaration of conformity
Reference not containing SVHC above the threshold
Available
Available
WARNING: This product can expose you to chemicals including:
Lead and lead compounds, which is known to the State of California to cause can- cer and birth defects or other reproductive harm.
For more information go to www.p65warnings.ca.gov

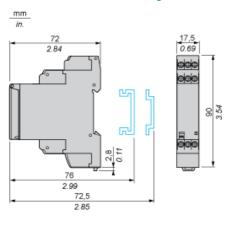
Contractual warranty

Warranty period

18 months

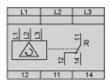
3-Phase Supply Control Relays

Dimensions and Mounting



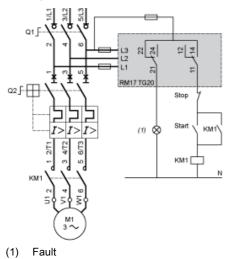
3-Phase Supply Control Relays

Wiring Diagram



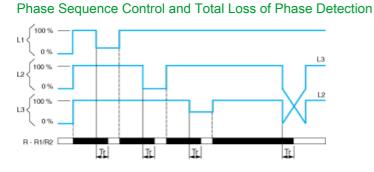
Application Scheme

Example



RM17TG00

Function Diagram



Legend

Tr Response time on appearance of a fault

L1, L2, L3 Phases of the supply voltage monitored

R - R1/R2 Output relay(s),

Relay status: black color = energized.

X-ON Electronics

Largest Supplier of Electrical and Electronic Components

Click to view similar products for Industrial Relays category:

Click to view products by Schneider manufacturer:

Other Similar products are found below :

6-1617801-8 6-1618107-9 7-1618273-3 EV250-4A-02 EV250-6A-01 FCA-125-CX8 FCA-325-159 FCA-410-138 8000-S3121 8-1618273-6 8-1618393-1 GCA63A220VAC60HZ GCA63A277VAC60HZ GCA63A600VAC60HZ 1-1672275-3 1-1833005-4 H-16/S1 A711Z H-8C H-8/S11 H-8/S68 ACC530U20 ACC730U30 RF303ZM4-12 DH18DA 1423675-8 AR4-15F13-C01 AR7-41F11 AVR907 15732A200 B07B032AC1-0329 B329 B490A 1618279-1 BHR124Y 1810DDB-SX N417 P30C42A12D1-120 2-1617748-6 2-1618375-1 2-1618396-6 2-1618398-1 JMAPD-5XL JMGACD-5M JMGSC-5LW JMGSCD-5L PBO-18A1218 PBO-40A3040 K8DSPH1200480VAC KA-3C-12A