# RXG21BD

interface plug-in relay - Zelio RXG - 2 C/O standard - 24V DC - 5A - with LTB



Product availability: Non-Stock - Not normally stocked in distribution facility



Main	
Range of product	Zelio Relay
Series name	Interface relay
Product or component type	Plug-in relay
Device short name	RXG
Contacts type and composition	2 C/O

Complementary

Status LED	Without
Contacts material	Silver alloy (AgSnO2In2O3)
Maximum contact resistance	100 mOhm
[Ithe] conventional enclosed thermal current	5 A (temperature : -40131 °F (-4055 °C))
[le] rated operational current	5 A at 30 V DC conforming to UL 5 A at 30 V DC conforming to IEC 5 A at 250 V AC conforming to IEC 5 A at 250 V AC conforming to UL
Maximum switching voltage	250 V AC 30 V DC
Load current	5 A at 250 V AC
Maximum switching capacity	1250 VA
Minimum switching capacity	50 mW at 10 mA, 5 V DC
Operating rate	<= 18000 cycles/hour no-load <= 1800 cycles/hour under load
Utilisation coefficient	20 %
Mechanical durability	10000000 cycles
Electrical durability	100000 cycles NO resistive load at 55 °C 100000 cycles NC resistive load at 55 °C
[Ui] rated insulation voltage	250 V conforming to IEC 300 V conforming to UL 300 V conforming to CSA
[Uimp] rated impulse withstand voltage	6 kV 1.2/50 μs
Dielectric strength	5000 V AC (reinforced insulation between coil and contact) 3000 V AC (basic insulation between poles) 1000 V AC (micro disconnection between contacts)
Coil resistance	1100 Ohm +/- 10 %
Insulation resistance	1000 MOhm at 500 V DC
Test levels	Level A group mounting
Mounting position	Any position
Drop-out voltage threshold	>= 0.1 Uc DC
Coil insulation class	Class F
Operate time	20 ms
Release time	20 ms
[Uc] control circuit voltage	24 V DC
Safety reliability data	B10d = 100000

Colour of cover	Standard	
Control type	Lockable test button	
Local signalling	Flag	
Product weight	0.04 lb(US) (0.02 kg)	
Device presentation	Complete product	

#### Environment

Vibration resistance	3 gn (f = $10150$ Hz), amplitude +/- $0.75$ mm (in operation) 5 gn (f = $10150$ Hz), amplitude +/- $0.75$ mm (not in operation)
IP degree of protection	IP40
Shock resistance	20 gn in operation 100 gn not in operation
Protection category	RT I
Standards	UL 508 CSA C22.2 No 14 IEC 61810-1
Product certifications	EAC CSA RoHS CE UL REACH China RoHS
Pollution degree	2
Overvoltage category	III
Ambient air temperature for storage	-40185 °F (-4085 °C)
Ambient air temperature for operation	-40158 °F (-4070 °C)
Relative humidity	1085 %
Torque value	0.8 N.m

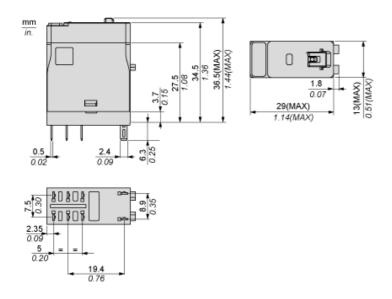
### Ordering and shipping details

21127 - ZELIO ICE CUBE RELAYS
CP2
00785901612711
10
4.00000000000001E-2
N
CN

#### Offer Sustainability

Onor odolamability	
Sustainable offer status	Green Premium product
RoHS (date code: YYWW)	Compliant - since 1426 - Schneider Electric declaration of conformity Schneider Electric declaration of conformity
REACh	Reference not containing SVHC above the threshold
Product environmental profile	Available
Product end of life instructions	Need no specific recycling operations
California proposition 65	WARNING: This product can expose you to chemicals including:
Substance 1	Nickel compounds, which is known to the State of California to cause cancer, and
Substance 2	Di-isodecyl phthalate (DIDP), which is known to the State of California to cause birth defects or other reproductive harm.
More information	For more information go to www.p65warnings.ca.gov

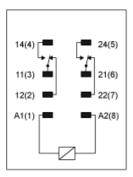
#### **Dimensions**



# Product data sheet Connections and Schema

# RXG21BD

## Wiring Diagram




# Product data sheet **Performance Curves**

## RXG21BD

#### Performance Curves

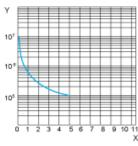
#### Maximum Switching Capacity



- Switching voltage (V) Switching current (A)
- (1) AC Resistive Load
- AC Inductive Load cos(Ø)=0.4 (2)
- (3) DC Resistive Load
- (4) DC Inductive Load (L/R=7ms)

### Life Expectancy

#### Resistive Load

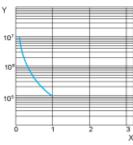


Contact Current (A)

Operating Cycle Number

#### Life Expectancy

#### Inductive Load

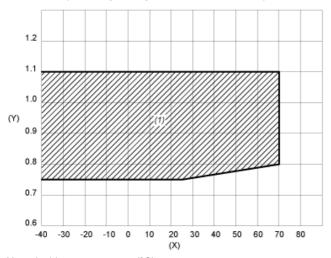


Contact Current (A) Operating Cycle Number

NOTE: These are typical curves, actual durability depends on load, environment, duty cycle, etc.

#### Coil Operating Range

### DC Coil Operating Range VS Ambient Temperature



- X: Ambient temperature (°C)
  Y: Coil voltage (U/Uc)
  (1) Permitted operating range area

# **X-ON Electronics**

Largest Supplier of Electrical and Electronic Components

Click to view similar products for General Purpose Relays category:

Click to view products by Schneider manufacturer:

Other Similar products are found below:

PCN-105D3MH,000 59641F200 LY1SAC110120 5X827E 5X837F 5X840F 5X842F 5X848E LY2N-AC120 LY2S-AC220/240 LY2-US-AC120 LY3-US-AC120 LY4F-UA-DC12 LY4F-UA-DC24 LY4F-US-AC120 LY4F-US-AC240 LY4F-US-DC24 LY4F-VD-AC110 LYQ20DC12 M115C60 M115N010 M115N0150 6031007G 603-12D 61211T0B4 61212T400 61222Q400 61243B600 61243C500 61243Q400 61311BOA2 61311BOA6 61311BOA8 61311COA2 61311COA1 61311COA6 61311F0A2 61311QOA1 61311QOA4 61311T0B6 61311TOA6 61311TOA6 61311TOB3 61311TOB4 61311U0A6 61312Q600 61312T400 61312T600 61313U200 61313U400