Product data sheet Characteristics

SR3B261B

modular smart relay Zelio Logic - 24 I O - 24 V AC - clock - display

Product availability: Stock - Normally stocked in distribution facility



Main

Range of product	Zelio Logic
Product or component type	Modular smart relay

Complementary

Local display	With	
Number or control scheme lines	0500 with FBD programming 0240 with ladder programming	
Cycle time	690 ms	
Backup time	10 yearsat 77 °F (25 °C)	
Clock drift	6 s/monthat 77 °F (25 °C) 12 min/yearat 32131 °F (055 °C)	
Checks	Program memory on each power up	
[Us] rated supply voltage	24 V	
Supply voltage limits	20.428.8 V	
Supply frequency	50/60 Hz	
Supply current	280 mA (without extension) 415 mA (with extensions)	
Power consumption in VA	10 VA with extensions 7.5 VA without extension	
Isolation voltage	1780 V	
Protection type	Against inversion of terminals (control instructions not executed)	
Discrete input number	16	
Discrete input voltage	24 V AC	
Discrete input current	4.4 mA	
Discrete input frequency	4753 Hz 5763 Hz	
Voltage state 1 guaranteed	>= 14 Vfor discrete input	
Voltage state 0 guaranteed	<= 5 V for discrete input	
Current state 1 guaranteed	>= 2 mA for discrete input	
Current state 0 guaranteed	<= 0.5 mA for discrete input	
Input impedance	4.6 kOhm (discrete input)	
Number of outputs	10 relay output(s)	
Output voltage limits	24250 V AC 530 V DC (relay output)	
Contacts type and composition	NO relay output	
Output thermal current	5 A for 2 outputs (relay output) 8 A for 8 outputs (relay output)	

Electrical durability	500000 cycles AC-12at 230 V, 1.5 Afor relay output conforming to EN/IEC 60947-5-1	
	500000 cycles AC-15at 230 V, 0.9 Afor relay output conforming to EN/IEC 60947-5-1	
	500000 cycles DC-12at 24 V, 1.5 Afor relay output conforming to EN/IEC 60947-5-1	
	500000 cycles DC-13at 24 V, 0.6 Afor relay output conforming to EN/IEC 60947-5-1	
Switching capacity in mA	>= 10 mAat 12 V (relay output)	
Operating rate in Hz	0.1 Hz (at le)for relay output 10 Hz (no load)for relay output	
Mechanical durability	10000000 cycles (relay output)	
[Uimp] rated impulse withstand voltage	4 kV conforming to EN/IEC 60947-1 and EN/IEC 60664-1	
Clock	With	
Response time	10 ms (from state 0 to state 1) relay output 5 ms (from state 1 to state 0) relay output 50 ms with ladder programming (from state 0 to state 1) discrete input 50 ms with ladder programming (from state 1 to state 0) discrete input 50255 ms with FBD programming (from state 0 to state 1) discrete input 50255 ms with FBD programming (from state 1 to state 0) discrete input	
Connections - terminals	Screw terminals, clamping capacity: 1 x 0.21 x 2.5 mm² AWG 25AWG 14 semi-solid Screw terminals, clamping capacity: 1 x 0.21 x 2.5 mm² AWG 25AWG 14 solid Screw terminals, clamping capacity: 1 x 0.251 x 2.5 mm² AWG 24AWG 14 flexible with cable end Screw terminals, clamping capacity: 2 x 0.22 x 1.5 mm² AWG 24AWG 16 solid Screw terminals, clamping capacity: 2 x 0.252 x 0.75 mm² AWG 24AWG 18 flexible with cable end	
Tightening torque	4.42 lbf.in (0.5 N.m)	
Overvoltage category	III conforming to EN/IEC 60664-1	
Product weight	0.88 lb(US) (0.4 kg)	

Environment

Immunity to microbreaks	<= 10 ms repeated 20 times	
Product certifications	GOST C-Tick CSA GL UL	
Standards	EN/IEC 61000-4-11 EN/IEC 60068-2-27 Ea EN/IEC 61000-4-4 level 3 EN/IEC 61000-4-3 EN/IEC 61000-4-6 level 3 EN/IEC 61000-4-5 EN/IEC 61000-4-2 level 3 EN/IEC 61000-4-12 EN/IEC 60068-2-6 Fc	
IP degree of protection	IP20 (terminal block) conforming to IEC 60529 IP40 (front panel) conforming to IEC 60529	
Environmental characteristic	EMC directive conforming to EN/IEC 61000-6-2 EMC directive conforming to EN/IEC 61000-6-3 EMC directive conforming to EN/IEC 61000-6-4 EMC directive conforming to EN/IEC 61131-2 zone B Low voltage directive conforming to EN/IEC 61131-2	
Disturbance radiated/conducted	Class B conforming to EN 55022-11 group 1	
Pollution degree	2 conforming to EN/IEC 61131-2	
Ambient air temperature for operation	-4104 °F (-2040 °C) in non-ventilated enclosure conforming to IEC 60068-2-1 and IEC 60068-2-2 -4131 °F (-2055 °C) conforming to IEC 60068-2-1 and IEC 60068-2-2	
Ambient air temperature for storage	-40158 °F (-4070 °C)	
Operating altitude	6561.68 ft (2000 m)	
Altitude transport	<= 10000 ft (3048 m)	
Relative humidity	95 % without condensation or dripping water	

Ordering and shipping details

Category	22378 - SR2,3 ZELIO 2 RELAYS	
Discount Schedule	J	
GTIN	00785901571902	
Nbr. of units in pkg.	1	
Package weight(Lbs)	0.83999999999999	
Returnability	Υ	
Country of origin	FR	

Offer Sustainability

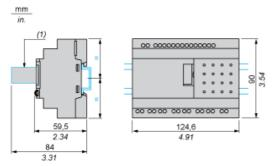
California proposition 65	ia proposition 65 WARNING: This product can expose you to chemicals including:	
Substance 1	Lead and lead compounds, which is known to the State of California to cause cancer and birth defects or other reproductive harm.	
For more information For more information go to www.p65warnings.ca.gov		

Contractual warranty

Manager and and	40	
Warranty period	18 months	
5 1		

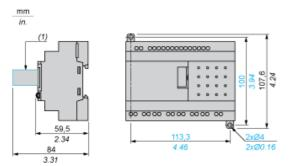
Compact and Modular Smart Relays

Mounting on 35 mm/1.38 in. DIN Rail



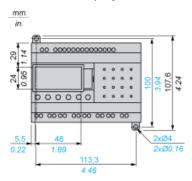
(1) With SR2USB01 or SR2BTC01

Screw Fixing (Retractable Lugs)



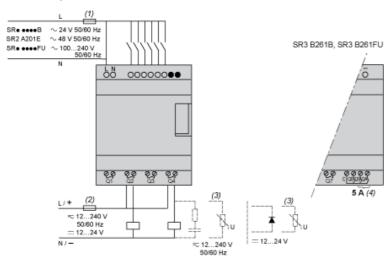
(1) With SR2USB01 or SR2BTC01

Position of Display



Connection of Smart Relays on AC Supply

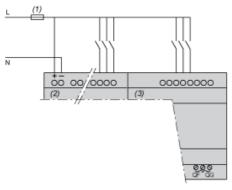
SR••••1B, SR••••1FU



- (1) 1 A quick-blow fuse or circuit-breaker.
- (2) Fuse or circuit-breaker.
- (3) Inductive load.
- (4) Q9 and QA: 5 A (max. current in terminal C: 10 A).

With Discrete I/O Extension Module

SR3B·••B + SR3XT•••B, SR3B•••FU + SR3XT•••FU



(1) 1 A quick-blow fuse or circuit-breaker.

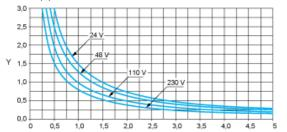
NOTE: QF and QG: 5 A for SR3XT141..

Compact and Modular Smart Relays

Electrical Durability of Relay Outputs

(in millions of operating cycles, conforming to IEC/EN 60947-5-1)

AC-12 (1)

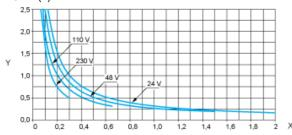


X: Current (A)

Y: Millions of operating cycles

(1) AC-12: switching resistive loads and opto-coupler isolated solid-state loads, cos ≥ 0.9.

AC-14 (1)

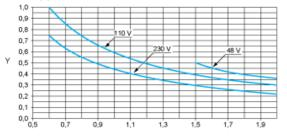


X: Current (A)

Y: Millions of operating cycles

(1) AC-14: switching small electromagnetic loads ≤ 72 VA, make: cos = 0.3, break: cos = 0.3.

AC-15 (1)



X: Current (A)

Y: Millions of operating cycles

(1) AC-15: switching electromagnetic loads ≥ 72 VA, make: cos = 0.7, break: cos = 0.4.

X-ON Electronics

Largest Supplier of Electrical and Electronic Components

Click to view similar products for Controllers category:

Click to view products by Schneider manufacturer:

Other Similar products are found below:

61FGPN8DAC120 CV500SLK21 70177-1011 F03-03 HAS C F03-31 81550401 FT1A-C12RA-W 88981106 H2CAC24A H2CRSAC110B R88A-CRGB003CR-E R88ARR080100S R88A-TK01K DCN1-1 DRT2ID08C DTB4896VRE DTB9696CVE DTB9696LVE E53-AZ01 E53E01 E53E8C E5C4Q40J999FAC120 E5CWLQ1TCAC100240 E5GNQ03PFLKACDC24 B300LKL21 NSCXDC1V3 NSH5-232CW-3M NT20SST122BV1 NV-CN001 OAS-160-N C40PEDRA K31S6 K33-L1B K3MA-F 100-240VAC K3TX-AD31A 89750101 L595020 SRM1-C02 SRS2-1 FT1A-C14SA-S G32X-V2K 26546803 26546805 PWRA440A CPM1AETL03CH CV500SLK11 3G2A5BI081 3G2A5IA122 3G2A5LK010E 3G2A5OA223