# XB5AD25

# black complete selector switch Ø22 2-position stay put 1NO+1NC

Product availability: Stock - Normally stocked in distribution facility



Main	
Range of product	Harmony XB5
Product or component type	Selector switch
Device short name	XB5
Bezel material	Dark grey plastic
Head type	Standard
Mounting diameter	0.87 in (22 mm)
Sale per indivisible quantity	1
Shape of signaling unit head	Round
Type of operator	Stay put
Operator profile	Black standard handle
Operator position information	2 positions 90°
Contacts type and composition	1 NO + 1 NC
Contact operation	Slow-break
Connections - terminals	Screw clamp terminals: <= 2 x 1.5 mm <sup>2</sup> with cable end conforming to EN/IEC 60947-1 Screw clamp terminals: >= 1 x 0.22 mm <sup>2</sup> without cable end conforming to EN/IEC 60947-1

### Complementary

Height	1.65 in (42 mm)		
Width	1.18 in (30 mm)		
Depth	2.76 in (70 mm)		
Terminals description ISO n°1	(13-14)NO		
Product weight	0.09 lb(US) (0.043 kg)		
Resistance to high pressure washer	1015.26 psi (7000000 Pa) at 131 °F (55 °C),distance: 0.1 m		
Contacts usage	Standard contacts		
Positive opening	With positive opening conforming to EN/IEC 60947-5-1 appendix K		
Torque value	0.14 N.m NO changing electrical state		
Mechanical durability	1000000 cycles		
Tightening torque	7.0810.62 lbf.in (0.81.2 N.m) conforming to EN 60947-1		
Shape of screw head	Cross head compatible with Philips no 1 screwdriver Cross head compatible with pozidriv No 1 screwdriver Slotted head compatible with flat Ø 4 mm screwdriver Slotted head compatible with flat Ø 5.5 mm screwdriver		
Contacts material	Silver alloy (Ag/Ni)		
Short-circuit protection	10 A cartridge fuse type gG conforming to EN/IEC 60947-5-1		
[Ith] conventional free air thermal current	10 A conforming to EN/IEC 60947-5-1		
[Ui] rated insulation voltage	600 V (degree of pollution: 3) conforming to EN 60947-1		
[Uimp] rated impulse withstand voltage	6 kV conforming to EN 60947-1		
[le] rated operational current	1.2 A 600 V AC-15 A600 EN/IEC 60947-5-1 0.27 A 250 V DC-13 Q600 EN/IEC 60947-5-1 0.1 A 600 V DC-13 Q600 EN/IEC 60947-5-1 3 A 240 V AC-15 A600 EN/IEC 60947-5-1 0.55 A 125 V DC-13 Q600 EN/IEC 60947-5-1 6 A 120 V AC-15 A600 EN/IEC 60947-5-1		

·	60947-5-4 $\Lambda < 10 \exp(-8)$ at 17 V, 5 mA in clean environment conforming to EN/IEC		
Electrical reliability	Λ < 10exp(-6) at 5 V, 1 mA in clean environment conforming to EN/IEC		
	1000000 cycles, DC-13, 0.5 A at 24 V, operating rate: <= 3600 cyc/h, load factor: 0.5 conforming to EN/IEC 60947-5-1 appendix C		
	tor: 0.5 conforming to EN/IEC 60947-5-1 appendix C		
	1000000 cycles, DC-13, 0.2 A at 110 V, operating rate: <= 3600 cyc/h, load fac-		
	0.5 conforming to EN/IEC 60947-5-1 appendix C		
	1000000 cycles, AC-15, 4 A at 24 V, operating rate: <= 3600 cyc/h, load factor:		
	0.5 conforming to EN/IEC 60947-5-1 appendix C		
	1000000 cycles, AC-15, 3 A at 120 V, operating rate: <= 3600 cyc/h, load factor:		
Electrical durability	1000000 cycles, AC-15, 2 A at 230 V, operating rate: <= 3600 cyc/h, load factor: 0.5 conforming to EN/IEC 60947-5-1 appendix C		

### Environment

Protective treatment	TH			
Ambient air temperature for storage	-40158 °F (-4070 °C)			
Ambient air temperature for operation	-40158 °F (-4070 °C)			
Electrical shock protection class	Class II conforming to IEC 60536			
IP degree of protection	IP69 IP67 conforming to IEC 60529 IP69K			
NEMA degree of protection	NEMA 13 NEMA 4X			
IK degree of protection	IK06 conforming to IEC 50102			
Standards	UL 508 EN/IEC 60947-5-4 JIS C 4520 CSA C22.2 No 14 EN/IEC 60947-5-1 EN/IEC 60947-1			
Product certifications	LROS (Lloyds register of shipping) BV RINA GL UL CSA DNV			
Vibration resistance	5 gn (f = 2500 Hz) conforming to IEC 60068-2-6			
Shock resistance  30 gn (duration = 18 ms) half sine wave acceleration conforming to 60068-2-27  50 gn (duration = 11 ms) half sine wave acceleration conforming to 60068-2-27				

### Ordering and shipping details

0 11 0	
Category	22467 - PUSHBUTTONS,22MM(PLASTIC) NEW
Discount Schedule	CS2
GTIN	00785901716150
Nbr. of units in pkg.	1
Package weight(Lbs)	0.11
Returnability	Υ
Country of origin	FR

### Offer Sustainability

California proposition 65	WARNING: This product can expose you to chemicals including:
Substance 1	Nickel compounds, which is known to the State of California to cause cancer, and
Substance 2	Di-isodecyl phthalate (DIDP), which is known to the State of California to cause birth defects or other reproductive harm.
More information	For more information go to www.p65warnings.ca.gov

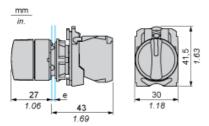
### Contractual warranty

Warranty period	18 months

# Product data sheet Dimensions Drawings

# XB5AD25

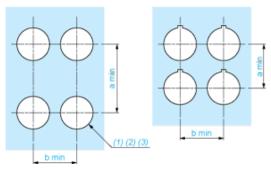
### **Dimensions**



e: clamping thickness: 1 to 6 mm / 0.04 to 0.24 in.

#### Panel Cut-out for Pushbuttons, Switches and Pilot Lights (Finished Holes, Ready for Installation)

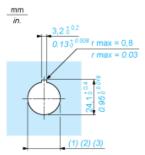
### Connection by Screw Clamp Terminals or Plug-in Connectors or on Printed Circuit Board



- Diameter on finished panel or support
- For selector switches and Emergency stop buttons, use of an anti-rotation plate type ZB5AZ902 is recommended. Ø22.5 mm recommended (Ø22.3  $_0$   $^{+0.4}$ ) / Ø0.89 in. recommended (Ø0.88 in.  $_0$   $^{+0.016}$ )

Connections	a in mm	a in in.	b in mm	b in in.
By screw clamp terminals or plug-in connector	40	1.57	30	1.18
By Faston connectors	45	1.77	32	1.26
On printed circuit board	30	1.18	30	1.18

#### **Detail of Lug Recess**



- (1) Diameter on finished panel or support
- For selector switches and Emergency stop buttons, use of an anti-rotation plate type ZB5AZ902 is recommended.
- Ø22.5 mm recommended (Ø22.3  $_0$  <sup>+0.4</sup>) / Ø0.89 in. recommended (Ø0.88 in.  $_0$  <sup>+0.016</sup>)

# **X-ON Electronics**

Largest Supplier of Electrical and Electronic Components

Click to view similar products for Rotary Switches category:

Click to view products by Schneider manufacturer:

Other Similar products are found below:

57HS22-02-2-06N 57M22-02B16N 57M22-09A16N M3786/4-0881 M3786/4-3267 M3786/4-5568 M3786/4-6029 71ESF30-05204N MC06L1NCGF 84986-26 9003K2C003GA PLR3251 PLR3262 PS3 A0142M2SP A019605 A029303 R2AA4455NNNN R2BB4455NNNN DR75-AMSF-10R-B 14-520.0360 1703.3201 HW1MS-0202-101 24002-03S A029101 ACSNO-129-YB-C1014 ACSNO-134-RR-YB-C1005 ACSNO-353-SB-C3016 1825537-4 T505 T505E 24005-03N H10207RR01Q M3786/4-0002 M3786/4-0630 M3786/4-1028L M3786/4-1233L M3786/4-3044 M3786/4-3129 M3786/4-5008L M3786/4-5256 MC6CX1A502X009 42HS36-01-1-06N 42P36-03B10S 44MBS60-04-2-03N 44MG90-02-1-02N 50KMT90-01-2-02N 51A22-01-1-16S 51CDP30-01PAJN 51KSP30-01D04N