Product availability: Stock - Normally stocked in distribution facility



Main	
Range of product	Harmony XB5
Product or component type	Selector switch
Device short name	XB5
Bezel material	Dark grey plastic
Head type	Standard
Mounting diameter	0.87 in (22 mm)
Sale per indivisible quantity	1
Shape of signaling unit head	Round
Type of operator	Stay put
Operator profile	Key switch
Operator position information	3 positions +/- 45°
Type of keylock	Ronis 455
Contacts type and composition	2 NO
Contact operation	Slow-break
Connections - terminals	Screw clamp terminals: <= 2 x 1.5 mm <sup>2</sup> with cable end conforming to EN/IEC 60947-1 Screw clamp terminals: >= 1 x 0.22 mm <sup>2</sup> without cable end conforming to EN/IEC 60947-1

#### Complementary

Complementary				
Height	1.65 in (42 mm)			
Width	1.18 in (30 mm)			
Depth	3.78 in (96 mm)			
Terminals description ISO n°1	(13-14)NO			
Product weight	1.83 lb(US) (0.831 kg)			
Resistance to high pressure washer	1015.26 psi (7000000 Pa) at 131 °F (55 °C),distance: 0.1 m			
Key withdrawal position	Center			
Contacts usage	Standard contacts			
Positive opening	Without positive opening			
Torque value	0.14 N.m NO changing electrical state			
Mechanical durability	1000000 cycles			
Tightening torque	7.0810.62 lbf.in (0.81.2 N.m) conforming to EN 60947-1			
Shape of screw head	Cross head compatible with Philips no 1 screwdriver Cross head compatible with pozidriv No 1 screwdriver Slotted head compatible with flat Ø 4 mm screwdriver Slotted head compatible with flat Ø 5.5 mm screwdriver			
Contacts material	Silver alloy (Ag/Ni)			
Short-circuit protection	10 A cartridge fuse type gG conforming to EN/IEC 60947-5-1			
[lth] conventional free air thermal current	10 A conforming to EN/IEC 60947-5-1			
[Ui] rated insulation voltage	600 V (degree of pollution: 3) conforming to EN 60947-1			
[Uimp] rated impulse withstand voltage	6 kV conforming to EN 60947-1			
[le] rated operational current	1.2 A 600 V AC-15 A600 EN/IEC 60947-5-1 0.27 A 250 V DC-13 Q600 EN/IEC 60947-5-1 0.1 A 600 V DC-13 Q600 EN/IEC 60947-5-1 3 A 240 V AC-15 A600 EN/IEC 60947-5-1 0.55 A 125 V DC-13 Q600 EN/IEC 60947-5-1 6 A 120 V AC-15 A600 EN/IEC 60947-5-1			

Electrical durability	1000000 cycles, AC-15, 2 A at 230 V, operating rate: <= 3600 cyc/h, load factor:				
	0.5 conforming to EN/IEC 60947-5-1 appendix C				
	1000000 cycles, AC-15, 3 A at 120 V, operating rate: <= 3600 cyc/h, load factor:				
	0.5 conforming to EN/IEC 60947-5-1 appendix C				
	1000000 cycles, AC-15, 4 A at 24 V, operating rate: <= 3600 cyc/h, load factor:				
	0.5 conforming to EN/IEC 60947-5-1 appendix C				
	1000000 cycles, DC-13, 0.2 A at 110 V, operating rate: <= 3600 cyc/h, load fac-				
	tor: 0.5 conforming to EN/IEC 60947-5-1 appendix C				
	1000000 cycles, DC-13, 0.5 A at 24 V, operating rate: <= 3600 cyc/h, load factor:				
	0.5 conforming to EN/IEC 60947-5-1 appendix C				
Electrical reliability	$\Lambda$ < 10exp(-6) at 5 V, 1 mA in clean environment conforming to EN/IEC				
·	60947-5-4				
	$\Lambda$ < 10exp(-8) at 17 V, 5 mA in clean environment conforming to EN/IEC				
	60947-5-4				
Device presentation	Complete product				

#### Environment

Protective treatment	TH				
Ambient air temperature for storage	-40158 °F (-4070 °C)				
Ambient air temperature for operation	-40158 °F (-4070 °C)				
Electrical shock protection class	Class II conforming to IEC 60536				
IP degree of protection	IP69 IP67 IP66 conforming to IEC 60529 IP69K				
NEMA degree of protection	NEMA 13 NEMA 4X				
IK degree of protection	IK06 conforming to IEC 50102				
Standards	EN/IEC 60947-5-1 EN/IEC 60947-1 EN/IEC 60947-5-4 CSA C22.2 No 14 UL 508 JIS C 4520				
Product certifications	LROS (Lloyds register of shipping) CSA DNV RINA UL GL BV				
Vibration resistance	5 gn (f = 2500 Hz) conforming to IEC 60068-2-6				
Shock resistance	30 gn (duration = 18 ms) half sine wave acceleration conforming to IEC 60068-2-27 50 gn (duration = 11 ms) half sine wave acceleration conforming to IEC 60068-2-27				

### Ordering and shipping details

Category	22467 - PUSHBUTTONS,22MM(PLASTIC) NEW
Discount Schedule	CS2
GTIN	00785901383703
Nbr. of units in pkg.	1
Package weight(Lbs)	0.200000000000001
Returnability	Υ
Country of origin	FR

# Offer Sustainability

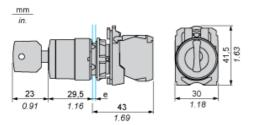
California proposition 65	WARNING: This product can expose you to chemicals including:
Substance 1	Nickel compounds, which is known to the State of California to cause cancer, and
Substance 2	Di-isodecyl phthalate (DIDP), which is known to the State of California to cause birth defects or other reproductive harm.
More information	For more information go to www.p65warnings.ca.gov

Warranty period 18 months

# Product data sheet Dimensions Drawings

# XB5AG33

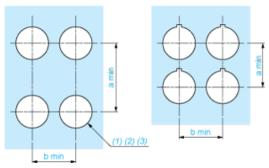
#### **Dimensions**



e: clamping thickness: 1 to 6 mm / 0.04 to 0.24 in.

#### Panel Cut-out for Pushbuttons, Switches and Pilot Lights (Finished Holes, Ready for Installation)

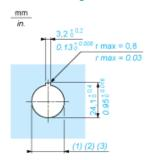
#### Connection by Screw Clamp Terminals or Plug-in Connectors or on Printed Circuit Board



- Diameter on finished panel or support
- (2) For selector switches and Emergency stop buttons, use of an anti-rotation plate type ZB5AZ902 is recommended.
   (3) Ø22.5 mm recommended (Ø22.3 0 +0.4) / Ø0.89 in. recommended (Ø0.88 in. 0 +0.016)

Connections	a in mm	a in in.	b in mm	b in in.
By screw clamp terminals or plug-in connector	40	1.57	30	1.18
By Faston connectors	45	1.77	32	1.26
On printed circuit board	30	1.18	30	1.18

#### **Detail of Lug Recess**



- Diameter on finished panel or support
- For selector switches and Emergency stop buttons, use of an anti-rotation plate type ZB5AZ902 is recommended.
- Ø22.5 mm recommended (Ø22.3  $_0$  <sup>+0.4</sup>) / Ø0.89 in. recommended (Ø0.88 in.  $_0$  <sup>+0.016</sup>)

# **X-ON Electronics**

Largest Supplier of Electrical and Electronic Components

Click to view similar products for Keylock Switches category:

Click to view products by Schneider manufacturer:

Other Similar products are found below:

89496-09 58J1007 58J8A45-01B05N 719-0201-000 719-0202-000 719-0702-000 719-5504-000 84800-04 GKNC33L GKNC3L

PVA2OAH5 HA1K-2C2VA-2 14-136.025K 14-235.022K AS6H-2K2A AS6M-2K1B AS6Q-2K2A AS6Q-3K2A 1571487-1 KEY-AS6

KH3C-20C 8928K493 2SWK131AL102 AS6M-2K1A AS6Q-2K1PB 51-401.036D 51-414.036D HW1K-31BF20 HW1K-3HF20 Y1112
2027CLFT 51-155.025D 51-195.025D 51-404.036D 51-405.036D 1-1437597-8 58J8A36-01B04N 58M1422 86945-05 719-0204-000 719
0205-000 719-0801-000 719-0804-000 719-0805-000 88422-18 58J8A90-01B02N 58J8A90-01C02N 58J9P36-01B09N 58J8A36-01C03N

GKRA3K1A2-F03-C GKBB14L6