XB5AS8444

red Ø40 Emergency stop, switching off Ø22 trigger latching turn release 2NC



Product availability: Stock - Normally stocked in distribution facility



Main			
Range of product	Harmony XB5		
Product or component type	Complete emergency switching off push-button		
Device short name	XB5		
Bezel material	Plastic		
Fixing collar material	Plastic		
Head type	Standard		
Mounting diameter	0.87 in (22 mm)		
Sale per indivisible quantity	1		
Shape of signaling unit head	Round		
Type of operator	Trigger action and mechanical latching		
Reset	Turn to release		
Operator profile	Red mushroom Ø 40 mm unmarked		
Contacts type and composition	2 NC		
Contact operation	Slow-break		
Connections - terminals	Screw clamp terminals: <= 2 x 1.5 mm ² with cable end conforming to EN 60947-1 Screw clamp terminals: >= 1 x 0.22 mm ² without cable end conforming to EN 60947-1		

Complementary

Complementary				
Height	1.69 in (43 mm)			
Width	1.57 in (40 mm)			
Depth	3.23 in (82 mm)			
Terminals description ISO n°1	(11-12)NC			
Product weight	0.16 lb(US) (0.072 kg)			
Resistance to high pressure washer	1015.26 psi (7000000 Pa) at 131 °F (55 °C),distance: 0.1 m			
Contacts usage	Standard contacts			
Positive opening	With positive opening conforming to EN/IEC 60947-5-1 appendix K			
Operating travel	0.06 in (1.5 mm) (NC changing electrical state) 0.17 in (4.3 mm) (total travel)			
Mechanical durability	300000 cycles			
Tightening torque	7.0810.62 lbf.in (0.81.2 N.m) conforming to EN 60947-1			
Shape of screw head	Cross head compatible with Philips no 1 screwdriver Cross head compatible with pozidriv No 1 screwdriver Slotted head compatible with flat Ø 4 mm screwdriver Slotted head compatible with flat Ø 5.5 mm screwdriver			
Contacts material	Silver alloy (Ag/Ni)			
Short-circuit protection	10 A cartridge fuse type gG conforming to EN/IEC 60947-5-1			
[Ith] conventional free air thermal current	10 A conforming to EN/IEC 60947-5-1			
[Ui] rated insulation voltage	600 V (degree of pollution: 3) conforming to EN 60947-1			
[Uimp] rated impulse withstand voltage	6 kV conforming to EN 60947-1			

[le] rated operational current	3 A at 240 V, AC-15, A600 conforming to EN/IEC 60947-5-1 6 A at 120 V, AC-15, A600 conforming to EN/IEC 60947-5-1 0.1 A at 600 V, DC-13, Q600 conforming to EN/IEC 60947-5-1 0.27 A at 250 V, DC-13, Q600 conforming to EN/IEC 60947-5-1 0.55 A at 125 V, DC-13, Q600 conforming to EN/IEC 60947-5-1 1.2 A at 600 V, AC-15, A600 conforming to EN/IEC 60947-5-1		
Electrical durability	1000000 cycles, AC-15, 2 A at 230 V, operating rate: <= 3600 cyc/h, load factor: 0.5 conforming to EN/IEC 60947-5-1 appendix C 1000000 cycles, AC-15, 3 A at 120 V, operating rate: <= 3600 cyc/h, load factor: 0.5 conforming to EN/IEC 60947-5-1 appendix C 1000000 cycles, AC-15, 4 A at 24 V, operating rate: <= 3600 cyc/h, load factor: 0.5 conforming to EN/IEC 60947-5-1 appendix C 1000000 cycles, DC-13, 0.2 A at 110 V, operating rate: <= 3600 cyc/h, load factor: 0.5 conforming to EN/IEC 60947-5-1 appendix C 1000000 cycles, DC-13, 0.5 A at 24 V, operating rate: <= 3600 cyc/h, load factor: 0.5 conforming to EN/IEC 60947-5-1 appendix C		
Electrical reliability	Λ < 10exp(-6) at 5 V, 1 mA in clean environment conforming to EN/IEC 60947-5-4 Λ < 10exp(-8) at 17 V, 5 mA in clean environment conforming to EN/IEC 60947-5-4		

Environment

Environment				
Protective treatment	TH			
Ambient air temperature for storage	-40158 °F (-4070 °C)			
Ambient air temperature for operation	-40158 °F (-4070 °C)			
Overvoltage category	Class II conforming to IEC 60536			
IP degree of protection	IP69 IP67 IP66 conforming to IEC 60529 IP69K			
NEMA degree of protection	NEMA 13 NEMA 4X			
IK degree of protection	IK03 conforming to IEC 50102			
Standards	EN/IEC 60204-1 EN/IEC 60947-1 EN/IEC 60947-5-1 EN/IEC 60947-5-4 EN/IEC 60947-5-5 EN/ISO 13850 IEC 60364-5-53 JIS C 4520 UL 508 CSA C22.2 No 14			
Product certifications	BV CSA DNV GL LROS (Lloyds register of shipping) RINA UL listed			
Vibration resistance	5 gn 2500 Hz IEC 60068-2-6			
Shock resistance	30 gn (duration = 18 ms) half sine wave acceleration conforming to IEC 60068-2-27 50 gn (duration = 11 ms) half sine wave acceleration conforming to IEC 60068-2-27			

Ordering and shipping details

Category	22467 - PUSHBUTTONS,22MM(PLASTIC) NEW	
Discount Schedule	CS2	
GTIN	00785901166702	
Nbr. of units in pkg.	1	
Package weight(Lbs)	0.149999999999999	
Returnability	Υ	
Country of origin	CZ	

Offer Sustainability

Sustainable offer status	Green Premium product			
RoHS (date code: YYWW)	Compliant - since 0627 - Schneider Electric declaration of conformity Schneider Electric declaration of conformity			
REACh	Reference not containing SVHC above the threshold			
Product environmental profile	Available			
Product end of life instructions	Need no specific recycling operations			
California proposition 65	WARNING: This product can expose you to chemicals including:			
Substance 1	Lead and lead compounds, which is known to the State of California to cause of cer and birth defects or other reproductive harm.			
Substance 2	Di-isodecyl phthalate (DIDP), which is known to the State of California to cause birth defects or other reproductive harm.			
More information	For more information go to www.p65warnings.ca.gov			

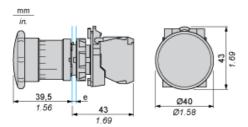
Contractual warranty

Warranty period	18 months
-----------------	-----------

Product data sheet Dimensions Drawings

XB5AS8444

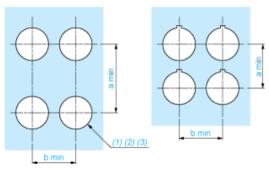
Dimensions



e: clamping thickness: 1 to 6 mm / 0.04 to 0.24 in.

Panel Cut-out for Pushbuttons, Switches and Pilot Lights (Finished Holes, Ready for Installation)

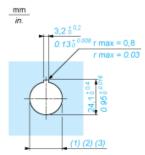
Connection by Screw Clamp Terminals or Plug-in Connectors or on Printed Circuit Board



- Diameter on finished panel or support
- (2) For selector switches and Emergency stop buttons, use of an anti-rotation plate type ZB5AZ902 is recommended.
 (3) Ø22.5 mm recommended (Ø22.3 0 +0.4) / Ø0.89 in. recommended (Ø0.88 in. 0 +0.016)

Connections	a in mm	a in in.	b in mm	b in in.
By screw clamp terminals or plug-in connector	40	1.57	30	1.18
By Faston connectors	45	1.77	32	1.26
On printed circuit board	30	1.18	30	1.18

Detail of Lug Recess



- Diameter on finished panel or support
- For selector switches and Emergency stop buttons, use of an anti-rotation plate type ZB5AZ902 is recommended.
- Ø22.5 mm recommended (Ø22.3 $_0$ ^{+0.4}) / Ø0.89 in. recommended (Ø0.88 in. $_0$ ^{+0.016})

X-ON Electronics

Largest Supplier of Electrical and Electronic Components

Click to view similar products for Emergency Stop Switches / E-Stop Switches category:

Click to view products by Schneider manufacturer:

Other Similar products are found below:

84-6830.0020 AVN302N-R 3050.1302Y 44-710 84-6841.2B20 ZA2BV05 951FY000-WO ER6022-022N 952+2000-00 ES3S51653001 601+0000-OP E100-A2A22S05A XCSA802 XCSB502 2TLA030051R0100 D2D 1009M D2D 1013H AZM 170SK-02ZRKA 24VAC/DC 84-6820.0020A 84-6820.0040 XY2CH13250H29 XCSDMR590L01M12 XCSTA892 XCSMP80L5 FB1W-HW1B-M220B FB1W-HW1B-X401R 84-5221.2B20 AZM KEY (M5) AZ 17/170-B15 AZM 161SK-12/12RKA-110/230 AZM 415-11/11ZPK 24VAC/DC AZM 415-11/11ZPKA 24VAC/DC AZM 161-B1S AZ 15/16-B1-2245 AZ 17/170-B11 AZ 17-11ZI B5 BNS 40S-12Z 10,0M AZ 16-02ZVRK-ST AZ/AZM 415-B2 AZ/AZM 415-B3 MZM 100-B1.1 A-K8P-M12-S-G-5M-BK-2-X-A-4-69 A-K8P-M12-S-G-10M-BK-2-X-A-4-69 A-K5P-M12-S-G-10M-BK-2-X-A-4-69 A-K4P-M12-S-G-2M-BK-2-X-A-4-69 AZ/AZM201-B30-RTAG1P1-SZ SK-BETÄTIGER M3 SK-BET.M4 KPL. M.KAP. BETÄTIGER A1 KPL. SKT-U1Z M3