Product availability: Stock - Normally stocked in distribution facility



Main	
Range of product	Harmony XB5
Product or component type	Complete pilot light
Device short name	XB5
Bezel material	Dark grey plastic
Fixing collar material	Plastic
Head type	Standard
Mounting diameter	0.87 in (22 mm)
Sale per indivisible quantity	1
Shape of signaling unit head	Round
Cap/operator or lens colour	Orange
Operator additional information	With plain lens
Light source	Protected LED
Bulb base	Integral LED
Light source colour	Orange
[Us] rated supply voltage	110120 V AC, 50/60 Hz
Device presentation	Complete product

Complementary

Complementary			
Height	1.65 in (42 mm)		
Width	1.18 in (30 mm)		
Depth	2.13 in (54 mm)		
Terminals description ISO n°1	(X1-X2)PL		
Product weight	0.08 lb(US) (0.038 kg)		
Resistance to high pressure washer	1015.26 psi (7000000 Pa) at 131 °F (55 °C),distance: 0.1 m		
Connections - terminals	Screw clamp terminals 1 x 0.222 x 2.5 mm² without cable end EN/IEC 60947-1 Screw clamp terminals <= 2 x 1.5 mm² with cable end EN/IEC 60947-1		
[Ui] rated insulation voltage	250 V (degree of pollution: 3) conforming to EN 60947-1		
[Uimp] rated impulse withstand voltage	4 kV conforming to EN 60947-1		
Signalling type	Steady		
Supply voltage limits	100132 V AC		
Current consumption	14 mA		
Service life	100000 h at rated voltage and 25 °C		
Surge withstand	1 kV conforming to IEC 61000-4-5		

Environment

Protective treatment	TH		
Ambient air temperature for storage	-40158 °F (-4070 °C)		
Ambient air temperature for operation	-40158 °F (-4070 °C)		
Overvoltage category	Class II conforming to IEC 60536		
IP degree of protection	IP69 conforming to IEC 60529 IP69K conforming to ISO 20653 IP66 conforming to IEC 60529 IP67 conforming to IEC 60529		

NEMA degree of protection	NEMA 13 NEMA 4X				
IK degree of protection	IK05 conforming to IEC 50102				
Standards	EN/IEC 60947-1				
	JIS C 4520 EN/IEC 60947-5-1				
	CSA C22.2 No 14				
	EN/IEC 60947-5-4				
	UL 508				
Product certifications	UL listed				
Troduct certifications	CSA				
Vibration resistance	5 gn (f = 12500 Hz) conforming to IEC 60068-2-6				
Shock resistance	50 gn (duration = 18 ms) half sine wave acceleration conforming to IEC				
	60068-2-27				
	30 gn (duration = 11 ms) half sine wave acceleration conforming to IEC				
	60068-2-27				
Resistance to fast transients	2 kV conforming to IEC 61000-4-4				
Resistance to electromagnetic fields	9.14 V/yd (10 V/m) conforming to IEC 61000-4-3				
Electromagnetic compatibility	Electrostatic discharge 8 kV in free air (in insulating parts) IEC 61000-4-2				
	Electrostatic discharge 6 kV on contact (on metal parts) IEC 61000-4-2				
	Electromagnetic emission class B IEC 55011				
Resistance to electrostatic discharge	6 kV on contact (on metal parts) conforming to IEC 61000-4-2				
	8 kV in free air (in insulating parts) conforming to IEC 61000-4-2				
	Class B conforming to IEC 55011				

22467 - PUSHBUTTONS,22MM(PLASTIC) NEW		
CS2		
00785901384069		
1		
8.000000000000002E-2		
Υ		
FR		
	CS2 00785901384069 1 8.0000000000000002E-2 Y	

Offer Sustainability

California proposition 65	WARNING: This product can expose you to chemicals including:
Substance 1	Lead and lead compounds, which is known to the State of California to cause cancer and birth defects or other reproductive harm.
More information	For more information go to www.p65warnings.ca.gov

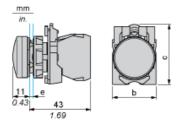
Contractual warranty

Warranty period	18 months

Product data sheet **Dimensions Drawings**

XB5AVG5

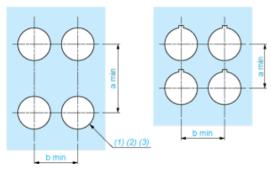
Dimensions



- clamping thickness: 1 to 6 mm / 0.04 to 0.24 in. 30 mm / 1.18 in. 41.5 mm / 1.63 in.
- b:

Panel Cut-out for Pushbuttons, Switches and Pilot Lights (Finished Holes, Ready for Installation)

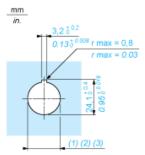
Connection by Screw Clamp Terminals or Plug-in Connectors or on Printed Circuit Board



- Diameter on finished panel or support
- For selector switches and Emergency stop buttons, use of an anti-rotation plate type ZB5AZ902 is recommended. Ø22.5 mm recommended (Ø22.3 $_0$ $^{+0.4}$) / Ø0.89 in. recommended (Ø0.88 in. $_0$ $^{+0.016}$)

Connections	a in mm	a in in.	b in mm	b in in.
By screw clamp terminals or plug-in connector	40	1.57	30	1.18
By Faston connectors	45	1.77	32	1.26
On printed circuit board	30	1.18	30	1.18

Detail of Lug Recess



- (1) Diameter on finished panel or support
- For selector switches and Emergency stop buttons, use of an anti-rotation plate type ZB5AZ902 is recommended.
- Ø22.5 mm recommended (Ø22.3 $_0$ ^{+0.4}) / Ø0.89 in. recommended (Ø0.88 in. $_0$ ^{+0.016})

X-ON Electronics

Largest Supplier of Electrical and Electronic Components

Click to view similar products for Industrial Panel Mount Indicators / Switch Indicators category:

Click to view products by Schneider manufacturer:

Other Similar products are found below:

LW1A-P1-GD LW1A-P1-W 01-931.3 01-152.025 73.362.4028.0 750-1520 9001OA120 A0142N5 A3DT-500Y AL6M-LK3-R AL6M-P7P-A AOLQW-2B0600 AP1M255-A APD106LN-G APD106LN-S APN1126-G APS122DN-W ASLWLD-G ASLWLD-R ATN2100 AYLW4L-A 18-237.035 18-945 HW1A-L1-GD HW1A-P2-GL HW1X-BM411-R HW2A-L1-GL HWAZ1N-OB PA2100/2 PA2200/1 PA2SHIELD PAMR25 LA3P-1C03V-Y 96-923.5 A0244J2 LSPD-120A LSPD-1Y LSPD-6A LSPD-6DA LSPD-6DW LSPD-6DY LSPD-6R LSPD-6W 18-946 AL6H-LK3-A AL6H-P4-JW AL6M-LK1-MG AP8M155-G APD106LN-W APN106L-O