Product data sheet Characteristics

XS630B1PBL2

inductive sensor XS6 M30 - L62mm - brass -Sn15mm - 12..48VDC - cable 2m



Product availability: Stock - Normally stocked in distribution facility

Main	
Range of product	OsiSense XS
Series name	General purpose
Sensor type	Inductive proximity sensor
Device application	Mobile equipment
Sensor name	XS6
Sensor design	Cylindrical M30
Size	62 mm
Body type	Fixed
Detector flush mounting acceptance	Flush mountable
Material	Metal
Type of output signal	Discrete
Wiring technique	3-wire
[Sn] nominal sensing distance	0.59 in (15 mm)
Discrete output function	1 NC
Output circuit type	DC
Discrete output type	PNP
Electrical connection	Cable
Cable length	6.56 ft (2 m)
[Us] rated supply volt- age	1248 V DC with reverse polarity protection
Switching capacity in mA	<= 200 mA DC with overload and short-circuit protec- tion
IP degree of protection	IP68 double insulation conforming to IEC 60529 IP69K conforming to DIN 40050

Complementary

completionally		
Thread type	M30 x 1.5	
Detection face	Frontal	
Front material	PPS	
Enclosure material	Nickel plated brass	
Operating zone	00.47 in (012 mm)	
Differential travel	115% of Sr	
Cable composition	3 x 0.34 mm ²	
Wire insulation material	PvR	
Status LED	1 LED (yellow) output state	
Supply voltage limits	1058 V DC	
Switching frequency	<= 500 Hz	
Voltage drop	<= 2 V, closed state	
Current consumption	<= 10 mA (no-load)	
Delay first up	<= 10 ms	
Delay response	<= 0.6 ms	
Delay recovery	<= 1.4 ms	
Marking	CE	
Threaded length	2.05 in (52 mm)	



Length	2.44 in (62 mm)
Product weight	0.46 lb(US) (0.21 kg)

Environment

Product certifications	CSA
	UL
	E2
Ambient air temperature for operation	-13158 °F (-2570 °C)
Ambient air temperature for storage	-40185 °F (-4085 °C)
Vibration resistance	25 gn, amplitude: +/- 2 mm (f = 1055 Hz) conforming to IEC 60068-2-6
Shock resistance	50 gn (duration = 11 ms) conforming to IEC 60068-2-27

Ordering and shipping details

Category	22486 - SENSORS, PROXIMITY
Discount Schedule	DS2
GTIN	00785901521204
Nbr. of units in pkg.	1
Package weight(Lbs)	0.470000000000003
Returnability	Y
Country of origin	ID

Offer Sustainability

Sustainable offer status	Green Premium product
RoHS (date code: YYWW)	Compliant - since 0811 - Schneider Electric declaration of conformity
REACh	Reference not containing SVHC above the threshold
Product environmental profile	Available
Product end of life instructions	Available
California proposition 65	WARNING: This product can expose you to chemicals including:
Substance 1	Diisononyl phthalate (DINP), which is known to the State of California to cause cancer, and
Substance 2	Di-isodecyl phthalate (DIDP), which is known to the State of California to cause birth defects or other reproductive harm.
More information	For more information go to www.p65warnings.ca.gov

Contractual warranty

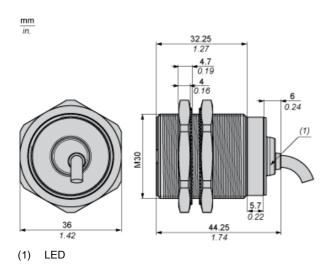
Warranty period

18 months

Product data sheet Dimensions Drawings

XS630B1PBL2

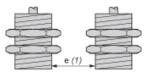
Dimensions



XS630B1PBL2

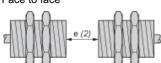
Minimum Mounting Distances

Side by side



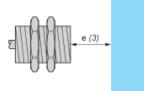
e (1) 30 mm/1.18 in. ≥

Face to face



e (2) 180 mm/7.09 in. ≥

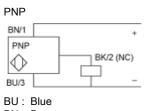
Facing a metal object



e (3) 45 mm/1.77 in. ≥ Product data sheet Connections and Schema

XS630B1PBL2

Wiring Schemes



BN : Brown

BK : Black

X-ON Electronics

Largest Supplier of Electrical and Electronic Components

Click to view similar products for Proximity Sensors category:

Click to view products by Schneider manufacturer:

Other Similar products are found below :

01.001.5653.1 70.340.1028.0 70.360.2428.0 70.364.4828.0 70.810.1053.0 72.360.1628.0 73.363.6428.0 8027AL20NL2CPXX FYCC8E1-2 9221350022 922AA2W-A9P-L PLS2 GL-12F-C2.5X10(LOT3) 972AB2XM-A3N-L 972AB3XM-A3P-L PS3251 980659-1 QT-12 E2E2-X5M41-M4 E2E-X14MD1-G E2E-X2D1-G E2EX2ME2N E2EX3D1SM1N E2E-X4MD1-G E2E-X5E1-5M-N E2E-X5Y2-N E2E-X7D1-M1J-T-0.3M-N E2FMX1R5D12M E2K-F10MC1 5M EH-302 EI3010TBOP EI5515NPAP MS605AU EP175-32000 IFRM04N35B1/L IFRM04P1513/S35L IFRM06P1703/S35L IFRM08P1501/S35L IFRM12N17G3/L IFRM12P17G3/L IFRM12P3502/L IFRM12P37G1/S14L ILFK12E9189/I02 ILFK12E9193/I02 IMM2582C OISN-013 25.161.3253.0 25.332.0653.1 25.352.0653.0 25.352.0753.0