XS8C4A4NCP20

inductive sensor XS8 40x40x117 - PBT - Sn40 mm - 12..48VDC - terminals



Product availability: Non-Stock - Not normally stocked in distribution facility



Main OsiSense XS Range of product Series name General purpose Sensor type Inductive proximity sensor Device application Mobile equipment XS8 Sensor name Sensor design Form 40 x 40 x 117 Size 117 mm Body type Fixed Detector flush mounting Non flush mountable acceptance Material Plastic Enclosure material PBT Type of output signal Discrete Wiring technique 4-wire [Sn] nominal sensing 1.57 in (40 mm) distance 1 NO + 1 NC Discrete output function DC Output circuit type Discrete output type NPN Electrical connection Screw-clamp terminals, clamping capacity: 4 x 1.5 [Us] rated supply volt-12...48 V DC with reverse polarity protection age Switching capacity in <= 200 mA with overload and short-circuit protection mΑ

IP65 conforming to IEC 60529 IP67 conforming to IEC 60529 IP69K conforming to DIN 40050

_		
Comi	oleme	entary

Detection face	5 positions turret head
Front material	РВТ
Operating zone	01.26 in (032 mm)
Differential travel	315% of Sr
Repeat accuracy	<= 3% of Sr
Cable entry number	1 tapped entry M20 x 1.5 cable gland
Status LED	1 LED green supply on 1 LED yellow output state
Supply voltage limits	1058 V DC
Switching frequency	<= 200 Hz
Voltage drop	<= 2 V at closed state
Current consumption	015 mA at no-load
Delay first up	<= 7.5 ms
Delay response	<= 1.4 ms
Delay recovery	<= 2.5 ms
Marking	CE
Height	1.57 in (40 mm)
Length	1.57 in (40 mm)

IP degree of protection

Product weight	0.54 lb(US) (0.244 kg)
Environment	

Product certifications	CSA	
	UL	
	E2	
	CCC	
Ambient air temperature for operation	-13158 °F (-2570 °C)	
Ambient air temperature for storage	-40185 °F (-4085 °C)	
Vibration resistance	25 gn amplitude = +/- 2 mm (f = 1055 Hz) conforming to IEC 60068-2-6	
Shock resistance	50 gn 11 ms conforming to EN 60068-2-27	

Ordering and shipping details

0 11 0	
Category	22486 - SENSORS, PROXIMITY
Discount Schedule	DS2
GTIN	003389119058346
Nbr. of units in pkg.	1
Package weight(Lbs)	0.5700000000000006
Returnability	N
Country of origin	FR

Offer Sustainability

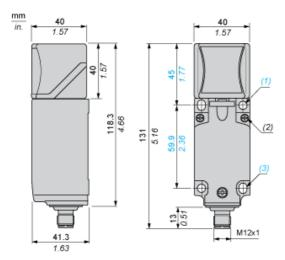
Onor Odotamability	
Sustainable offer status	Green Premium product
RoHS (date code: YYWW)	Compliant - since 1213 - Schneider Electric declaration of conformity Schneider Electric declaration of conformity
REACh	Reference not containing SVHC above the threshold
Product environmental profile	Available
Product end of life instructions	Need no specific recycling operations
California proposition 65	WARNING: This product can expose you to chemicals including:
Substance 1	Diisononyl phthalate (DINP), which is known to the State of California to cause cancer, and
Substance 2	Di-isodecyl phthalate (DIDP), which is known to the State of California to cause birth defects or other reproductive harm.
More information	For more information go to www.p65warnings.ca.gov

Contractual warranty

Warranty period	18 months

XS8C4A4NCP20

Dimensions

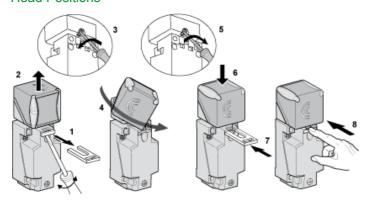


- (1) 2 holes Ø 5,45 mm / Ø 0.21 in. (Tightening torque: < 1,5 Nm / < 13.3 lb-in.)
 (2) 3 screws M3,5. (Tightening torque: < 1,2 Nm / < 10.6 lb-in.)
 (3) 2 elongated holes 5,4 x 7,4 mm / 0.21 x 0.29 in. (Tightening torque: < 1,5 Nm / < 13.3 lb-in.)

XS8C4A4NCP20

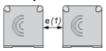
Mounting

Head Positions



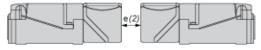
Setting-up Precautions

Side by Side



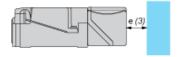
e (1) 160

Face to Face



e (2) 320 ≥

Facing a Metal Object



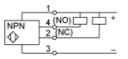
e (3) 120 ≥

Product data sheet Connections and Schema

XS8C4A4NCP20

Wiring Schemes

4-Wire DC



X-ON Electronics

Largest Supplier of Electrical and Electronic Components

Click to view similar products for Proximity Sensors category:

Click to view products by Schneider manufacturer:

Other Similar products are found below:

01.001.5653.1 70.340.1028.0 70.360.2428.0 70.364.4828.0 70.810.1053.0 72.360.1628.0 73.363.6428.0 8027AL20NL2CPXX FYCC8E1-2 9221350022 922AA2W-A9P-L PLS2 GL-12F-C2.5X10(LOT3) 972AB2XM-A3N-L 972AB3XM-A3P-L PS3251 980659-1 QT-12 E2E2-X5M41-M4 E2E-X14MD1-G E2E-X2D1-G E2EX2ME2N E2EX3D1SM1N E2E-X4MD1-G E2E-X5E1-5M-N E2E-X5Y2-N E2E-X7D1-M1J-T-0.3M-N E2FMX1R5D12M E2K-F10MC1 5M EH-302 EI3010TBOP EI5515NPAP MS605AU EP175-32000 IFRM04N35B1/L IFRM04P1513/S35L IFRM06P1703/S35L IFRM08P1501/S35L IFRM12N17G3/L IFRM12P17G3/L IFRM12P3502/L IFRM12P37G1/S14L ILFK12E9189/I02 ILFK12E9193/I02 IMM2582C OISN-013 25.161.3253.0 25.332.0653.1 25.352.0653.0 25.352.0753.0