# Product data sheet Characteristics

# ZB4BD2

. . .

Harmony, 22mm Push Button, selector switch operating head, 2 position, maintained, black, unmarked

Product availability: Stock - Normally stocked in distribution facility



Main	
Range of product	Harmony XB4
Product or component type	Head for selector switch
Device short name	ZB4
Bezel material	Chromium plated metal
Mounting diameter	0.87 in (22 mm)
Head type	Standard
Sale per indivisible quantity	1
Shape of signaling unit head	Round
Type of operator	Stay put
Operator profile	Black standard handle
Operator position infor- mation	2 positions 90°

#### Complementary

Complementary					
CAD overall width	1.14 in (29 mm)				
CAD overall height	1.14 in (29 mm)				
CAD overall depth	1.73 in (44 mm)				
Product weight	0.09 lb(US) (0.04 kg)				
Resistance to high pressure washer	1015.26 psi (7000000 Pa) at 131 °F (55 °C),distance: 0.1 m				
Mechanical durability	1000000 cycles				
Electrical composition code	C15 1 contacts using single blocks in front mounting C11 3 contacts using single blocks in front mounting C7 4 contacts using single blocks in front mounting C8 4 contacts using single and double blocks in front mounting C4 6 contacts using single and double blocks in front mounting C5 for 5 contacts using single blocks in front mounting C6 for 5 contacts using single and double blocks in front mounting C6 for 5 contacts using single blocks in front mounting C3 6 contacts using single blocks in front mounting				

#### Environment

Linnoint	
Protective treatment	ТН
Ambient air temperature for storage	-40158 °F (-4070 °C)
Ambient air temperature for operation	-40158 °F (-4070 °C)
Overvoltage category	Class I conforming to IEC 60536
IP degree of protection	IP69 IP67 conforming to IEC 60529 IP69K
NEMA degree of protection	NEMA 13 NEMA 4X
IK degree of protection	IK06 conforming to IEC 50102
Standards	EN/IEC 60947-5-5 EN/IEC 60947-5-4 CSA C22.2 No 14 JIS C 4520 UL 508 EN/IEC 60947-1 EN/IEC 60947-5-1

LROS (Lloyds register of shipping)			
UL listed			
BV			
CSA			
GL			
DNV			
RINA			
5 gn (f = 2500 Hz) conforming to IEC 60068-2-6			
30 gn (duration = 18 ms) half sine wave acceleration conforming to IEC			
60068-2-27			
50 gn (duration = 11 ms) half sine wave acceleration conforming to IEC 60068-2-27			
_			

## Ordering and shipping details

Category	22468 - PUSHBUTTONS,22MM(METAL) NEW CS2		
Discount Schedule			
GTIN	00785901354529		
Nbr. of units in pkg.	1		
Package weight(Lbs)	0.11		
Returnability	Y		
Country of origin	FR		

## Offer Sustainability

California proposition 65	WARNING: This product can expose you to chemicals including:
Substance 1	Nickel compounds, which is known to the State of California to cause cancer, and
Substance 2	Di-isodecyl phthalate (DIDP), which is known to the State of California to cause birth defects or other reproductive harm.
More information	For more information go to www.p65warnings.ca.gov

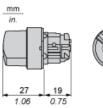
## Contractual warranty

Warranty period

18 months

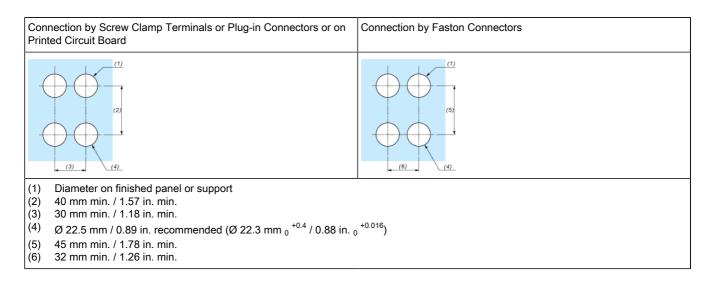
Product data sheet Dimensions Drawings

## Dimensions



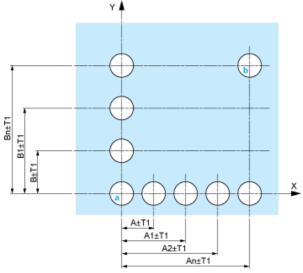


#### Panel Cut-out for Pushbuttons, Switches and Pilot Lights (Finished Holes, Ready for Installation)



#### Pushbuttons, Switches and Pilot Lights for Printed Circuit Board Connection

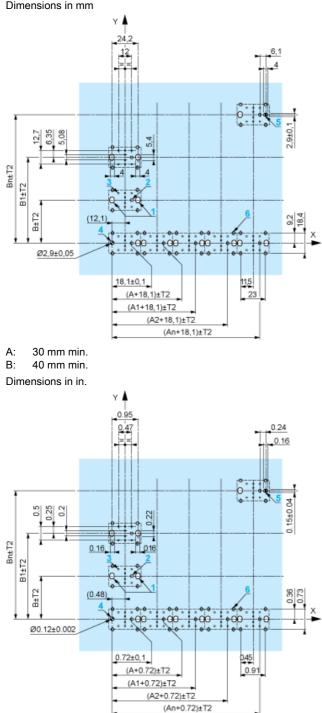
#### Panel Cut-outs (Viewed from Installer's Side)



- A: 30 mm min. / 1.18 in. min.
- B: 40 mm min. / 1.57 in. min.

#### Printed Circuit Board Cut-outs (Viewed from Electrical Block Side)

Dimensions in mm



1.18 in. min. A:

B: 1.57 in. min.

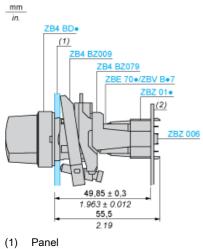
### General Tolerances of the Panel and Printed Circuit Board

The cumulative tolerance must not exceed 0.3 mm / 0.012 in: T1 + T2 = 0.3 mm max.

#### Installation Precautions

- Minimum thickness of circuit board: 1.6 mm / 0.06 in.
- Cut-out diameter: 22.4 mm ± 0.1 / 0.88 in. ± 0.004 •
- Orientation of body/fixing collar ZB4 BZ009: ± 2 30' (excluding cut-outs marked a and b).
- Tightening torque of screws ZBZ 006: 0.6 N.m (5.3 lbf.in) max. ٠
- Allow for one ZB4 BZ079 fixing collar/pillar and its fixing screws:
  - every 90 mm / 3.54 in. horizontally (X), and 120 mm / 4.72 in. vertically (Y). 0
  - with each selector switch head (ZB4 BD•, ZB4 BJ•, ZB4 BG•).

The fixing centers marked a and b are diagonally opposed and must align with those marked 4 and 5.



(2) Printed circuit board

### Mounting of Adapter (Socket) ZBZ 01•

- 1 2 elongated holes for ZBZ 006 screw access
- 2 1 hole Ø 2.4 mm  $\pm$  0.05 / 0.09 in.  $\pm$  0.002 for centring adapter ZBZ 01•
- 38 × Ø 1.2 mm / 0.05 in. holes
- 4 1 hole Ø 2.9 mm ± 0.05 / 0.11 in. ± 0.002, for aligning the printed circuit board (with cut-out marked a)
- 5 1 elongated hole for aligning the printed circuit board (with cut-out marked b)
- 6 4 holes Ø 2.4 mm / 0.09 in. for clipping in adapter ZBZ 01•

Dimensions An + 18.1 relate to the Ø 2.4 mm ± 0.05 / 0.09 in. ± 0.002 holes for centring adapter ZBZ 01•.


# Product data sheet Technical Description

ZB4BD2

## Electrical Composition Corresponding to Code C3



## Electrical Composition Corresponding to Code C4



## Electrical Composition Corresponding to Code C5




Electrical Composition Corresponding to Code C6



## Electrical Composition Corresponding to Code C7





## Electrical Composition Corresponding to Codes C9, C11, SF1 and SR1



## Electrical Composition Corresponding to Code C15

#### 1 N/O



1 N/C

1 N/O + N/C or 1 N/O + N/O or 1 N/C + N/C



## Legend

#### Single contact



#### Double contact



#### Light block



#### Possible location

## Position 315°



Push	Position	Тор			
Bottom	$\bigtriangleup$	$\bigtriangleup$	$\bigtriangleup$		
Location		Left	Centre	Right	
State		0	0	0	
Contacts	N/O		open	open	open
N/C		closed	closed	closed	

## Position 45°



Push	Position	Тор			
Bottom					
Location		Left	Centre	Right	
State		1	1	1	
Contacts	N/O	N/O		closed	closed
N/C		open	open	open	

# **X-ON Electronics**

Largest Supplier of Electrical and Electronic Components

Click to view similar products for Switch Actuators category:

Click to view products by Schneider manufacturer:

Other Similar products are found below :

 LW1B-A0L
 LW1B-M0
 680-4000-00
 704.012.618
 704.411.018I
 704.412.0
 704.633.1
 704.730.1
 704.733.0
 84-1221.7
 862.8102
 G6083

 9PA24
 A0107X
 A019307
 ADC-418G
 12MA7
 ASDHHY-B
 HW1F-3G
 HW1M-L2222
 HW4S-31L
 200-.704-00
 JS-10008
 JS-10083
 JS 

 10118
 JS-10133
 JS-10277
 JS-10389
 JS-552
 JS-555
 JS-68
 JS-91
 JS-94
 22-211.011
 9001KXSDC
 92-458.500
 SAPT654133

 2PA3
 SW53AA2
 302561
 LW2L-A0
 3E-10.4
 3E-12.0
 468-10243-001
 51-030.005
 JM-13
 JS-10120
 JS-138-B