ZB5AVB6

blue light block with body/fixing collar integral LED 24V

Product availability: Stock - Normally stocked in distribution facility



Main Range of product Harmony XB5 Product or component Complete body/light block assembly ZB5 Device short name Plastic Fixing collar material Sale per indivisible quantity Connections - terminals Screw clamp terminals: <= 2 x 1.5 mm² with cable end conforming to EN 60947-1 Screw clamp terminals: >= 1 x 0.22 mm² without cable end conforming to EN 60947-1 Protected LED Light source Bulb base Integral LED Light source colour Blue

| 0 | | | |
|-----|------|-------|-----|
| Com | pien | nenta | arv |

| CAD overall width | 1.18 in (30 mm) | |
|--|---|--|
| CAD overall height | 1.65 in (42 mm) | |
| CAD overall depth | 1.26 in (32 mm) | |
| Terminals description ISO n°1 | (X1-X2)PL | |
| Product weight | 0.05 lb(US) (0.022 kg) | |
| Tightening torque | 7.0810.62 lbf.in (0.81.2 N.m) conforming to EN 60947-1 | |
| Shape of screw head | Cross Philips no 1 Cross pozidriv No 1 Slotted flat Ø 4 mm Slotted flat Ø 5.5 mm | |
| [Ui] rated insulation voltage | 600 V (degree of pollution: 3) conforming to EN 60947-1 | |
| [Uimp] rated impulse withstand voltage | 6 kV conforming to EN 60947-1 | |
| Signalling type | Steady | |
| [Us] rated supply voltage | 24 V AC/DC, 50/60 Hz | |
| Supply voltage limits | 19.230 V DC 21.626.4 V AC | |
| Current consumption | 18 mA | |
| Service life | 100000 h at rated voltage and 25 °C | |
| Surge withstand | 1 kV conforming to IEC 61000-4-5 | |
| Customizable | No | |
| | | |

Environment

| Protective treatment | TH | |
|---------------------------------------|----------------------------------|--|
| Ambient air temperature for storage | -40158 °F (-4070 °C) | |
| Ambient air temperature for operation | -40158 °F (-4070 °C) | |
| Electrical shock protection class | Class II conforming to IEC 60536 | |
| Standards | JIS C 4520 | |
| | CSA C22.2 No 14 | |
| | EN/IEC 60947-5-4 | |
| | EN/IEC 60947-5-1 | |
| | EN/IEC 60947-1 | |
| | UL 508 | |

| Product certifications | GL | | |
|---------------------------------------|--|--|--|
| | BV | | |
| | LROS (Lloyds register of shipping) | | |
| | CSA | | |
| | DNV | | |
| | RINA | | |
| | UL listed | | |
| Vibration resistance | 5 gn (f = 2500 Hz) conforming to IEC 60068-2-6 | | |
| Shock resistance | 30 gn (duration = 18 ms) half sine wave acceleration conforming to IEC | | |
| | 60068-2-27 | | |
| | 50 gn (duration = 11 ms) half sine wave acceleration conforming to IEC | | |
| | 60068-2-27 | | |
| Resistance to fast transients | 2 kV conforming to IEC 61000-4-4 | | |
| Resistance to electromagnetic fields | 9.14 V/yd (10 V/m) conforming to IEC 61000-4-3 | | |
| Resistance to electrostatic discharge | 6 kV on contact (on metal parts) conforming to IEC 61000-2-6 | | |
| | 8 kV in free air (in insulating parts) conforming to IEC 61000-2-6 | | |
| Electromagnetic emission | Class B conforming to IEC 55011 | | |
| | | | |

Ordering and shipping details

| Category | 22469 - PUSHBUTTON,22MM ACCESSORIES-NEW | |
|-----------------------|---|--|
| Discount Schedule | CS2 | |
| GTIN | 00785901383406 | |
| Nbr. of units in pkg. | 1 | |
| Package weight(Lbs) | 5.000000000000003E-2 | |
| Returnability | Y | |
| Country of origin | FR | |

Offer Sustainability

| California proposition 65 | WARNING: This product can expose you to chemicals including: |
|---------------------------|--|
| Substance 1 | Lead and lead compounds, which is known to the State of California to cause cancer and birth defects or other reproductive harm. |
| More information | For more information go to www.p65warnings.ca.gov |

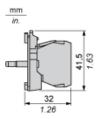
Contractual warranty

| Warranty period | 18 months |
|-----------------|-----------|
|-----------------|-----------|

Product data sheet Dimensions Drawings

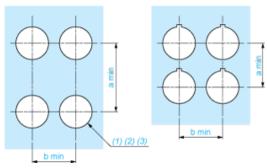
ZB5AVB6

Dimensions



Panel Cut-out for Pushbuttons, Switches and Pilot Lights (Finished Holes, Ready for Installation)

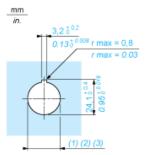
Connection by Screw Clamp Terminals or Plug-in Connectors or on Printed Circuit Board



- Diameter on finished panel or support
- For selector switches and Emergency stop buttons, use of an anti-rotation plate type ZB5AZ902 is recommended. Ø22.5 mm recommended (Ø22.3 $_0$ $^{+0.4}$) / Ø0.89 in. recommended (Ø0.88 in. $_0$ $^{+0.016}$)

| Connections | a in mm | a in in. | b in mm | b in in. |
|---|---------|----------|---------|----------|
| By screw clamp terminals or plug-in connector | 40 | 1.57 | 30 | 1.18 |
| By Faston connectors | 45 | 1.77 | 32 | 1.26 |
| On printed circuit board | 30 | 1.18 | 30 | 1.18 |

Detail of Lug Recess



- (1) Diameter on finished panel or support
- For selector switches and Emergency stop buttons, use of an anti-rotation plate type ZB5AZ902 is recommended.
- Ø22.5 mm recommended (Ø22.3 $_0$ ^{+0.4}) / Ø0.89 in. recommended (Ø0.88 in. $_0$ ^{+0.016})

X-ON Electronics

Largest Supplier of Electrical and Electronic Components

Click to view similar products for Switch Actuators category:

Click to view products by Schneider manufacturer:

Other Similar products are found below:

LW1B-A0L LW1B-M0 680-4000-00 704.012.618 704.411.018I 704.412.0 704.633.1 704.730.1 704.733.0 84-1221.7 862.8102 G6083

9PA24 A0107X A019307 ADC-418G 12MA7 ASDHHY-B HW1F-3G HW1M-L2222 HW4S-31L 200-.704-00 JS-10008 JS-10083 JS
10118 JS-10133 JS-10277 JS-10389 JS-150 JS-552 JS-555 JS-68 JS-6-B JS-91 JS-94 22-211.011 9001KXSDC 92-458.500 SAPT654133

2PA3 SW53AA2 302561 LW2L-A0 3E-10.4 3E-12.0 468-10243-001 51-030.005 JM-13 JS-10120 JS-138-B