ZB5AZ1025

single contact block with body/fixing collar 1NC spring clamp terminal

Product availability: Stock - Normally stocked in distribution facility



Main	
Range of product	Harmony XB5
Product or component type	Complete body/contact assembly
Device short name	ZB5
Fixing collar material	Plastic
Sale per indivisible quantity	1
Head type	Standard
Contacts type and composition	1 NC
Contact operation	Slow-break
Contact block type	Single
Connections - terminals	Spring clamp terminals

Complementary

CAD overall width	1.18 in (30 mm)			
CAD overall height	1.65 in (42 mm)			
CAD overall depth	1.26 in (32 mm)			
Terminals description ISO n°1	(11-12)NC			
Product weight	0.05 lb(US) (0.021 kg)			
Device composition	Body Fixing collar			
Contacts usage	Standard contacts			
Positive opening	With positive opening conforming to EN/IEC 60947-5-1 appendix K			
Operating travel	0.06 in (1.5 mm) (NC changing electrical state) 0.17 in (4.3 mm) (total travel)			
Operating force	2 N (NC changing electrical state)			
Mechanical durability	10000000 cycles			
Contacts material	Silver alloy (Ag/Ni)			

Environment

Protective treatment	TH		
Ambient air temperature for storage	-40158 °F (-4070 °C)		
Ambient air temperature for operation	-40158 °F (-4070 °C)		
IP degree of protection	IP20 conforming to IEC 60529		
Standards	EN/IEC 60947-5-1 JIS C 4520 EN/IEC 60947-1 UL 508 CSA C22.2 No 14 EN/IEC 60947-5-4		
Product certifications	UL BV LROS (Lloyds register of shipping) RINA GL DNV CSA		

Vibration resistance	5 gn (f = 2500 Hz) conforming to IEC 60068-2-6
Shock resistance	30 gn (duration = 18 ms) half sine wave acceleration conforming to IEC 60068-2-27 50 gn (duration = 11 ms) half sine wave acceleration conforming to IEC 60068-2-27

Ordering and shipping details

Category	22469 - PUSHBUTTON,22MM ACCESSORIES-NEW		
Discount Schedule	CS2		
GTIN	00785901878230		
Nbr. of units in pkg.	5		
Package weight(Lbs)	4.00000000000001E-2		
Returnability	Υ		
Country of origin	FR		

Offer Sustainability

California proposition 65	WARNING: This product can expose you to chemicals including:
Substance 1	Nickel compounds, which is known to the State of California to cause cancer, and
Substance 2	Di-isodecyl phthalate (DIDP), which is known to the State of California to cause birth defects or other reproductive harm.
More information	For more information go to www.p65warnings.ca.gov

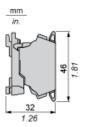
Contractual warranty

/arranty period	10 months
/arranty period	18 months

Product data sheet Dimensions Drawings

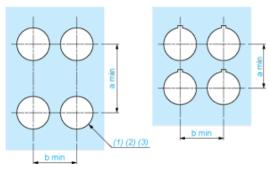
ZB5AZ1025

Dimensions



Panel Cut-out for Pushbuttons, Switches and Pilot Lights (Finished Holes, Ready for Installation)

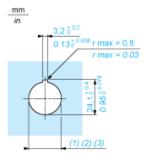
Connection by Screw Clamp Terminals or Plug-in Connectors or on Printed Circuit Board



- Diameter on finished panel or support
- For selector switches and Emergency stop buttons, use of an anti-rotation plate type ZB5AZ902 is recommended. Ø22.5 mm recommended (Ø22.3 $_0$ $^{+0.4}$) / Ø0.89 in. recommended (Ø0.88 in. $_0$ $^{+0.016}$)

Connections	a in mm	a in in.	b in mm	b in in.
By screw clamp terminals or plug-in connector	40	1.57	30	1.18
By Faston connectors	45	1.77	32	1.26
On printed circuit board	30	1.18	30	1.18

Detail of Lug Recess



- (1) Diameter on finished panel or support
- For selector switches and Emergency stop buttons, use of an anti-rotation plate type ZB5AZ902 is recommended.
- Ø22.5 mm recommended (Ø22.3 $_0$ ^{+0.4}) / Ø0.89 in. recommended (Ø0.88 in. $_0$ ^{+0.016})

X-ON Electronics

Largest Supplier of Electrical and Electronic Components

Click to view similar products for Switch Hardware category:

Click to view products by Schneider manufacturer:

Other Similar products are found below:

893102000 LZZ1A 0098.9234 61-9707.7 61-9771.0 M2PA-5011 635401 6PA104 6PA113 6PA147-E6 6PA148-E6 6PA32 6PA9 700106
700109 700201A56 700303A56 700701264 700C1GRY 700C2GRN 704-6001 704.960.4 704.960.9 704.965.1 704.965.2 704.965.6
704.966.0 7089-3 71M1048 757200264 778000A56 79215938 MHU35 MHU37 825.003.011 825.005.011 825.053.011 825.055.011
826.000.071 827.020.011 827.400.021 835.900.023 MML52C10C MML52E10C MML72EEK MML92HGH MML93K 84211M02CNNS
84211M02LGRS 84211M02LNNX3