ZB5RTA6

ZB5R transmitter complete, blue cap



Product availability: Non-Stock - Not normally stocked in distribution facility



Main	
Range of product	Harmony XB5
Product or component type	Wireless and batteryless transmitter
Device short name	XB5R
Bezel material	Plastic
Fixing collar material	Plastic
Mounting diameter	0.87 in (22 mm)
Transmission frequency	2405 MHz
Emission class	5M00G7W
Antenna type	Omnidirectional

Complementary

Shape of signaling unit head	Round	
Operator profile	Flush blue	
Max power consumption in W	1 mW	
Number of channels	1	
Modulation technique	O-QPSK	
Bandwidth	5 MHz	
Antenna gain	0 dBi	
Embedding depth	42 mm	
CAD overall height	1.63 in (41.5 mm)	
CAD overall width	1.18 in (30 mm)	
CAD overall depth	1.69 in (43 mm)	
Product weight	0.1 lb(US) (0.045 kg)	
Operating travel	0.17 in (4.3 mm) total travel	
Operating force	25 N C/O changing electrical state	
Mechanical robustness	Free fall resistance (test level: 1000 mm) conforming to EN/IEC 60068-2-32	
Standards	CSA C22.2 No 14 EN/IEC 60947-5-1 UL 508 EN/IEC 60947-1	
Radio agreement	RSS SRRC ICASA ANATEL ARIB T66 FCC	
Communication port protocol	Zigbee (green power) at 2.4 GHz conforming to IEEE 802.15.4	
Maximum sensing distance	328.08 ft (100 m) in free field 82.02 ft (25 m) transmitter in a plastic box type XAL D and receiver in a metal en- closure 300 m transmitter in box type XAL D, receiver in metal enclosure and use re- lay-antenna	
Acquisition time	2 ms	
Response time	< 2 ms	
Emission power	3 mW	
Fixing mode	Fixing nut beneath head recommended torque: 22.4 N.m	
Station name	XALD 15 cut-outs XALK 25 cut-outs	
Electrical composition code	PW1	

Environment

Z. T.		
Ambient air temperature for storage	-40158 °F (-4070 °C)	
Ambient air temperature for operation	-13131 °F (-2555 °C)	
Relative humidity	95 % at 158 °F (70 °C) without condensation	
IP degree of protection	IP65 on front face conforming to IEC 60529 IP30 on back face conforming to IEC 60529 IP65 on front face conforming to UL Type 12	
IK degree of protection	IK03 conforming to IEC 50102	
Mechanical durability	1000000 cycles	
Shock resistance	25 gn (duration = 6 ms) 6000 shocks conforming to IEC 60068-2-27 30 gn (duration = 18 ms) half sine wave acceleration conforming to IEC 60068-2-27 50 gn (duration = 11 ms) half sine wave acceleration conforming to IEC 60068-2-27	
Vibration resistance	+/- 10 mm (f = 211 Hz) conforming to IEC 60068-2-6 5 gn (f = 11500 Hz) conforming to IEC 60068-2-6	
Electromagnetic compatibility	Immunity for industrial environments Radiated emission Electrostatic discharge immunity test (test level: 8 kV - in free air (in insulating parts)) Electrostatic discharge immunity test (test level: 6 kV - on contact (on metal parts)) Susceptibility to electromagnetic fields (test level: 10 V/m - 802000 MHz) Susceptibility to electromagnetic fields (test level: 3 V/m - 802700 MHz, distance = 20 m)	
Product certifications	GOST UL CSA CCC BT 2006/95/EC C-Tick	
Directives	2004/108/EC - electromagnetic compatibility 1999/5/EC - R&TTE directive	

Ordering and shipping details

22470 - XB5R WIRELESS PUSH BUTTON
I
00785901706175
1
0.100000000000001
N
FR

Offer Sustainability

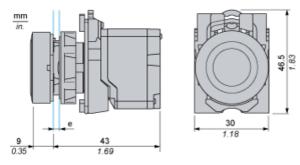
Sustainable offer status	Green Premium product	
RoHS (date code: YYWW)	Compliant - since 1040 - Schneider Electric declaration of conformity Schneider Electric declaration of conformity	
REACh	Reference not containing SVHC above the threshold	
Product environmental profile	Available	
Product end of life instructions	Available	
California proposition 65	WARNING: This product can expose you to chemicals including:	
Substance 1	Nickel compounds, which is known to the State of California to cause cancer, and	
Substance 2	Di-isodecyl phthalate (DIDP), which is known to the State of California to cause birth defects or other reproductive harm.	
More information	For more information go to www.p65warnings.ca.gov	

Contractual warranty

Warranty period 18 months

Wireless and Batteryless Pushbutton - Transmitter

With Plastic Pushbutton without Cap

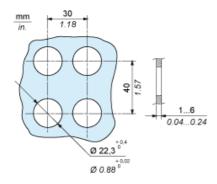


e: panel thickness 1 to 6 mm / 0.039 to 0.24 in.

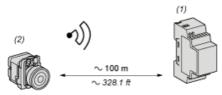
Product data sheet Mounting and Clearance

ZB5RTA6

Transmitter Mounting

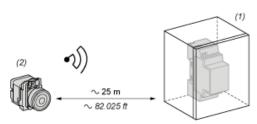


Transmitter Clearance in Free Field Unobstructed



Receiver (2): Transmitter

Transmitter Clearance in a Metal Enclosure



(1): Metal enclo(2): Transmitter Metal enclosure

The range is reduced if the transmitter is placed in a metal enclosure (reduction factor:approx 10%)

Glass window	1020 %
Plaster wall	3045 %
Brick wall	60 %
Concrete wall	7080 %
Metal structure	50100 %

X-ON Electronics

Largest Supplier of Electrical and Electronic Components

Click to view similar products for Pushbutton Switches category:

Click to view products by Schneider manufacturer:

Other Similar products are found below:

8940K2012 LW1L-M1C10V-A LW1L-M1C70-A LW2L-A1C20M-GD LW2L-M1C20M-A 60324L M22-D-R-GB0/K11 M7E-HRN2
67021K512 67081K512X 701PB580 7199K101 810K12910 810KSV30B MML21EA2ADK MML21KA3ABK MML23KA3AC05K-001
MML23KW3AA01W 8418K2 8442K2 8442K3 8450K1 860K11911T01A 861901 861K11911T01A07 861K13810T00A14 861K13911
8646AB6X718UL 8646ABUL 9001KXRK 907AYY100 PMHD155A1 9533CD4+U574+U4922 95-414.000 99-450.837 99-453.837
PV3H2B0NN-341 1203MRA A22NZBGANGA A22NZBNANGA A22NZMPATRA A2PMA1X03EC56 A3A-5123-02 A3A-7140 A3A-7310 A3A-7340 A3U-TMW-A2C-5M A595 12037A2ULCSA ABD122N-B