Voltage selector switch, 2 stages, series-parallel, PCB mounting



See below:

## **Approvals and Compliances**

#### Description

- Voltage Selector, 2 stage
- Series-parallel connections
- PCB terminals

#### References

Alternative: version for panel mounting SWA1 (Frontpl)

#### Weblinks

pdf data sheet, html datasheet, General Product Information, Approvals, Distributor-Stock-Check, Detailed request for product

Technical Data	
Ratings	IEC: 6.3 A / 250 VAC; 50 Hz
	UL: 6.3 A / 250 VAC; 60 Hz
	CSA: 6.3 A / 250 VAC; 60 Hz
Mounting	PCB
Terminal	Solder / THT
Number of Stages	2
Lifetime	300 operating cycles (without load)
Degree of Protection	front side IP40
Protection Class	Suitable for appliances with protection
	class II acc. to IEC 61140
Allowable Operation Tempe-	-40 °C to 85 °C
rature	
Climatic Category	25/85/21 acc. to IEC 60068-1
Material: Socket	Thermoplastic, black, UL 94V-0
Weight	3.9 g

235°C / 2 sec acc. to IEC 60068-2-20, Test Ta, method 1
260 °C / 5 sec acc. to IEC 60068-2-20, Test Tb, method 1A
> 10'000MΩ (500VDC; 1min)
$< 10\text{m}\Omega$ at 20 mV
> 2kVAC between L-N > 4kVAC between L/N-PE (1min; 50Hz)
> 3mm > 8mm between L/N-PE
acc. to IEC 60068-2-6, test Fc

#### **Approvals and Compliances**

Detailed information on product approvals, code requirements, usage instructions and detailed test conditions can be looked up in Details about Approvals

SCHURTER products are designed for use in industrial environments. They have approvals from independent testing bodies according to national and international standards. Products with specific characteristics and requirements such as required in the automotive sector according to IATF 16949, medical technology according to ISO 13485 or in the aerospace industry can be offered exclusively with customer-specific, individual agreements by SCHURTER.

The approval mark is used by the testing authorities to certify compliance with the safety requirements placed on electronic products. Approval Reference Type: SWA2

Approval Logo	Certificates	Certification Body	Description
10	VDE Approvals	VDE	Certificate Number:
c <b>Al</b> ls	UL Approvals	UL	UL File Number: E72661

### **Product standards**

Product standards that are referenced

0	rganization	Design	Standard	Description
(Ū	D	Designed according to	UL 508	Industrial control equipment
6	CSA Group	Designed according to	CSA C22.2 no. 14	Industrial Control Equipment

## **Application standards**

Application standards where the product can be used

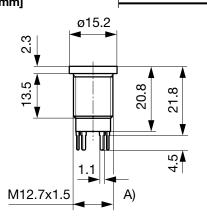
Organization	Design	Standard	Description
<u>IEC</u>	Designed for applications acc.	IEC/UL 62368-1	Audio/video, information and communication technology equipment - Part 1: Safety requirements
<u>IEC</u>	Designed for applications acc.	IEC 60335-1	Safety of electrical appliances for household and similar purposes. Meets the requirements for appliances in unattended use. This includes the enhanced requirements of glow wire tests acc. to IEC 60695-2-11 or -12 & -13.

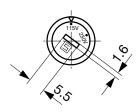
## Compliances

The product complies with following Guide Lines

	O .		
Identification	Details	Initiator	Description
C€	CE declaration of conformity	SCHURTER AG	The CE marking declares that the product complies with the applicable requirements laid down in the harmonisation of Community legislation on its affixing in accordance with EU Regulation 765/2008.
UK CA	UKCA declaration of conformity	SCHURTER AG	The UKCA marking declares that the product complies with the applicable requirements laid down in the British Amendment of Regulation (EC) 765/2008.
REACH	REACH	SCHURTER AG	On 1 June 2007, Regulation (EC) No 1907/2006 on the Registration, Evaluation, Authorization and Restriction of Chemicals 1 (abbreviated as "REACH") entered into force.

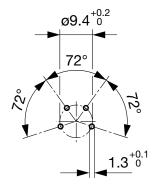
**Dimension [mm]** 26.3 mm



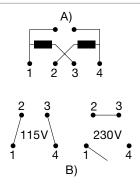


A) double start thread

## Drilling diagram



### **Diagrams**



- A) Power mains
- B) Internal contact arrangement for series-parallel connection

### **All Variants**

Letterings		Order Number	
Stage 1	Stufe 2		
110	220	0033.4601	
120	240	0033.4603	
115	230	0033.4604	
230	240	0033.4610	
		0033.4614	
120	230	0033.4615	
100	230	0033.4619	

Most Popular.

Availability for all products can be searched realtime:https://www.schurter.com/en/Stock-Check/ Stock-Check-SCHURTER

## **Packaging Unit**

100 Pcs

## **Accessories**

## Description



Nut for fuse holder Mounting accessories for fuse holder



Designation plates for fuse holders Marking plate for Fuseholders

# **X-ON Electronics**

Largest Supplier of Electrical and Electronic Components

Click to view similar products for Rotary Switches category:

Click to view products by Schurter manufacturer:

Other Similar products are found below:

57HS22-02-2-06N 57M22-02B16N 57M22-09A16N M3786/4-0881 M3786/4-3267 M3786/4-5568 M3786/4-6029 71ESF30-05204N MC06L1NCGF 84986-26 9003K2C003GA PLR3251 PLR3262 PS3 A0142M2SP A019605 A029303 R2AA4455NNNN R2BB4455NNNN DR75-AMSF-10R-B 14-520.0360 1703.3201 HW1MS-0202-101 24002-03S A029101 ACSNO-129-YB-C1014 ACSNO-134-RR-YB-C1005 ACSNO-353-SB-C3016 1825537-4 T505 T505E 24005-03N H10207RR01Q M3786/4-0002 M3786/4-0630 M3786/4-1028L M3786/4-1233L M3786/4-3044 M3786/4-3129 M3786/4-5008L M3786/4-5256 MC6CX1A502X009 42HS36-01-1-06N 42P36-03B10S 44MBS60-04-2-03N 44MG90-02-1-02N 50KMT90-01-2-02N 51A22-01-1-16S 51CDP30-01PAJN 51KSP30-01D04N