Surface Mount Fuse, 3.2 x 1.6 mm, Super-Quick-Acting FF, 63 VDC / 125 VAC, low impedance



Exemplary part photo depending on part no.

UL 248-14 · 125 VAC · 63 VDC · Super-Quick-Acting FF

See below:

Approvals and Compliances

Description

- Complements USF 1206 with lower current ratings
- Impermeable to potting compound

Unique Selling Proposition

- Lowest voltage drop
- Very fast, precise opening

Applications

- Smart meters
- Battery protection
- Sensors
- Mobile devices
- Semiconductor protection

Weblinks

pdf data sheet, html datasheet, General Product Information, Distributor-Stock-Check, Detailed request for product, Microsite

Technical Data		
Rated Voltage	125 VAC, 63 VDC	
Rated current	0.05 - 0.25 A	
Breaking Capacity	100 A	
Characteristic	Super-Quick-Acting FF	
Mounting	PCB,SMT	
Admissible Ambient Air Temp.	-55 °C to 90 °C	
Climatic Category	55/090/21 acc. to IEC 60068-1	
Material: Housing	Fiber-reinforced plastic, UL 94V-0	
Material: Terminals	Gold-Plated Copper Alloy	
Unit Weight	0.0133 g	
Storage Conditions	0°C to 60°C, max. 70% r.h.	
Product Marking	Letter (see variants)	

Soldering Methods	Reflow
	Soldering Profile
Solderability	245 °C / 3 sec acc. to IEC 60068-2-58,
	Test Td
Resistance to Soldering Heat	260 +0/-5 °C / 30 sec acc. to IPC/JE-
	DEC J-STD-020D, Level 1
Moisture Sensitivity Level	MSL 1, J-STD-020
Case Resistance	acc. to EIA/IS-722, Test 4.7
	>100 MΩ (between leeds and body)
Moisture Resistance Test	MIL-STD-202C, Method 103 B (Level 1)
	IPC/JEDEC-J-STD-20C
	(85°C@85%RH@240h)
Thermal Shock	IEC 60068-2-14, CECC 4200 (5 Cycles
	40°C - 125°C)
Resistance to Solvents	MIL-STD-202, Method 215
	(EIA-722, 4.11)
Terminal Strength	MIL-STD-202, Method 211A
	(Deflection of board 1 mm for 1 minute)

Approvals and Compliances

Detailed information on product approvals, code requirements, usage instructions and detailed test conditions can be looked up in Details about Approvals

SCHURTER products are designed for use in industrial environments. They have approvals from independent testing bodies according to national and international standards. Products with specific characteristics and requirements such as required in the automotive sector according to IATF 16949, medical technology according to ISO 13485 or in the aerospace industry can be offered exclusively with customer-specific, individual agreements by SCHURTER.

Approvals

The approval mark is used by the testing authorities to certify compliance with the safety requirements placed on electronic products. Approval Reference Type: USFF 1206

Approval Logo	Certificates	Certification Body	Description
	UL Approvals	UL	UL File Number: E41599

Product standards that are referenced

Organization	Design	Standard	Description

(ll

Designed according to UL

UL 248-14

Low voltage fuses - Part 14: Additional fuses



Designed according to 0

CSA22.2 No. 248.14 Low-Voltage Fuses - Part 14: Supplemental Fuses

Application standards

Application standards where the product can be used

Organization	Design	Standard	Description
Organization	Design	Stariuaru	Description

IEC

Designed for applications acc. IEC/UL 62368-1

1: Safety requirements

Compliances

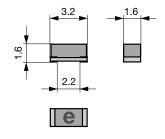
The product complies with following Guide Lines

Identification	Details	Initiator	Description
C€	CE declaration of conformity	SCHURTER AG	The CE marking declares that the product complies with the applicable requirements laid down in the harmonisation of Community legislation on its affixing in accordance with EU Regulation 765/2008.
UK CA	UKCA declaration of conformity	SCHURTER AG	The UKCA marking declares that the product complies with the applicable requirements laid down in the British Amendment of Regulation (EC) 765/2008.
RoHS	RoHS	SCHURTER AG	Directive RoHS 2011/65/EU, Amendment (EU) 2015/863
©	China RoHS	SCHURTER AG	The law SJ / T 11363-2006 (China RoHS) has been in force since 1 March 2007. It is similar to the EU directive RoHS.
Halogen Free 🕼	Halogen Free	SCHURTER AG	SCHURTER strives to offer our customers halogen free products.
REACH	REACH	SCHURTER AG	On 1 June 2007, Regulation (EC) No 1907/2006 on the Registration, Evaluation, Authorization and Restriction of Chemicals 1 (abbreviated as "REACH") entered into force.

Dimension [mm]

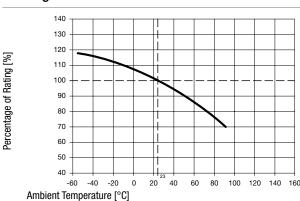
3.2 mm

Reflow soldering pads





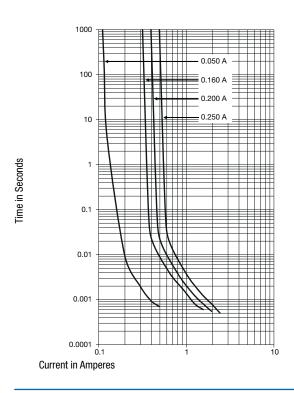
Derating Curves

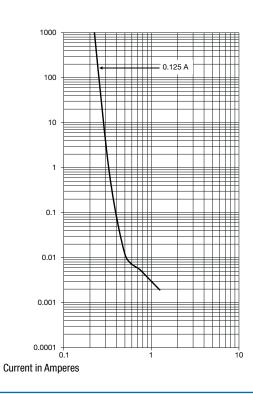


Pre-Arcing Time

Rated Current In	1.0 x In min.	2.5 x In max.	10.0 x In min.	10.0 x In max.
0.05 A	4 h	5 s	0.1 ms	1 ms
0.125 A	4 h	5 s	0.1 ms	3 ms
0.16 A - 0.25 A	4 h	5 s	0.1 ms	1 ms

Time-Current-Curves





All Variants

Rated Cur- rent [A]	Rated Voltage [VAC]	Rated Voltage [VDC]	Marking	Breaking Capacity	Voltage Drop 1.0 I _n typ. [mV]	Cold Resistance typ. [mΩ]	Melting I ² t 8.0 I _n typ. [A ² s] _c 71 0	Order Number
0.05	125	63	е	1)	430	8350	0.0002	3413.0002.11
0.05	125	63	е	1)	430	8350	0.0002	3413.0002.22
0.05	125	63	е	1)	430	8350	0.0002	3413.0002.24
0.05	125	63	е	1)	430	8350	0.0002 ●	3413.0002.26
0.125	125	63	0	1)	260	2000	0.003	3413.0006.11
0.125	125	63	0	1)	260	2000	0.003	3413.0006.22
0.125	125	63	0	1)	260	2000	0.003	3413.0006.24
0.125	125	63	0	1)	260	2000	0.003	3413.0006.26
0.16	125	63	S	1)	95	510	0.0015	3413.0008.11
0.16	125	63	S	1)	95	510	0.0015	3413.0008.22
0.16	125	63	S	1)	95	510	0.0015	3413.0008.24
0.16	125	63	S	1)	95	510	0.0015	3413.0008.26
0.2	125	63	u	1)	87	365	0.0029	3413.0009.11
0.2	125	63	u	1)	87	365	0.0029	3413.0009.22
0.2	125	63	u	1)	87	365	0.0029	3413.0009.24
0.2	125	63	u	1)	87	365	0.0029	3413.0009.26
0.25	125	63	W	1)	75	255	0.0032	3413.0010.11
0.25	125	63	W	1)	75	255	0.0032	3413.0010.22
0.25	125	63	W	1)	75	255	0.0032	3413.0010.24
0.25	125	63	W	1)	75	255	0.0032	3413.0010.26

Time in Seconds

Rated Cur- rent [A]	Rated Vol- tage [VAC]	Rated Vol-	Marking	Breaking Capacity	Voltage Drop	Cold Resi- stance typ.	Melting I ² t 8.0	Order Number
					[mV]	$[m\Omega]$	11 21 2 2 6 7 1 1 2 1	ı

Most Popular.

Availability for all products can be searched real-time:https://www.schurter.com/en/Stock-Check/Stock-Check-SCHURTER

1) 10 A @ 125 VAC, 100 A @ 32 VAC, 100 A @ 63 VDC

Packaging Unit .xx = .11 100 pcs. in tape in ESD-plastic bag acc. IEC 60286-3 Type 2a .xx = .22 1000 pcs. in tape [W: 8mm and P1: 4mm] on reel [A: 18cm] .xx = .24 5000 pcs. in tape [W: 8mm and P1: 4mm] on reel [A: 33cm] .xx = .26 10000 pcs. in tape [W: 8mm and P1: 4mm] on reel [A: 33cm]

product selected for their own applications.

X-ON Electronics

Largest Supplier of Electrical and Electronic Components

Click to view similar products for Surface Mount Fuses category:

Click to view products by Schurter manufacturer:

Other Similar products are found below:

FHC20402ADTP NFVC6125S0R50TRF SFT-125MA TF16SN2.00TTD TR/3216LR-500MA CCP2B20TTE FCC16501ABTP

FHC16322ADTP 0308.250UR 0308.375UR 0308.500UR 030801.5UR 03081.25UR F0603G0R03FNTR SKY87604-11 3404.0110.22 SEF

0.375A 125V (G) 1211015 S1206-F-3.0A 9321315278 S0603-F-4.0A SMT1315AP 0603TD-4A 1240FH-30A R451003.L R451.500L

R451001.L 3-103-119 3-103-123 3-103-127 0154002.DRL 0154008.DRL 0154.500DRL 189140.1,25 189140.0,8 189140.0,4 189140.0,63

189140.0,25 0468003.WR 0494001.NRHF 0494002.NRHF 0494003.NRHF 049402.5NRHF 049403.5NRHF 0494.250NRHF

0494.375NRHF 0494.500NRHF CF06V3T1R60 CF06V3T2R50 06H1300D