

μClamp2492SQ 24V ESD and EOS Protection for Automotive Applications

PROTECTION PRODUCTS

Description

μClamp®2492SQ is specifically designed to provide secondary surge and ESD protection on CAN Bus and other 24V ports in automotive applications.

 μ Clamp2492SQ integrates two bidirectional TVS diodes rated at 24V. ESD characteristics are highlighted by high ESD withstand voltage (+/-30kV contact / air discharge per IEC 61000-4-2) and low dynamic resistance. Each device is rated for a maximum EOS current of 5A (tp = 8/20 μ s). This device is qualified to AEC-Q100, Grade 1 (-40 to +125 °C) for automotive applications.

 μ Clamp2492SQ is in a 3-pin SOT-23 package. The leads are finished with lead-free matte tin.

Features

- · Transient Protection to
 - IEC 61000-4-2 (ESD) 30kV (Air), 30kV (Contact)
 - IEC 61000-4-4 (EFT) 4kV (5/50ns)
 - IEC 61000-4-5 (Lightning) 5A (8/20µs)
 - ISO-10605 (ESD) 30kV (Air), 22kV (Contact)
- Qualified to AEC-Q100, Grade 1
- Industry standard SOT-23 package
- Protects Two Data Lines
- · Working Voltage: 24V
- Capacitance: 18pF Maximum
- Dynamic Resistance: 0.55 Ohms (Typ)
- Solid-State Silicon-Avalanche Technology

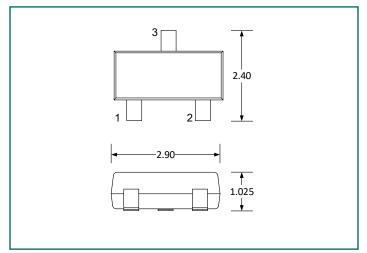
Mechanical Characteristics

- SOT-23 Package
- Pb-Free, Halogen Free, RoHS/WEEE Compliant
- Nominal Dimensions: 2.9 x 1.3 x 1.20 mm
- Lead Finish: Matte Tin
- Molding Compound Flammability Rating: UL 94V-0
- Marking: Marking Code + Date Code
- · Packaging: Tape and Reel

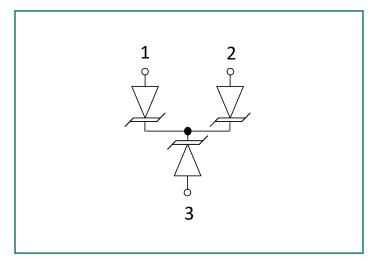
Applications

- Automotive Applications
- CAN Bus
- FlexRay Bus
- Industrial Equipment

Nominal Dimensions (mm)



Schematic



Absolute Maximum Ratings

Rating	Symbol	Value	Units
Peak Pulse Power (tp = 8/20μs)	P _{PK}	250	W
Peak Pulse Current (tp = 8/20μs)	I _{pp}	5	A
ESD per IEC 61000-4-2 (Contact) ⁽¹⁾ ESD per IEC 61000-4-2 (Air) ⁽¹⁾	V _{ESD}	±30 ±30	kV
ESD per ISO-10605 (Contact) ⁽²⁾ ESD per ISO-10605 (Air) ⁽²⁾	V _{ESD}	±22 ±30	kV
Operating Temperature	T _{OP}	-40 to +125	°C
Storage Temperature	T _{STG}	-55 to +150	°C

Electrical Characteristics (T=25°C unless otherwise specified)

Parameter	Symbol	Conditions		Min.	Тур.	Max.	Units
Reverse Stand-Off Voltage	V _{RWM}	-40°C to 125°C, between any two pins				24	V
Reverse Breakdown Voltage	V _{BR}	I _t = 10mA, Between any two pins	-40°C to 125°C	26.5	31.5	36	V
Reverse Leakage Current	I _R	V _{RWM} = 24V	T = 25°C			0.200	μΑ
			T = 125°C			0.350	μΑ
Clamping Voltage ⁽³⁾	V _c	$I_{pp} = 5A$, $tp = 8/20\mu s$, between any two pins			44	50	V
ESD Clamping Voltage ⁽⁴⁾	V _c	tp = 0.2/100ns (TLP) Between any two pins	I _{pp} = 4A		34		
			I _{pp} = 16A		44		
Dynamic Resistance ^{(4), (5)}	R _{DYN}	tp = 0.2/100ns (TLP), between any two pins			0.55		Ohms
Junction Capacitance	C _J	$V_R = 0V$, $f = 1MHz$, between any two pins			15	18	pF

Notes:

^{(1):} ESD Gun return path to Ground Reference Plane (GRP)

^{(2):} ESD Gun return path to Horizontal Coupling Plane (HCP); Test conditions: a) 150 pF/330 pF, 330 Ω b) 150 pF/330 pF, 2k Ω

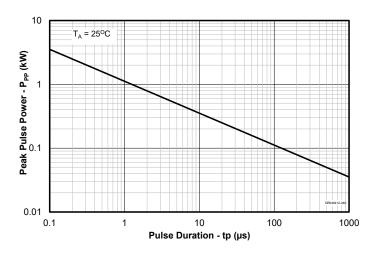
^{(3):} Measured using a constant current source.

^{(4):} Transmission Line Pulse Test (TLP) Settings: tp = 100ns, tr = 0.2ns, I_{TLP} and V_{TLP} averaging window: $t_1 = 70$ ns to $t_2 = 90$ ns.

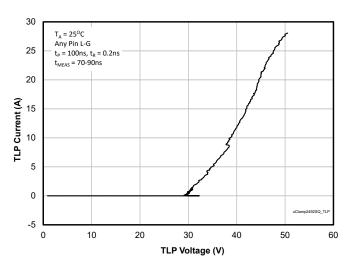
^{(5):} Dynamic resistance calculated from $I_{TLP} = 4A$ to $I_{TLP} = 16A$

Typical Characteristics

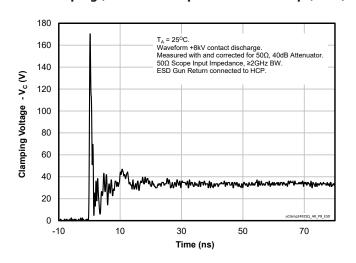
Non-Repetitive Peak Pulse Power vs. Pulse Time



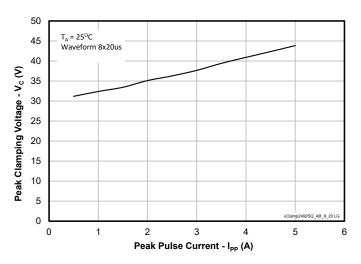
TLP IV Curve (Positive Pulse)



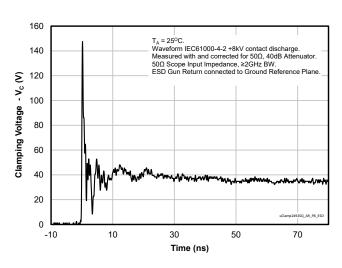
ESD Clamping (+8kV Contact per ISO-10605 150pF, 2kΩ)



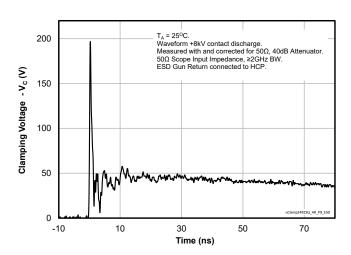
Clamping Voltage vs. Peak Pulse Current (tp =8/20µs)



ESD Clamping (+8kV Contact per IEC 61000-4-2)

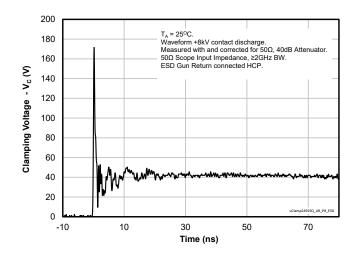


ESD Clamping (+8kV Contact per ISO-10605 150pF, 330Ω)

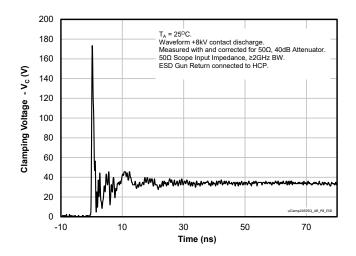


Typical Characteristics

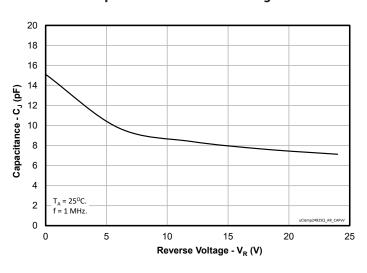
ESD Clamping (+8kV Contact per ISO-10605 330pF, 330Ω)



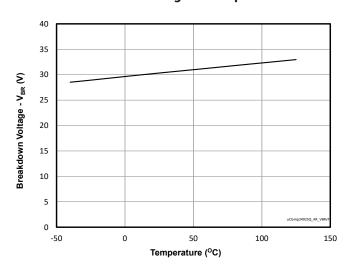
ESD Clamping (+8kV Contact per ISO-10605 330pF, 2kΩ)



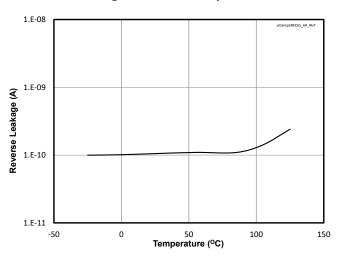
Capacitance vs. Reverse Voltage



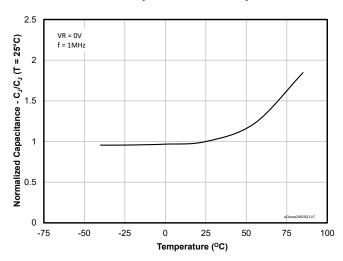
Breakdown Voltage vs. Temperature



Leakage Current vs Temperature



Normalized Capacitance vs. Temperature



Application Information

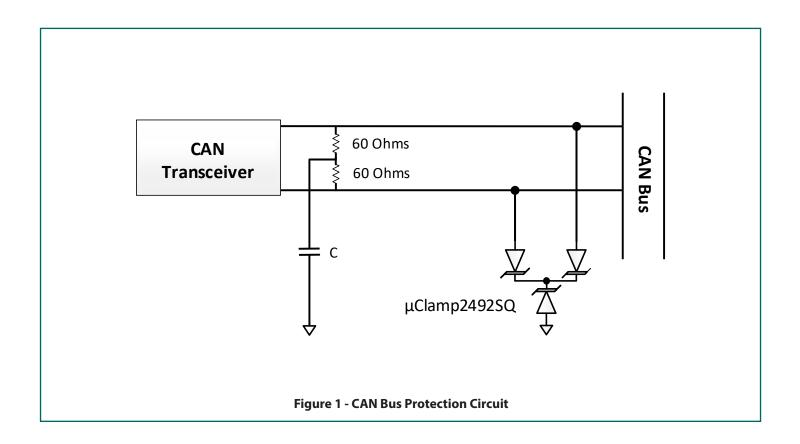
CAN Bus Protection

CAN bus connections are subject to harsh transient and noise conditions of an automobile environment. The CAN physical layer specification requires a certain level of noise and transient protection. However, due to the harsh environemnet in which they operate, it is prudent to add additional external protection in the form of low pass filters and TVS diodes. Low pass filtering and noise protection is achieved with some combination of RC networks and (optional) common mode chokes. Once added to the system, these components are also subject to transient ESD and EOS events.

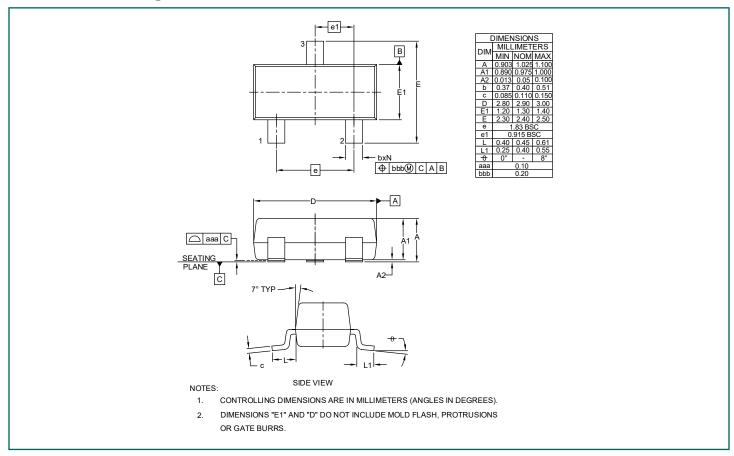
μClamp2492SQ is a 2-Line TVS diodes specifically designed for protection of CAN circuits. It has an operating (working) voltage of 24V with a minimum breakdown voltage of 26.5V. This means it will not

turn on in case of an indefinate short between the automotive battery and the signal lines. It provides ESD protection to \pm 25kV contact discharge (per IEC 61000-4-2) and EOS protection to 5A for an 8/20 μ s pulse. Typical junction capacitance is only 15pF.

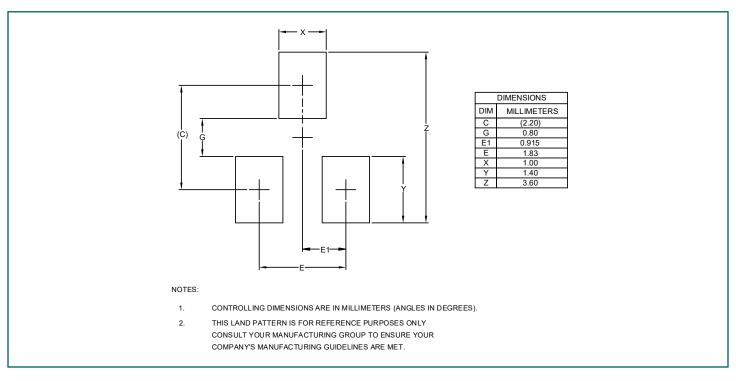
A typical implementation is shown in Figure 1. The TVS is located such that it protects the filter components as well as the CAN transceiver. μ Clamp2492SQ should be placed as close to the connector as possible.



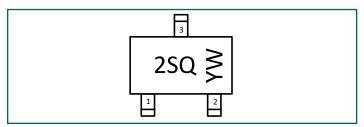
Outline Drawing - SOT-23



Land Pattern - SOT-23

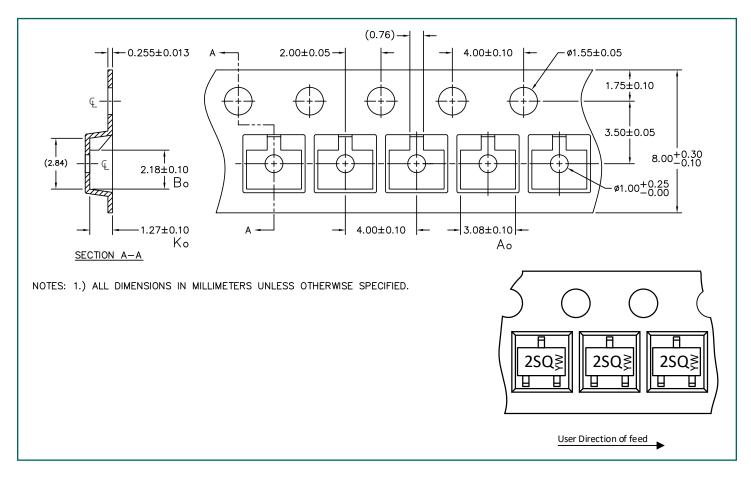


Marking Code



Notes: YW = Date Code

Tape and Reel Specification - Plastic Tape, 4mm Pitch



Ordering Information

Part Number	Qty per Reel	Reel Size	Carrier Tape	Pitch		
μClamp2492SQTCT	3000	7 Inch	Plastic	4mm		
MicroClamp and uClamp are registered trademarks of Semtech Corporation.						



Important Notice

Information relating to this product and the application or design described herein is believed to be reliable, however such information is provided as a guide only and Semtech assumes no liability for any errors in this document, or for the application or design described herein. Semtech reserves the right to make changes to the product or this document at any time without notice. Buyers should obtain the latest relevant information before placing orders and should verify that such information is current and complete. Semtech warrants performance of its products to the specifications applicable at the time of sale, and all sales are made in accordance with Semtech's standard terms and conditions of sale.

SEMTECH PRODUCTS ARE NOT DESIGNED, INTENDED, AUTHORIZED OR WARRANTED TO BE SUITABLE FOR USE IN LIFE-SUPPORT APPLICATIONS, DEVICES OR SYSTEMS, OR IN NUCLEAR APPLICATIONS IN WHICH THE FAILURE COULD BE REASONABLY EXPECTED TO RESULT IN PERSONAL INJURY, LOSS OF LIFE OR SEVERE PROPERTY OR ENVIRONMENTAL DAMAGE. INCLUSION OF SEMTECH PRODUCTS IN SUCH APPLICATIONS IS UNDERSTOOD TO BE UNDERTAKEN SOLELY AT THE CUSTOMER'S OWN RISK. Should a customer purchase or use Semtech products for any such unauthorized application, the customer shall indemnify and hold Semtech and its officers, employees, subsidiaries, affiliates, and distributors harmless against all claims, costs damages and attorney fees which could arise.

The Semtech name and logo are registered trademarks of the Semtech Corporation. All other trademarks and trade names mentioned may be marks and names of Semtech or their respective companies. Semtech reserves the right to make changes to, or discontinue any products described in this document without further notice. Semtech makes no warranty, representation or guarantee, express or implied, regarding the suitability of its products for any particular purpose. All rights reserved.

© Semtech 2017

Contact Information

Semtech Corporation 200 Flynn Road, Camarillo, CA 93012 Phone: (805) 498-2111, Fax: (805) 498-3804 www.semtech.com

X-ON Electronics

Largest Supplier of Electrical and Electronic Components

Click to view similar products for ESD Suppressors / TVS Diodes category:

Click to view products by Semtech manufacturer:

Other Similar products are found below:

60KS200C D12V0H1U2WS-7 D18V0L1B2LP-7B 82356050220 D5V0M5U6V-7 NTE4902 P4KE27CA P6KE11CA P6KE39CA-TP
P6KE8.2A SA110CA SA60CA SA64CA SMBJ12CATR SMBJ8.0A SMLJ30CA-TP ESD101-B1-02ELS E6327 ESD112-B1-02EL E6327
ESD119B1W01005E6327XTSA1 ESD5V0L1B02VH6327XTSA1 ESD7451N2T5G 19180-510 CPDT-5V0USP-HF 3.0SMCJ33CA-F
3.0SMCJ36A-F HSPC16701B02TP D3V3Q1B2DLP3-7 D55V0M1B2WS-7 DESD5V0U1BL-7B DRTR5V0U4SL-7 SCM1293A-04SO
ESD200-B1-CSP0201 E6327 ESD203-B1-02EL E6327 SM12-7 SMF8.0A-TP SMLJ45CA-TP CEN955 W/DATA 82350120560
82356240030 VESD12A1A-HD1-GS08 CPDUR5V0R-HF CPDUR24V-HF CPDQC5V0U-HF CPDQC5V0USP-HF CPDQC5V0-HF
D1213A-01LP4-7B D1213A-02WL-7 ESDLIN1524BJ-HQ 5KP100A 5KP15A