

AIRPAX[®] | 6700 Series TO-220, Subminiature Bimetal Disc Thermostat

FEATURES

- RoHS compliant per EU directive 2002 / 95 / EC
- TO-220 / Y-220 international electronic package standard
- Ideal for surface and air sensing on PC boards and heat sinks
- VDE approved with "P" bracket option

- · Gold-plated contacts
- Up to 20,000 life cycles @ max standard amperage
- Up to 100,000 life cycles @ max gold contact amperage

DESCRIPTION

The Airpax[™] 6700 series is a RoHS compliant, positive snap action, single pole / single throw, sub-miniature bimetallic thermostat which provides accurate and reliable sensing and switching in a single device.

The 6700 series thermostat dimensionally conforms to the international product package standard Y220 / TO220. Thus, the 6700 may be automatically placed and soldered onto PC boards with high speed automated equipment, eliminating the need for the expensive hand placement and termination required today for most power supply thermostats.

The 6700 provides fast, positive response with excellent repeatability. The thermostat has a switch capability of up to 0.5 amp for 48 VDC, and achieves low-level switching down to 0.001A to 0.020A at 5 VDC for 100,000 cycles. Temperature is pre-set at the factory and is non-adjustable in the field.

Thermal conductivity is mainly through the terminals and the mounting bracket making the unit ideal for both surface mount and ambient air sensing. The nickel-plated copper mounting bracket comes standard, or you can utilize the laminated plastic mounting bracket for increased dielectric strength and VDE approval.

Primarily developed for thermal management applications on power supplies, the Airpax[™] 6700 series is also ideally suited for use on crowded PC boards. Typical uses include turning on an indicator light, sounding an audible alarm, switch on a control circuit to send a message to a display screen or even switching a circuit to shut down a system. Applications include computers and computer peripherals, aircraft, automotive, medical devices and test equipment.

OPERATION SCHEMATICS

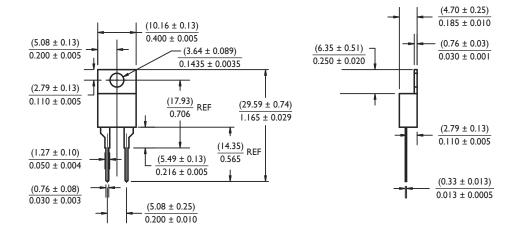
Schematic for Open on Rise Operation

Schematic for Close on Rise Operation

37

SPECIFICATIONS

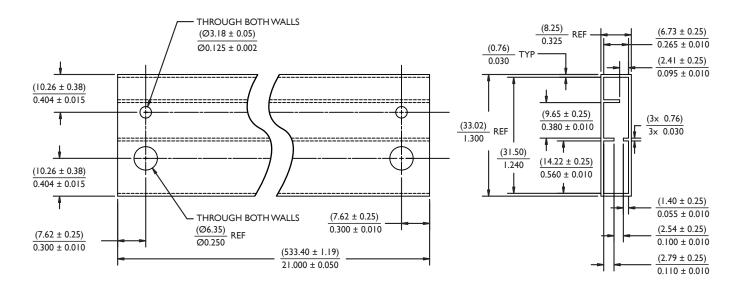
Contact Resistance	50 milliohms max (before and after rated life)				
Contact Ratings	Cycles 20,000 100,000	Voltage 48 VDC 5 VDC	Amps (resistiv 0.5 0.001 (gold)	e)	
Contact Operations	Either close on rise (make) or open on rise (break)				
Operating Temperature	40°C to 130°C (104°F to 266°F)				
Temperature Tolerance	Standard of ±5°C (±9°F) with nominal operating temperature settings in 5°C increments				
Short Term / Long Term Exposure Limit	Short = 260°C (500°F), 10 second duration Long = -55°C to 160°C (-67°F to 320°F)				
Dielectric Strength	Nickel-plated copper bracket has 1480 VAC 60Hz, 1 second duration terminals to case. Plastic bracket has 2000 VAC 60Hz, 1 second duration terminals to case.				
Insulation Resistance	100 Mohms at 500 VDC				
Contact Bounce	3 milliseconds max (make)				
Vibration	Per Mil-Std-202, method 204D, test condition D, 10 to 2,000 Hz				
Shock	Per Mil-Std-202, method 213, test condition C, 100 G's for 6 millisecond duration, ½ sine wave				
Seal	High temperature epoxy sealed for wave soldering and cleaning, moisture proof per Sensata specification S-722 (unit will not leak while submerged in 9" of water for a minimum of two minutes)				
Base Material	PPS (Polyphenylene Sulfide), 94 VO rated				
Terminal Material	65% Copper, 18% Nickel				
Contact Material	Gold-plated or overlay, silver crossbar				
Mounting Bracket Material	Nickel-plated copper (standard) or high pressure laminated plastic ("P" mounting bracket option)				
Chemical Resistance	Unit is resistance to water, salt, alcohol, ammonia, trichlorethane and most other organic solvents				
Solderability	Terminal material is selectively striped with lead-free solder for improved solderability.				
Soldering Heat Resistance	Per Mil-Std-202G, method 210F, test condition C & K, test condition K validated at 260°C for 25 seconds				
Weight	Approximately 0.5 grams				
Agency Approvals	сЯUus recognized E36687 VDE approval 0631/12.83 RoHS Compliant per EU Directive 2002/95/EC				



DIMENSIONAL SPECIFICATIONS, inches [mm]

STANDARD PACKAGING

All samples and production orders will be shipped in plastic, industry standard shipping tubes.



39

STANDARD TEMPERATURE CALIBRATION TABLE

Each thermostat part number consists of functional "building blocks" to enable the user to specify the desired characteristics. Select the proper code in each category, then transfer it to the box indicated. Unless a special requirement is indicated, the part number will be complete when the proper temperature is selected. If you have a special requirement, please call Sensata for a factory assigned number to complete the part number.

Example 1:

A 67F090 thermostat will close (make contact) on a rising temperature from 85°C to 95°C and will reset open (break contact) on a falling temperature within a window of no greater than 6°C lower than the actual close temperature and no less than 60°C ambient temperature.

Example 2:

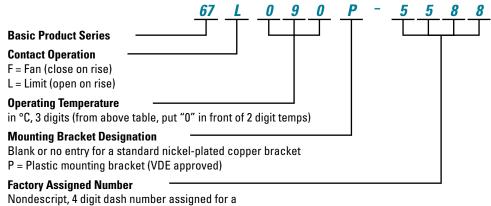
A 67L060P thermostat has a plastic mounting bracket with 2000 VAC dielectric strength and VDE approval.The thermostat will open (break contact) on a rising temperature from 55°C to 65°C and will reset close (make contact) on a falling temperature within a window of no greater than 4°C lower than the actual open temperature and no less than 40°C ambient temperature.

The mounting bracket designation and the 4 digit manufacturing dash number are used for ordering special features and may not appear as part of the marking on the thermostat.

Temperature set point calibration is checked at Sensata Technologies with precision test equipment and proven methods. Because customer checking methods may differ, a typical variance allowed for correlation is $\pm 1^{\circ}$ C.

OPERATE (±5°C)	MIN DIFFERENTIAL (°C)	MIN RESET (°C)
40	4	20
45	4	20
50	4	30
55	4	30
60	4	40
65	4	40
70	4	50
75	4	50
80	6	55
85	6	55
90	6	60
95	6	60
100	6	70
105	6	70
110	6	80
115	6	80
120	9	85
125	9	85
130	9	90

DECISION TABLES



customer's special requirements. The dash and factory assigned number is not required for ordering a standard product ©2013 Sensata Technologies, Inc. All rights reserved worldwide. The following data sheet is an excerpt from our Airpax[™] Power Protection Catalog, Literature # 2455005000, printed in the USA, May 9th, 2013.

Important Notice: Sensata Technologies reserves the right to make changes to, or to discontinue, any product or service identified in this publication without notice. Before placing orders, users should obtain the latest version of the relevant information to verify that the information being relied upon is current.

Sensata Technologies assumes no responsibility for customers' product designs or applications. Users must determine the suitability of the Sensata device described in this publication for their application, including the level of reliability required. Many factors beyond Sensata's control can affect the use and performance of a Sensata product in a particular application, including the conditions under which the product is used and the time and environmental conditions in which the product is expected to perform. As these factors are uniquely within the user's knowledge and control, it is essential that the user evaluate the Sensata product to determine whether it is fit for a particular purpose and suitable for the user's application.

Sensata Technologies products are sold subject to Sensata's Terms and Conditions of Sale which can be found at: www.sensata.com/terms.htm

Sensata Technologies

Sensata Technologies Inc. 529 Pleasant Street Attleboro, MA 02703, USA Phone: +1 508-236-3287

http://airpax.sensata.com/

X-ON Electronics

Largest Supplier of Electrical and Electronic Components

Click to view similar products for Thermostats category:

Click to view products by Sensata manufacturer:

Other Similar products are found below :

 66F060-0099
 66F060-0396
 66L085-0477
 67F080-0356
 67L060-0368
 67L080-0038
 77877-00
 A1014005
 ASP200-22
 1831436
 1F78

 151CB
 1NT08L-7399
 O54EAB240B-215Y
 C53GAB101A-081A
 22636-00
 2450
 00210626
 2450
 00880010
 2450CM
 80020691
 2450RC

 79080002
 2455R--01000844
 2455R
 80580176
 2455R--90820376
 2455R--90820597
 2455RA-94170955
 2455RC-00980620

 2455RCG81170352
 2455RM03090005
 2455RM
 80820736
 2455RM-90980499
 2455RP-91000430
 2455RP-91000433
 2455RP-91000436

 2455RP-91000442
 300004500021
 300004520005
 300004530001
 300005510137
 300005510148
 3000-46-29
 300100140436
 300100240216

 300100630004
 3001
 00830006
 A1006505
 A1011005
 2450
 06180001
 2450RC-90820307
 2455R--00030829
 2455R-

 01000140
 40
 40
 40
 40
 40
 450
 455
 455
 455
 455
 455
 455
 455
 455
 455
 455
 455
 455
 455