

# Data Sheet P255 Stainless Steel Pressure Transducer





#### **Main Features**

Pressure Ranges	0 to 15 up to 0 to 1000 PSI
Electrical Connection	Packard Electric Metri-Pack 150 Series
Pressure Connection	1/4-18 NPT (external), 3/8-24 UNF-2A (male)*1
Housing Material	316 Stainless Steel
Output Signal	0.5 - 4.5 VDC

<sup>1.</sup> for more options see how to order

#### **Attributes**

- Dry Media \*1
- Superior Long Term Stability
- Excellent Repeatability/Hysteresis
- Superior EMI/RFI Rejection
- Low Power Consumption
- Linear Output
- Temperature Compensated
- Over-Voltage, Reverse Polarity & Short Circuit Protection
- Ten Million Cycle Life Expectancy
- Outstanding Shock & Vibration Performance
- 1. For wet conductive media please contact us

## **Typical Applications**

- Steam Sterilizers
- Gasoline & Diesel Engines
- Natural Gas & CNG Engines
- Agricultural Chemical Equipment
- Level Measurement
- Test Equipment
- Injection Molding
- Coolant Pressure
- Industrial Compressors

# **Description**

The model P255 is based on Kavlico's fieldproven ceramic capacitive technology with the latest state-of-the-art ASIC. Featuring a 316SS housing, the P255 is designed for general use wherever a rugged and reliable pressure transducer is required. The P255 package has a built-in Metri-Pack 150, electrical connector and supports popular process connection threads. The P255 is offered with a variety of seal materials and is suitable for many diverse applications. Specifically intended for OEM applications, the P255 delivers a cost effective solution without compromising performance or reliability.



# **Technical Specifications**

#### **Pressure Ranges**

From 0 to	PSIA, PSIG, PSIS (gage)	15	20	30	50	75	100	150	200	300	500	750	1000
Proof pressure	PSI (gage)	75	100	150	250	375	300	450	600	900	1500	1500	2000
Burst pressure	PSI (gage)	100	1000	1000	1000	1000	2000	2000	2000	2000	2000	2000	2000

#### **Physical**

Operating Life Cycle	min. 10 million full pressure cycles over the full range
Vibration Resistance	10 G's peak to peak sinusoidal (10 to 2000 Hz)
Shock Resistance	75 G's ½ sinewave
Drop Test	1 meter drop on concrete as per SAE J1455 / DIN EN 60068-2-3-1
Weight	≤ 100 grams (without mating connector)
Ingress Protection	IP67 - depending on electrical connector
Operating Temperature	-40°C to 125°C (depending on seal material) *2
Storage Temperature	-40°C to + 125°C (depending on seal material) *2
Media	All class II fluids and gases compatible with stainless steel 3/6 and the internal seal ring material

<sup>2.</sup> for more details see How to Order

#### Performance

Total error band *3	$+/-2\%$ of span (-20 $\leq$ T $\leq$ 100° C) $+/-3\%$ of span (T $<$ -20° C,T $<$ 100° C)
Stability coefficient	+/-0.5 % of full span over 1 year
Temp. Coefficients - Zero	0.2 % of span / 10 K within temperature range 0°C to + 80°C.2 %
Temp. Coefficients - Span	0.2 % of span / 10 K within temperature range 0°C to + 80°C.2 %

<sup>3.</sup> Including non-linearity, hysteresis, non-repeatability, zero point and full scale error (corresponds to error of measurement per IEC 61298-2). Adjusted in vertical mounting position with pressure port down

#### Electrical

Output Signal	0.54.5 VDC Ratiometric
Operating Supply Signal	5 VDC ± 10%
Power Consumption	≤ 25 mW
Overvoltage Protection	16 VDC
Short-circuit Proofness	Yes *4
Insulation Voltage	500 VDC
Reverse Polarity Protection	Yes *5
Load	$\geq 25 \text{ k}\Omega$
Response Time	15 ms max. to 63% of full scale pressure with step change on input

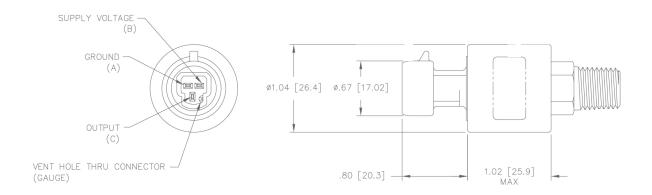
<sup>4.</sup> for min. 3 intervals at 5 minutes each

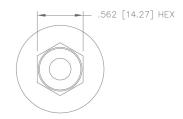
#### **Approvals & Certificates**

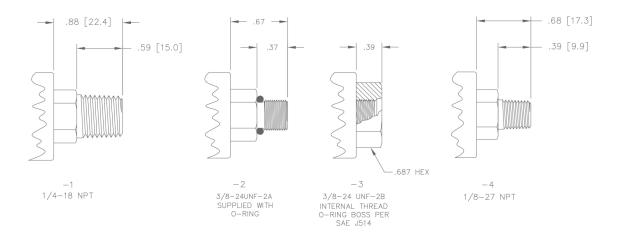
ROHS 2011/65/EU ROHS Directive	
--------------------------------	--

<sup>5.</sup> for min. 10 seconds on assigned pins

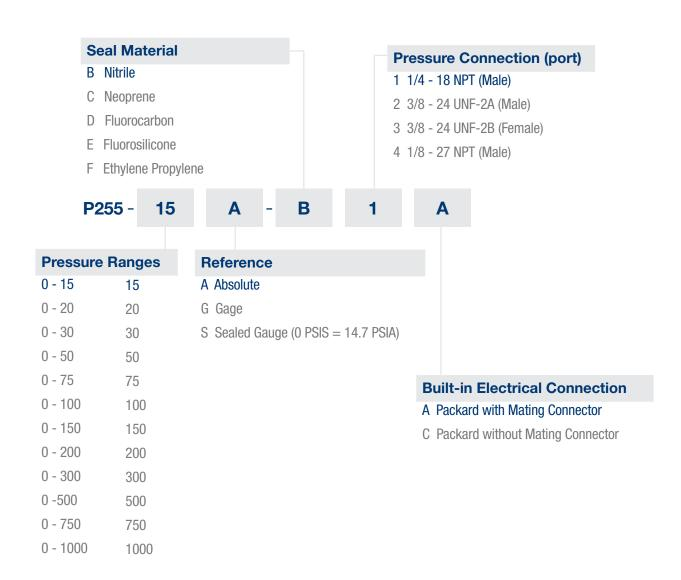
#### **Dimensions**







#### **How to Order**



#### **Example:**

P255-15A-B1A

#### **Description:**

P255Sensor, 0 - 15 PSI, Nitrile Seal Material, 1/4 - 18 NPT Pressure Connection with Mating Connector



Before installation and operation, ensure that the appropriate pressure sensor has been selected in terms of pressure range, design and specific measuring conditions. Non-compliance can result in serious injury and/or damage to the equipment.

Warning: The product information contained in this catalogue is given purely as information and does not constitute a representation, warranty or any form of

Warning: The product information contained in this catalogue is given purely as information and does not constitute a representation, warranty or any form of contractual commitment. Kavlico reserve the right to modify their products without notice. It is imperative that we should be consulted over any particular use or application of our products and it is the responsibility of the buyer to establish, particularly through all the appropriate tests, that the product is suitable for the use or application. Under no circumstances will our warranty apply, nor shall we be held responsible for any application (such as any modification, addition, deletion, use in conjunction with other electrical or electronic components, circuits or assemblies, or any other unsuitable material or substance) which has not been expressly agreed by us prior to the sale of our products.

5





#### **Sales Offices Worldwide**

#### **Americas**

Brazil Mexico USA

#### **Europe**

England
France
Germany
Italy
Netherlands

Spain Sweden Russia

#### **Asia Pacific**

China India Japan South Korea

#### **Main Contact**

Sensata Germany GmbH Potsdamer Strasse 14, 32423 Minden

Tel: +49 571 3859-0 Fax: +49 571 3859-119

www.kavlico.com www.sensata.com

### Your local sales contact:

© 2016 Kavlico, a brand of Sensata Technologies. All rights reserved.

Kavlico's General Terms & Conditions apply and can be found on our website.



# **X-ON Electronics**

Largest Supplier of Electrical and Electronic Components

Click to view similar products for Industrial Pressure Sensors category:

Click to view products by Sensata manufacturer:

Other Similar products are found below:

75380-05 76053-00000300-01 76053-00000300-05 76061-00000015-01 76062-B00000350-01 76063-00000350-05 76083-05000500-01 76311-05 76577-00000070-01 76584-M00000100-24 77343-24.0H2-01 77343-25.0H2-01 78291-B00000060-01 78303-B00000400-01 78303-B00000400-01 78353-B00000020-05 78665-00000014-05 78677-B00000070-05 78678-00000040-01 79279-0000060-01 79296-B00000350-01 79322-00250035-01 79614-30.0H2-14 79670-00000090-15 79700-00002750-01 79917-B00000280-01 80569-00700100-01 81509081 81739-B00000900-01 81807-B00000020-01 MLH010BST01A MLH010BST14A MLH025BGC13B MLH025BSCDJ1292 MLH025BSCDJ1303 MLH750PSCDJ1245 82903-B00000020-01 83250-02500600-05 83271-00000040-04 83278-B00000200-21 83286-00000150-01 83299-00000150-05 83303-00000600-01 83305-00001350-01 83330-00000100-01 83349-00001470-24 83350-04.0HG-05 83350-15.0H2-05 83357-00000030-21