

LED DRIVER

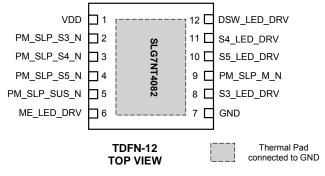
General Description

Silego SLG7NT4082 is a low power and small form device. The SoC is housed in a 2.5mm x 2.5mm TDFN package which is optimal for using with small devices.

Features

- Low Power Consumption
- 3.3V Supply Voltage
- RoHS Compliant / Halogen-Free
- Pb-Free TDFN-12 Package

Pin Configuration



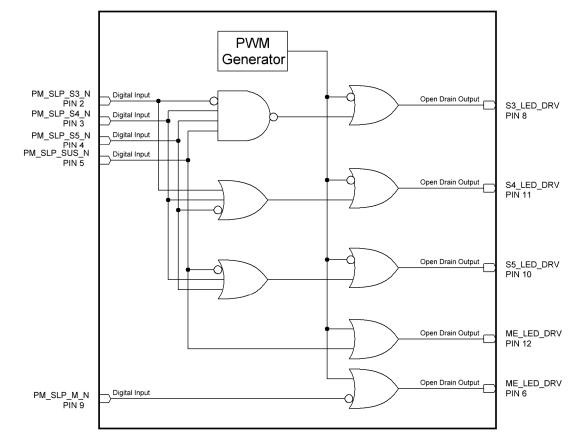
Output Summary

- 3 Outputs Open Drain
- 2 Outputs Open Drain Double Current

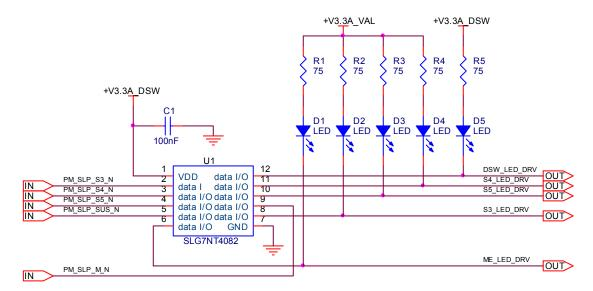


SLG7NT4082 LED DRIVER

Block Diagram



Typical Application Circuit





Pin Configuration

Pin #	Pin Name	Туре	Pin Description
1	VDD	PWR	Supply Voltage
2	PM_SLP_S3_N	Input	Digital Input
3	PM_SLP_S4_N	Input	Digital Input
4	PM_SLP_S5_N	Input	Digital Input
5	PM_SLP_SUS_N	Input	Digital Input
6	ME_LED_DRV	Output	Open Drain 2x current
7	GND	GND	Ground
8	S3_LED_DRV	Input	Open Drain
9	PM_SLP_M_N	Input	Digital Input
10	S5_LED_DRV	Output	Open Drain
11	S4_LED_DRV	Output	Open Drain
12	DSW_LED_DRV	Output	Open Drain 2x current
Exposed Bottom Pad	Exposed Bottom Pad	GND	Ground

Ordering Information

Part Number	Package Type
SLG7NT4082V	V = TDFN-12
SLG7NT4082VTR	VTR = TDFN-12 - Tape and Reel (3k units)



Absolute Maximum Conditions

Parameter	Min.	Max.	Unit
V _{HIGH} to GND	-0.3	7	V
Voltage at input pins	-0.3	7	V
Current at input pin	-1.0	1.0	mA
Storage temperature range	-65	150	°C
Junction temperature		150	°C

Electrical Characteristics

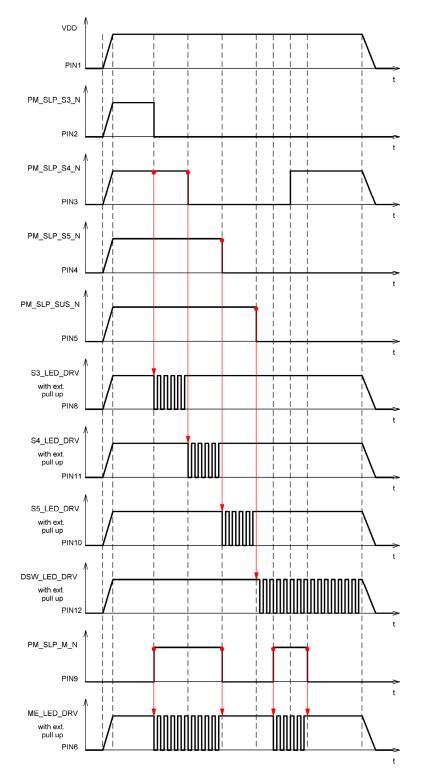
(@ 25°C, unless otherwise stated)

Symbol	Parameter	Condition/Note	Min.	Тур.	Max.	Unit
V _{DD}	Supply Voltage		3.0	3.3	3.6	V
l _Q	Quiescent Current	Static inputs and outputs		1		μA
T _A	Operating Temperature		-40	25	85	°C
ار	Input Leakage Current	Leakage Current for Analog/Digital Inputs or outputs in High impedance state	-100		100	nA
V _{IH}	HIGH-Level Input Voltage	Logic Input at VDD=3.3V	1.8			V
V _{IL}	LOW-Level Input Voltage	Logic Input at VDD=3.3V			1.1	V
V _{OL}	Output Voltage Low	Open Drain Logic Level Output at VDD=3.3V, I _{OL} =20mA			0.605	V
V _{OL}	Output Voltage Low	Open Drain 2X Drive Logic Level Output at VDD=3.3V, I _{OL} =20mA			0.255	V
Vo	Maximal Voltage Applied to any PIN in High-Impedance State				VDD	V
I _{OL}	LOW-Level Output Current	Open Drain Current at V_{OL} =0.605V			20	mA
I _{OL}	LOW-Level Output Current	Open Drain 2X Drive Current at V _{OL} =0.255V			20	mA
T _{SU}	Start up Time	After VDD reaches 1.6V		7		ms



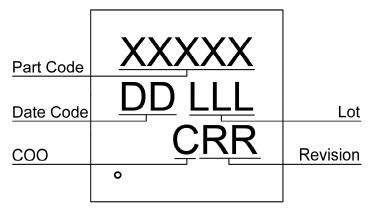
SLG7NT4082 LED DRIVER

Timing Diagrams





Package Top Marking



XXXXX - Part Code Field: identifies the specific device configuration

DD – Date Code Field: Coded date of manufacture

- LLL Lot Code: Designates Lot #
- C Assembly Site/COO: Specifies Assembly Site/Country of Origin

RR – Revision Code: Device Revision

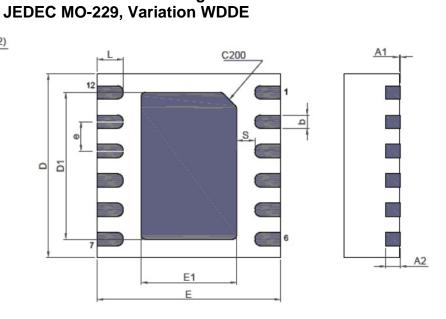
Datasheet Revision			Revision	Date
1.01	06	4082V	AF	12/11/2012




SLG7NT4082 LED DRIVER

Package Drawing and Dimensions

Index Area (D/2 x E/2)





Unit: mn	n							
Symbol	Min	Nom.	Max	Symbol	Min	Nom.	Max	
A	0.70	0.75	0.80	D1	1.95	2.00	2.05	
A1	0.005	-	0.060	E1	1.25	1.30	1.35	
A2	0.15	0.20	0.25	е	0.40 BSC			
b	0.13	0.18	0.23	L	0.30	0.35	0.40	
D	2.45	2.50	2.55	S	0.18	-	-	
E	2.45	2.50	2.55					

12 Lead TDFN Package



LED DRIVER

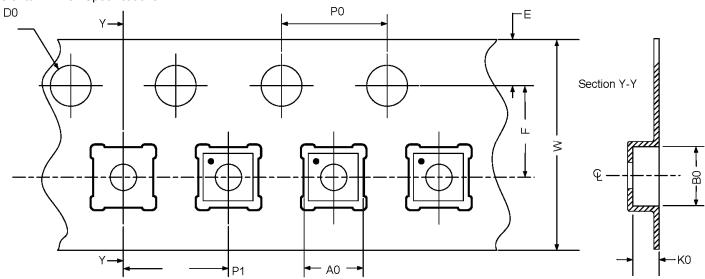
Tape and Reel Specification

	# of Nominal		Max Units		Reel &	Trailer A		Leader B		Pocket (mm)	
Package Type	Pins Package	per box	Hub Size (mm)	Pockets	Length (mm)	Pockets	Length (mm)	Width	Pitch		
TDFN 12L 2.5x2.5mm 0.4P Green	12	2.5x2.5x0.75	3000	3000	178/60	42	168	42	168	8	4

Carrier Tape Drawing and Dimensions

Package Type	Pocket BTM Length (mm)	Pocket BTM Width (mm)	Pocket Depth (mm)	Index Hole Pitch (mm)	Pocket Pitch (mm)	Index Hole Diameter (mm)	Index Hole to Tape Edge (mm)	Index Hole to Pocket Center (mm)	Tape Width (mm)
	A0	В0	K0	P0	P1	D0	E	F	w
TDFN 12L 2.5x2.5mm 0.4P Green	2.75	2.75	1.05	4	4	1.55	1.75	3.5	8

Refer to EIA-481 Specifications



Recommended Reflow Soldering Profile

Please see IPC/JEDEC J-STD-020: latest revision for reflow profile based on package volume of 4.6875 mm³ (nominal). More information can be found at <u>www.jedec.org</u>.



Silego Website & Support

Silego Technology Website

Silego Technology provides online support via our website at <u>http://www.silego.com/</u>. This website is used as a means to make files and information easily available to customers.

For more information regarding Silego Green products, please visit:

http://greenpak.silego.com/ http://greenpak2.silego.com/ http://greenfet.silego.com/ http://greenfet2.silego.com/ http://greenclk.silego.com/

Products are also available for purchase directly from Silego at the Silego Online Store at http://store.silego.com/.

Silego Technical Support

Datasheets and errata, application notes and example designs, user guides, and hardware support documents and the latest software releases are available at the Silego website or can be requested directly at <u>info@silego.com</u>.

For specific GreenPAK design or applications questions and support please send email requests to GreenPAK@silego.com

Users of Silego products can receive assistance through several channels:

Online Live Support

Silego Technology has live video technical assistance and sales support available at <u>http://www.silego.com/</u>. Please ask our live web receptionist to schedule a 1 on 1 training session with one of our application engineers.

Contact Your Local Sales Representative

Customers can contact their local sales representative or field application engineer (FAE) for support. Local sales offices are also available to help customers. More information regarding your local representative is available at the Silego website or send a request to info@silego.com

Contact Silego Directly

Silego can be contacted directly via e-mail at <u>info@silego.com</u> or user submission form, located at the following URL: <u>http://support.silego.com/</u>

Other Information

The latest Silego Technology press releases, listing of seminars and events, listings of world wide Silego Technology offices and representatives are all available at <u>http://www.silego.com/</u>

THIS PRODUCT HAS BEEN DESIGNED AND QUALIFIED FOR THE CONSUMER MARKET. APPLICATIONS OR USES AS CRITICAL COMPONENTS IN LIFE SUPPORT DEVICES OR SYSTEMS ARE NOT AUTHORIZED. SILEGO TECHNOLOGY DOES NOT ASSUME ANY LIABILITY ARISING OUT OF SUCH APPLICATIONS OR USES OF ITS PRODUCTS. SILEGO TECHNOLOGY RESERVES THE RIGHT TO IMPROVE PRODUCT DESIGN, FUNCTIONS AND RELIABILITY WITHOUT NOTICE.

X-ON Electronics

Largest Supplier of Electrical and Electronic Components

Click to view similar products for LED Lighting Drivers category:

Click to view products by Silego manufacturer:

Other Similar products are found below :

LV5235V-MPB-H MB39C602PNF-G-JNEFE1 MIC2871YMK-T5 AL1676-10BS7-13 AL1676-20AS7-13 AP5726WUG-7 ICL8201 IS31BL3228B-UTLS2-TR IS31BL3506B-TTLS2-TR AL3157F-7 AP5725FDCG-7 LV52204MTTBG AP5725WUG-7 STP4CMPQTR NCL30086BDR2G CAT4004BHU2-GT3 LV52207AXA-VH AP1694AS-13 TLE4242EJ KTD2027EWE-TR AS3688 IS31LT3172-GRLS4-TR TLD2311EL KTD2694EDQ-TR KTZ8864EJAA-TR IS32LT3174-GRLA3-TR MP2488DN-LF-Z NLM0010XTSA1 AL1676-20BS7-13 ZXLD1370QESTTC MPQ7220GF-AEC1-P MPQ4425BGJ-AEC1-P MPQ7220GF-AEC1-Z MPQ4425BGJ-AEC1-Z IS31FL3737B-QFLS4-TR IS31FL3239-QFLS4-TR KTD2058EUAC-TR KTD2037EWE-TR DIO5662ST6 KTD2026BEWE-TR MAX20052CATC/V+ MAX25606AUP/V+ BD6586MUV-E2 BD9206EFV-E2 LYT4227E LYT6079C-TL MP3394SGF-P MP4689AGN-P MPQ4425AGQB-AEC1-Z KTD2060EUAC-TR