SKYWORKS

4688-A10

## Description

The Si4688 single-chip digital receiver is one member of a family of 100% CMOS digital radio broadcast receiver ICs from Skyworks. The Si468x family offers a complete and cost-effective digital radio solution integrating the RF tuner, baseband, and audio processing on a single die. The high level of integration provides significant customer benefits compared to traditional digital radio solutions, including a reduction in system implementation complexity, validation and testing, and improved reliability and manufacturability.

The Si4688 is compatible with the iBiquity Digital and NRSC-5 standards for FM In-Band-On-Channel (IBOC) digital radio broadcasting, integrating digital channel demodulation and decoding functions, along with audio decoding and IBOC analog-digital blend. The Si4688 supports IBOC multicasting, as well as the full-range of HD Radio data services, such as PSD, Artist Experience, iTunes® Tagging, Bookmark and real-time Traffic, with the appropriate external decoders.

The Si4688 also offers VHF Band III (168–240 MHz) reception capability and is fully compliant with ETSI EN 300 401 and ETSI TS 102 563. The Si4688 delivers DAB and DAB+ via an integrated source decoder that supports both MPEG Audio Layer 2 (DAB) and HE-AAC V2 (DAB+). The Si4688 supports data services such as Dynamic Labels, Intellitext, Electronic Program Guide (EPG), Slideshow, and Journaline® with the appropriate external decoders.

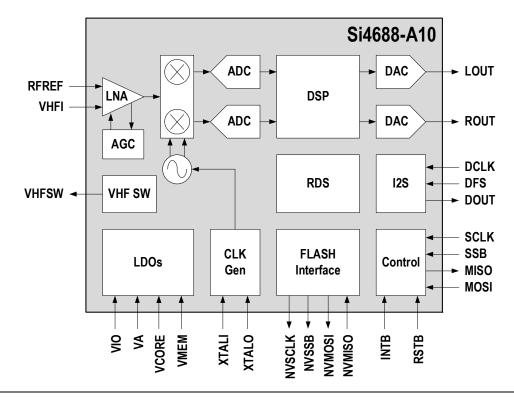
### Features

- Worldwide FM band support (76-108 MHz)
- Advanced RDS/RBDS decoder
- FM HD Radio<sup>™</sup> support with on-chip IBOC blend
- DAB, DAB+ Band III support (168–240 MHz)
- Supports WorldDMB Receiver Profiles 1 and 2
- Integrated OFDM channel demodulator
- Integrated de-interleaving SRAM
- I<sup>2</sup>S digital audio out with ASRC
- Integrated 97 dB stereo audio DAC
- Concurrent I<sup>2</sup>S/L-R stereo audio out
- Full range of signal quality metrics
- Fully-integrated VCO / PLL / synthesizer
- SPI and I<sup>2</sup>C host control interfaces
- WLCSP 62-ball, 3.2x3.77x0.59 mm
- QFN 48-pin, 7x7x0.85 mm

#### **Applications**

- Mobile phones and tablets
- Clock and tabletop radios
- Stereo boomboxes
- Mini/micro systems
- Docking stations
- Personal navigation devices

For more information, visit the Si468x Digital Radio Receivers web page: www.skyworksinc.com/en/Products/Audio-and-Radio/Si468x-Digital-Radios



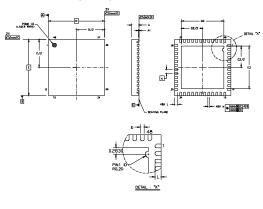
Skyworks Solutions, Inc. • Phone [781] 376-3000 • Fax [781] 376-3100 • sales@skyworksinc.com • www.skyworksinc.com • Skyworks Proprietary Information • Products and Product Information are Subject to Change Without Notice • September 12, 2021



## **Selected Electrical Specifications**

Parameter	Symbol	Test Conditions	Min	Тур	Max	Units
Ambient Temperature	T <sub>A</sub>		-40	25	85	°C
Analog Supply Voltage	V <sub>A</sub>		1.71	1.8	2.0	V
Interface Supply Voltage	V <sub>IO</sub>		1.62	1.8	3.6	V
Core Digital Supply Voltage	V <sub>CORE</sub>		1.62	1.8	2.0	V
Memory Supply Voltage	V <sub>MEM</sub>		1.62	1.8	2.0	V
Analog FM			•	•	•	•
Input Frequency	F <sub>rf</sub>		76		108	MHz
Seek Time			_		60	ms/ch
Input IP3			_	96	_	dBµV
Sensitivity		SINAD = 26 dB		0.7		μV
FM HD			•	•	•	•
Input Frequency	Frf		87.5		108	MHz
Seek Time			_	_	120	ms/ch
DAB/DAB+			•	•	•	•
Input Frequency	F <sub>rf</sub>		168	_	240	MHz
Enable Acquisition Time			—	—	940	ms

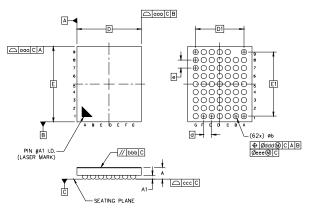
#### Si4688-A10-GM (QFN)



Dimension	Min	Nom	Max			
A	0.80	0.85	0.90			
A1	0.00	0.02	0.05			
b	0.18	0.25	0.30			
D	7.00 BSC					
D2	5.20	5.30	5.40			
е	0.50 BSC					
E	7.00 BSC					
E2	5.20	5.30	5.40			
L	0.30	0.40	0.50			
aaa		0.15				
bbb		0.10				
ddd	0.05					
eee	0.08					
<ol> <li>Notes:         <ol> <li>All dimensions are shown in millimeters (mm) unless otherwise noted.</li> <li>Dimensioning and tolerancing per ASME Y14.5M-1994.</li> <li>This drawing conforms to JEDEC Outline MO-220, Variation</li> </ol> </li> </ol>						

VKKD-4. Recommended card reflow profile is per the JEDEC/IPC J-STD-020 specification for Small Body Components. 4

## Si4688-A10-GD (WLCSP)



Dimension	Min	Nom	Max	
A	0.55	0.59	0.63	
A1	0.18	0.20	0.22	
b	0.22	0.27	0.32	
D	3.20 BSC.			
E	3.77 BSC.			
d	0.40 BSC.			
е	0.40 BSC.			
D1	2.40 BSC.			
E1	3.20 BSC.			
aaa	0.10			
bbb	0.10			
CCC	0.03			
ddd	0.15			
eee	0.05			
Notes:	•			

All dimensions shown are in millimeters (mm) unless otherwise 1. noted.

Dimensioning and Tolerancing per ANSI Y14.5M-1994. Primary datum "C" and seating plane are defined by the spherical 2. 3. crowns of the solder balls.

4.

Dimension "b" is measured at the maximum solder bump diameter, parallel to primary datum "C". Recommended card reflow profile is per the JEDEC/IPC J-STD-020 specification for Small Body Components. 5.

Skyworks Solutions, Inc. • Phone [781] 376-3000 • Fax [781] 376-3100 • sales@skyworksinc.com • www.skyworksinc.com • Skyworks Proprietary Information • Products and Product Information are Subject to Change Without Notice • September 12, 2021









Support & Resources www.skyworksinc.com/support

#### Copyright © 2021 Skyworks Solutions, Inc. All Rights Reserved.

Information in this document is provided in connection with Skyworks Solutions, Inc. ("Skyworks") products or services. These materials, including the information contained herein, are provided by Skyworks as a service to its customers and may be used for informational purposes only by the customer. Skyworks assumes no responsibility for errors or omissions in these materials or the information contained herein. Skyworks may change its documentation, products, services, specifications or product descriptions at any time, without notice. Skyworks makes no commitment to update the materials or information and shall have no responsibility whatsoever for conflicts, incompatibilities, or other difficulties arising from any future changes.

No license, whether express, implied, by estoppel or otherwise, is granted to any intellectual property rights by this document. Skyworks assumes no liability for any materials, products or information provided hereunder, including the sale, distribution, reproduction or use of Skyworks products, information or materials, except as may be provided in Skyworks' Terms and Conditions of Sale.

THE MATERIALS, PRODUCTS AND INFORMATION ARE PROVIDED "AS IS" WITHOUT WARRANTY OF ANY KIND, WHETHER EXPRESS, IMPLIED, STATUTORY, OR OTHERWISE, INCLUDING FITNESS FOR A PARTICULAR PURPOSE OR USE, MERCHANTABILITY, PERFORMANCE, QUALITY OR NON-INFRINGEMENT OF ANY INTELLECTUAL PROPERTY RIGHT; ALL SUCH WARRANTIES ARE HEREBY EXPRESSLY DISCLAIMED. SKYWORKS DOES NOT WARRANT THE ACCURACY OR COMPLETENESS OF THE INFORMATION, TEXT, GRAPHICS OR OTHER ITEMS CONTAINED WITHIN THESE MATERIALS. SKYWORKS SHALL NOT BE LIABLE FOR ANY DAMAGES, INCLUDING BUT NOT LIMITED TO ANY SPECIAL, INDIRECT, INCIDENTAL, STATUTORY, OR CONSEQUENTIAL DAMAGES, INCLUDING WITHOUT LIMITATION, LOST REVENUES OR LOST PROFITS THAT MAY RESULT FROM THE USE OF THE MATERIALS OR INFORMATION, WHETHER OR NOT THE RECIPIENT OF MATERIALS HAS BEEN ADVISED OF THE POSSIBILITY OF SUCH DAMAGE.

Skyworks products are not intended for use in medical, lifesaving or life-sustaining applications, or other equipment in which the failure of the Skyworks products could lead to personal injury, death, physical or environmental damage. Skyworks customers using or selling Skyworks products for use in such applications do so at their own risk and agree to fully indemnify Skyworks for any damages resulting from such improper use or sale.

Customers are responsible for their products and applications using Skyworks products, which may deviate from published specifications as a result of design defects, errors, or operation of products outside of published parameters or design specifications. Customers should include design and operating safeguards to minimize these and other risks. Skyworks assumes no liability for applications assistance, customer product design, or damage to any equipment resulting from the use of Skyworks products outside of Skyworks' published specifications or parameters.

Skyworks, the Skyworks symbol, Sky5<sup>®</sup>, SkyOne<sup>®</sup>, SkyBlue<sup>™</sup>, Skyworks Green<sup>™</sup>, Clockbuilder<sup>®</sup>, DSPLL<sup>®</sup>, ISOmodem<sup>®</sup>, ProSLIC<sup>®</sup>, and SiPHY<sup>®</sup> are trademarks or registered trademarks of Skyworks Solutions, Inc. or its subsidiaries in the United States and other countries. Third-party brands and names are for identification purposes only and are the property of their respective owners. Additional information, including relevant terms and conditions, posted at www.skyworksinc.com, are incorporated by reference.



# **X-ON Electronics**

Largest Supplier of Electrical and Electronic Components

Click to view similar products for RF Receiver category:

Click to view products by Silicon Labs manufacturer:

Other Similar products are found below :

MICRF011YN HMC8100LP6JETR TDA5200XT TDA5240 TDA5201XT TDA5225 ATA8205P6C-TKQW VRC522 MICRF229YQS SI4825-A10-CS SI4730-D60-GMR MICRF219AAYQS AW13412DNR LT5504EMS8#PBF AD6677BCPZ AD6641BCPZ-500 AD6643BCPZ-200 AD6643BCPZ-250 AD6649BCPZ AD6649BCPZRL7 AD6650ABC AD6652BBCZ AD6655ABCPZ-125 AD6655ABCPZ-150 AD6655ABCPZ-80 AD6657ABBCZ AD6657BBCZ AD6673BCPZ-250 AD6674-1000EBZ AD6674BCPZ-1000 AD6674BCPZ-500 AD6676BCBZRL AD6679BBPZ-500 ADRV9008BBCZ-1 AD9864BCPZ AD9864BCPZRL ADAR2004ACCZ AD9874ABST HMC8100LP6JE LTC5556IUH#PBF BGT24MR2E6327XUMA1 TDA5211 MICRF011YM MAX7036GTP/V+ MAX2141ETH/V+ MAX7033EUI+ MAX1473EUI+T MAX1473EUI+ MAX1470EUI+ MAX7034AUI+