

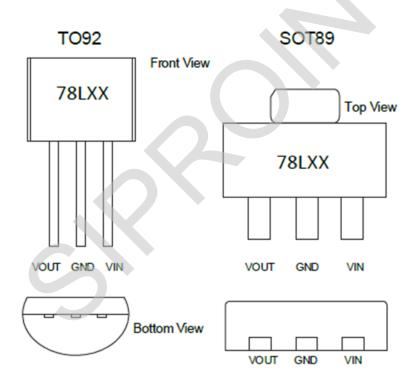
#### **Features**

- Output Current of 100mA
- Thermal Overload Protection
- Short Circuit Protection
- Output transistor safe area protection
- No external components
- Package: SOT89-3 and TO92
- Output voltage accuracy: tolerance ±5%

## **General Description**

78LXX is three-terminal positive regulators. One of these regulators can deliver up to 100mA of output current. The internal limiting and thermal-shutdown features of the regulator make them essentially immune to overload. When used as are placement for a zener diode-resistor Combination, an effective improvement in output impedance can be obtained, together with lower quiescent current.

## **Pin Configuration**

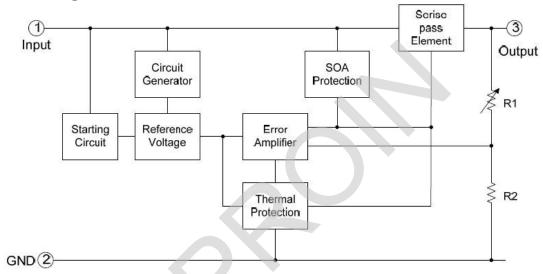




#### **Selection Table**

Part No.	Output Voltage	Package
78L05	5.0V	
78L06	6.0V	TC00
78L08	8.0V	TO92 SOT89
78L09	9.0V	30109
78L12	12.0V	

# **Block Diagram**



# Absolute Maximum Ratings (Ta=25 $^{\circ}$ C)

Parameter	Rating	Unit	
Input supply voltage: VIN	30	v	
MAX. Output current:lout	100	mA	
MAX Power:Pmax	0.5	w	
Maximum junction temperature:Tj	-25~125	$^{\circ}$	
Storage temperature:Tstr	-55~125	$^{\circ}$	
Soldering temperature and time	+260(Recommended 10S)	$^{\circ}$	

Note: The absolute maximum ratings are rated values exceeding which the product could suffer physical damage. These values must therefore not be exceeded under any conditions.



#### **Electrical Characteristics**

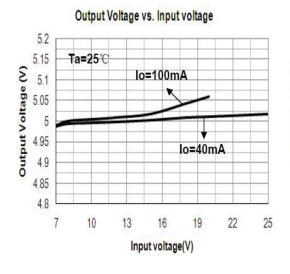
Parameter	Symbol	Conditions	Min.	Тур.	Max.	Unit
		Io=40mA, VIN=10V	0.964vout	vout	1.036vout	
	Vout	Io=1mA~40mA				
Output Voltage		VIN=7V~18V 0.96vout		vout	1.04vout	V
		lo=1mA~10mA				-
		VIN=10V	0.95vout	vout	1.05vout	
		VIN=7V~18V, lo=40mA	-150	-	150	
Line Regulation	LNR	VIN=8V~18V, Io=40mA	-100	-	100	mV
		VIN=10V, lo=1mA~100mA	-100	-	100	
Load Regulation	LDR	VIN=10V, lo=1mA~40mA	-30	-	30	mV
Dropout Voltage	$V_{DIF}$	Tj=25℃,Io=100mA	-	2	-	V
Output noise						
Voltage	V <sub>N</sub>	F=10Hz to 100KHz	-	40	-	uV/Vo
		Tj=25℃,f=120Hz,				
Ripple Rejection	PSRR	Io=40mA, VIN=8V~20V	-	80	-	dB
Quiescent Current	lα	VIN=10V, IOUT=40mA	-	-	5.5	mA
Outrouse		VIN=8V~18V,I <sub>0</sub> =40mA	-1.5	-	1.5	
Quiescent	$\triangle I_Q$	VIN=10V,				mA
Current		IOUT=1mA~40mA,	-0.1	-	0.1	

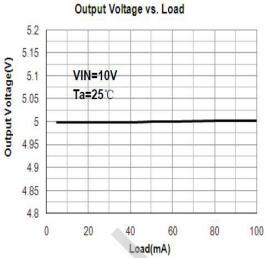
LNR: Line Regulation. The change in output voltage for a change in the input voltage. The measurement is made under conditions of low dissipation or by using pulse techniques such that the average chip temperature is not significantly affected.

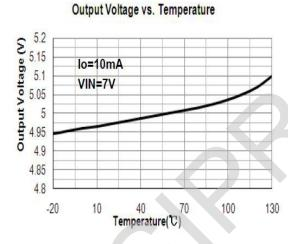
LDR: Load Regulation. The change in output voltage for a change in load current at constant chip temperature.

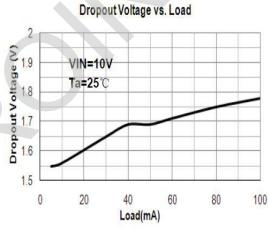


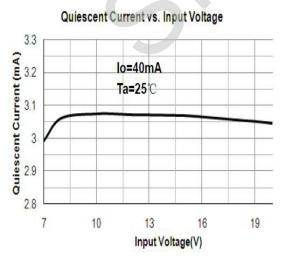
## **Typical Performance Characteristics**

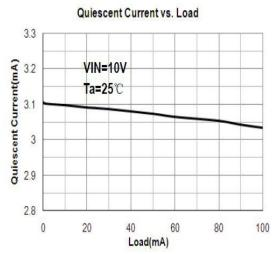














#### **Operation Description**

78LXX is designed with Thermal Overload Protection that shuts down the circuit when subjected to an excessive power overload condition, Internal Short Circuit Protection that limits the maximum current the circuit will pass, and Output Transistor Safe-Area Compensation that reduces the output short circuit current as the voltage across the pass transistor is increased.

In many low current applications, compensation capacitors are not required. However, it is recommended that the regulator input be bypassed with a capacitor if the regulator is connected to the power supply filter with long wire lengths, or if the output load capacitance is large. An input bypass capacitor should be selected to provide good high frequency characteristics to insure stable operation under all load conditions. A 0.33µFor larger tantalum, mylar, or other capacitor having low internal impedance at high frequencies should be chosen. The bypass capacitor should be mounted with the shortest possible leads directly across the regulator's input terminals. Normally good construction techniques should be used to minimize ground loops and lead resistance drops since the regulator has no external sense lead.

#### **Typical Application**

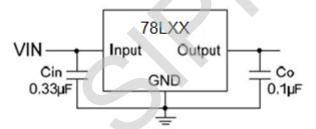


Fig.1 Fixed Output Regulator

A common ground is required between the input and the output voltages. The input voltage must remain typically 2.0 V above the output voltage even during the low point on the input ripple voltage.

- Cin is required if regulator is located an appreciable distance from power supply filter.
- Co is not needed for stability; however, it does improve transient response.



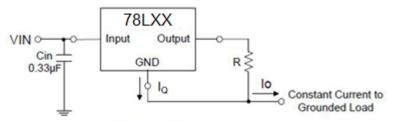


Fig.2 Constant Current Regulator

The 78LXX regulator can also be used as a current source when connected as Fig.2. In order to minimize dissipation the H78LXXis chosen in this application. Resistor R determines the current as

$$I_{O} = \frac{5V}{R} + I_{Q}$$

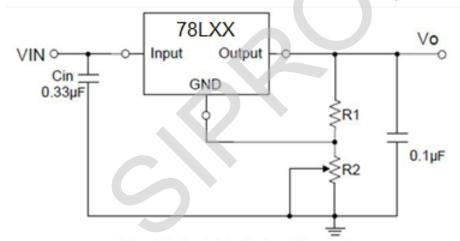
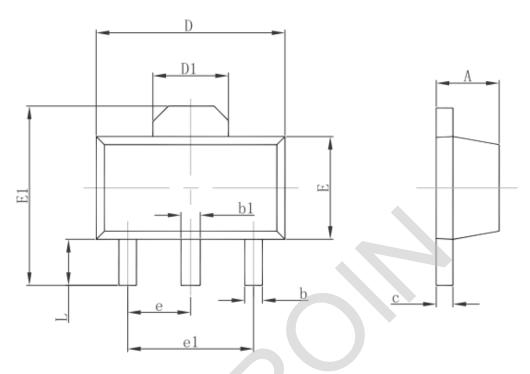


Fig.3 Adjustable Output Regulator



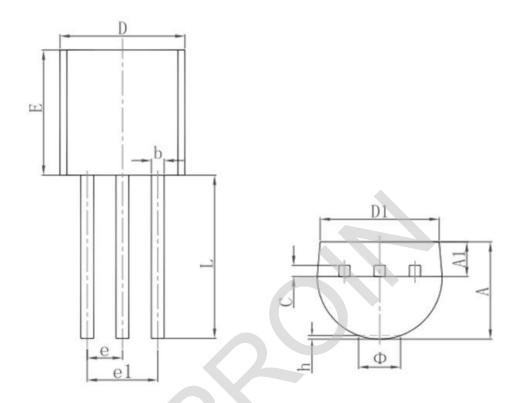
# Package Information 3-pin SOT89 Outline Dimensions



Symbol	Dimensions In Millimeters		Dimensions In Inches		
	Min.	Max.	Min.	Max.	
Α	1.400	1.600	0.055	0.063	
b	0.320	0.520	0.013	0.020	
b1	0.400	0.580	0.016	0.023	
С	0.350	0.440	0.014	0.017	
D	4.400	4.600	0.173	0.181	
D1	1.550 REF.		0.061 REF.		
E	2.300	2.600	0.091	0.102	
E1	3.940	4.250	0.155	0.167	
е	1.500 TYP. 0.060 TYP.		TYP.		
e1	3.000 TYP. 0.118 TYP.		TYP.		
L	0.900	1.200	0.035	0.047	



# 3-pin TO92 Outline Dimensions



Complete	Dimensions In Millimeters		Dimensions In Inches		
Symbol	Min.	Max.	Min.	Max.	
A	3.300	3.700	0.130	0.146	
A1	1.100	1.400	0.043	0.055	
b	0.380	0.550	0.015	0.022	
С	0.360	0.510	0.014	0.020	
D	4.300	4.700	0.169	0.185	
D1	3.430		0.135	20	
E	4.300	4.700	0.169	0.185	
е	1.270 TYP.		0.050 TYP.		
e1	2.440	2.640	0.096	0.104	
L	14.100	14.500	0.555	0.571	
Ф		1.600	0.06		
h	0.000	0.380	0.000	0.015	

# **X-ON Electronics**

Largest Supplier of Electrical and Electronic Components

Click to view similar products for Linear Voltage Regulators category:

Click to view products by Siproin manufacturer:

Other Similar products are found below:

LV56831P-E LV5684PVD-XH MCDTSA6-2R L4953G L7815ACV-DG PQ3DZ53U LV56801P-E TCR3DF13,LM(CT TCR3DF39,LM(CT TLE42794G L78L05CZ/1SX L78LR05DL-MA-E L78MR05-E 033150D 033151B 090756R 636416C NCV78M15BDTG 702482B 714954EB TLE42794GM TLE42994GM ZMR500QFTA BA033LBSG2-TR NCV78M05ABDTRKG NCV78M08BDTRKG NCP7808TG NCV571SN12T1G LV5680P-E CAJ24C256YI-GT3 L78M15CV-DG L9474N TLS202B1MBV33HTSA1 L79M05T-E NCP571SN09T1G MAX15006AASA/V+ MIC5283-5.0YML-T5 L4969URTR-E L78LR05D-MA-E NCV7808BDTRKG L9466N NCP7805ETG SC7812CTG NCV7809BTG NCV571SN09T1G NCV317MBTG MC78M15CDTT5G MC78M12CDTT5G L9468N LT1054IS8#TRPBF