Low Power Oscillator for High Frequency Applications



■ Features, Benefits and Applications

- Lowest power, high frequency oscillator with 6.3 mA typical active current
- 125MHz to 150MHz frequency range
- LVCMOS/LVTTL compatible output
- Excellent frequency stability over temperature, ±20 PPM
- Ultra low standby current, 1.2 µA
- Standby or output enable modes
- Four industry-standard packages: 2.5 x 2.0, 3.2 x 2.5, 5.0 x 3.2, 7.0 x 5.0 mm
- Drop-in replacement of quartz
- Ultra short lead time
- All-silicon device with outstanding reliability of 2 FIT (10x improvement over quartz-based devices), enhancing system mean-time-to-failure (MTBF)
- Ideal for high frequency applications in networking, storage, computer servers and communications
- Ideal for high speed protocals: GPON, EPON, Ethernet, SATA/SAS, DDR, PCI

■ Specifications

Electrical Characteristics

Parameter	Symbol	Min.	Тур.	Max.	Unit	Condition	
Output Frequency Range	f	125	-	150	MHz		
Frequency Stability	F_stab	-20	_	+20	PPM	Inclusive of: Initial stability, operating temperature, rated power,	
		-25	-	+25	PPM	supply voltage change, load change, shock and vibration	
		-50	-	+50	PPM	± 20 PPM available in extended commercial temperature only	
Aging	Ag	-1.0	-	1.0	PPM	1st year at 25℃	
Operating Temperature Range	T_use	-20	_	+70	∞	Extended Commercial	
		-40	_	+85	∞	Industrial	
Supply Voltage	Vdd	2.25	2.5	2.75	V		
		2.52	2.8	3.08	V		
		2.97	3.3	3.63	V	7	
Current Consumption	Idd	_	6.7	8	mA	No load condition, f = 125 MHz, Vdd = 3.3 V	
		_	6.2	7	mA	No load condition, f = 125 MHz, Vdd = 2.5 V or 2.8 V	
Standby Current	I_std	_	2.4	4.3	μΑ	ST = GND, Vdd = 3.3 V, Output is Weakly Pulled Down	
		_	1.2	2.2	μΑ	ST = GND, Vdd = 2.5 or 2.8 V, Output is Weakly Pulled Down	
Duty Cycle	DC	40	50	60	%	All Vdds	
Rise/Fall Time	Tr, Tf	_	1	2	ns	20% - 80% Vdd=2.5 V, 2.8 V or 3.3 V, 15 pf load	
Output Voltage High	VOH	90%	-	-	Vdd	IOH = -4 mA (Vdd = 3.3 V) IOH = -3 mA (Vdd = 2.8 V and Vdd = 2.5 V)	
Output Voltage Low	VOL	-	-	10%	Vdd	IOL = 4 mA (Vdd = 3.3 V) IOL = 3 mA (Vdd = 2.8 V and Vdd = 2.5 V)	
Output Load	Ld	-	-	15	pF	At 125MHz and max supply voltage. Contact SiTime for higher output load option	
Input Voltage High	VIH	70%	-	-	Vdd	Pin 1, OE or ST	
Input Voltage Low	VIL	_	_	30%	Vdd	Pin 1, OE or ST	
Startup Time	T_start	_	_	10	ms	Measured from the time Vdd reaches its rated minimum value	
Resume Time	T_resume	_	3.0	3.8	ms	Measured from the time ST pin crosses 50% threshold	
RMS Period Jitter	T_jitt	-	-	4.5	ps	f = 125 MHz, Vdd = 2.5 V, 2.8 V or 3.3 V	
RMS Phase Jitter (random)	T_phj	-	0.5	_	ps	f = 125 MHz, Integration bandwidth = 900 kHz to 7.5 MHz, VDD = 2.5 V, 2.8 V, or 3.3 V	

SiTime Corporation 990 Almanor Avenue Sunnyvale, CA 94085 (408) 328-4400 www.sitime.com

Low Power Oscillator for High Frequency Applications



■ Specifications (Cont.)

Pin Description Tables

Pin #1 Functionality OE		
H or Open: specified frequency output		
L: output is high impedance		
ST		
H or Open: specified frequency output		
L: output is low level (weak pull down). Oscillation stops		

Pin Map				
Pin	Connection			
1	OE/ST			
2	GND			
3	CLK			
4	VDD			

Absolute Maximum Table

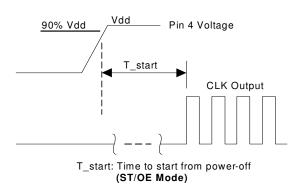
Attempted operation outside the absolute maximum ratings of the part may cause permanent damage to the part. Actual performance of the IC is only guaranteed within the operational specifications, not at absolute maximum ratings.

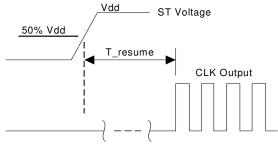
Parameter	Min.	Max.	Unit
Storage Temperature	-65	150	
VDD	-0.5	4	V
Electrostatic Discharge	_	2000	V
Theta JA (with copper plane on VDD and GND)	-	75	°C/W
Theta JC (with PCB traces of 0.010 inch to all pins)	_	24	°C/W
Soldering Temperature (follow standard Pb free soldering guidelines)	-	260	∞
Number of Program Writes	-	1	NA
Program Retention over -40 to 125 °C, Process, VDD (0 to 3.65 V)	1,000+	-	years

Environmental Compliance

Parameter	Condition/Test Method
Mechanical Shock	MIL-STD-883F, Method 2002
Mechanical Vibration	MIL-STD-883F, Method 2007
Temperature Cycle	JESD22, Method A104
Solderability	MIL-STD-883F, Method 2003
Moisture Sensitivity Level	MSL1 @ 260℃

Startup and Resume Timing Diagram



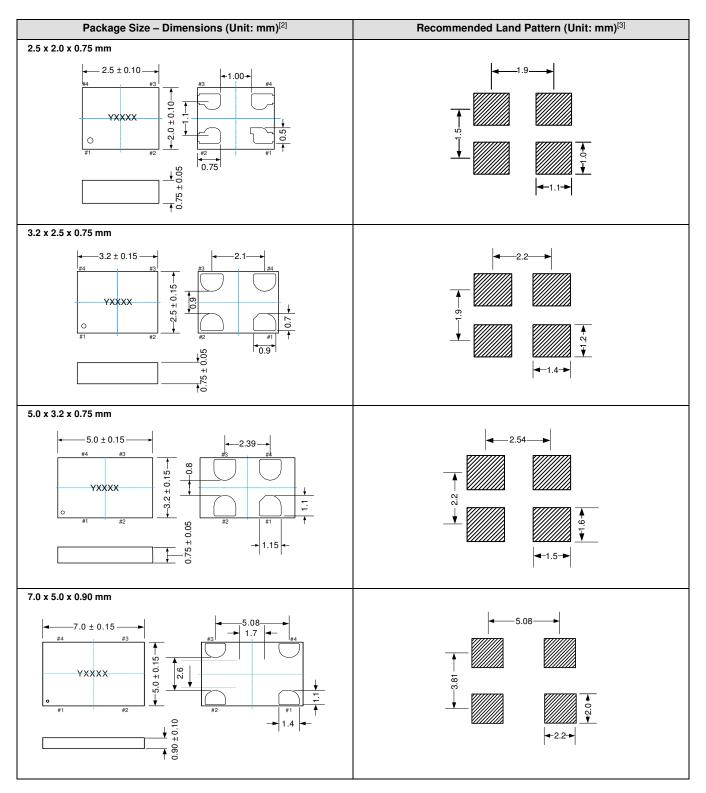


T_resume: Time to resume from ST (ST Mode Only)

Low Power Oscillator for High Frequency Applications



■ Dimensions and Land Patterns

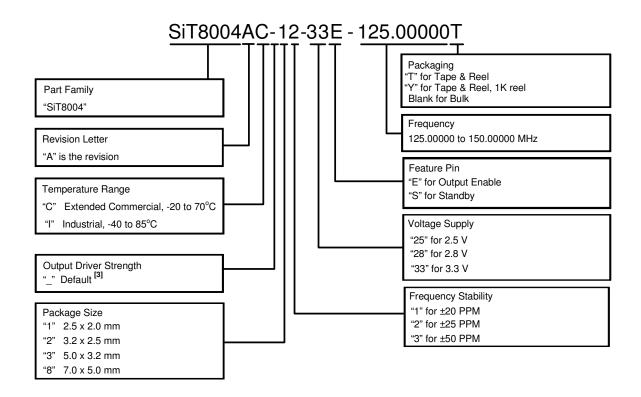


- Y denotes manufacturing origin and XXXX denotes manufacturing lot number. The value of "Y" will depend on the assembly location of the device.
 A capacitor of value 0.1 μF between Vdd and GND is recommended.

Low Power Oscillator for High Frequency Applications



■ Part No. Guide = How to Order



Note:

3. Contact SiTime for different drive strength options for driving higher loads or reducing EMI.

Frequency Stability vs. Temperature Range Options

Frequency	Temperature	Supply Voltage		
Stability (PPM)	Range	2.5 V	2.8 V	3.3 V
±20	C (-20 to +70 °C)	√	√	✓
	I (-40 to +85 °C)	-	-	-
±25	C (-20 to +70 °C) I (-40 to +85 °C)	✓	✓	√
±50	C (-20 to +70 °C) I (-40 to +85 °C)	✓	✓	✓

© SiTime Corporation 2010. The information contained herein is subject to change at any time without notice. SiTime assumes no responsibility or liability for any loss, damage or defect of a Product which is caused in whole or in part by (i) use of any circuitry other than circuitry embodied in a SiTime product, (ii) misuse or abuse including static discharge, neglect or accident, (iii) unauthorized modification or repairs which have been soldered or altered during assembly and are not capable of being tested by SiTime under its normal test conditions, or (iv) improper installation, storage, handling, warehousing or transportation, or (v) being subjected to unusual physical, thermal, or electrical stress.

Disclaimer: SiTime makes no warranty of any kind, express or implied, with regard to this material, and specifically disclaims any and all express or implied warranties, either in fact or by operation of law, statutory or otherwise, including the implied warranties of merchantability and fitness for use or a particular purpose, and any implied warranty arising from course of dealing or usage of trade, as well as any common-law duties relating to accuracy or lack of negligence, with respect to this material, any sitime product and any product documentation. products sold by sitme are not suitable or intended to be used in a life support application or component, to operate nuclear facilities, or in other mission critical applications where human life may be involved or at stake. all sales are made conditioned upon compliance with the critical uses policy set forth below.

CRITICAL USE EXCLUSION POLICY

BUYER AGREES NOT TO USE SITIME'S PRODUCTS FOR ANY APPLICATION OR IN ANY COMPONENTS USED IN LIFE SUPPORT DEVICES OR TO OPERATE NUCLEAR FACILITIES OR FOR USE IN OTHER MISSION-CRITICAL APPLICATIONS OR COMPONENTS WHERE HUMAN LIFE OR PROPERTY MAY BE AT STAKE.

SiTime owns all rights, title and interest to the intellectual property related to SiTime's products, including any software, firmware, copyright, patent, or trademark. The sale of SiTime products does not convey or imply any license under patent or other rights. SiTime retains the copyright and trademark rights in all documents, catalogs and plans supplied pursuant to or ancillary to the sale of products or services by SiTime. Unless otherwise agreed to in writing by SiTime, any reproduction, modification, translation, compilation, or representation of this material shall be strictly prohibited.

X-ON Electronics

Largest Supplier of Electrical and Electronic Components

Click to view similar products for Standard Clock Oscillators category:

Click to view products by SiTime manufacturer:

Other Similar products are found below:

601252 F335-25 F535L-33.333 F535L-50 ASV-20.000MHZ-LR-T ECS-2018-160-BN-TR MXO45HS-2C-66.6666MHZ SiT1602BI-22-33E-50.000000E SiT8209AI-32-33E-125.000000 SIT8918AA-11-33S-50.000000G SM4420TEV-40.0M-T1K SMA4306-TL-H F335-24 F535L-40 F535L-10 F535L-12 F535L-16 F535L-24 F535L-27 F535L-48 PE7744DW-100.0M ASF1-3.686MHZ-N-K-S ASV-4.000MHZ-LCS-T XLH735025.000JU4I8 XLP725125.000JU6I8 XO57CTECNA3M6864 ECS-2100A-147.4 601251 EP16E7E2H26.000MTR SiT8503AI-18-33E-0.200000X SIT8918AA-11-33S-16.000000G SIT9122AI2C233E300.000000X XO37CTECNA20M XO3003 9120AC-2D2-33E212.500000 9102AI-243N25E100.00000 8208AC-82-18E-25.00000 ASDK2-32.768KHZ-LR-T3 8008AI-72-XXE-24.545454E 8004AC-13-33E-133.33000X AS-4.9152-16-SMD-TR ASFL1-48.000MHZ-LC-T 632L31004M00000 SIT8920AM-31-33E-25.0000 DSC1028DI2-019.2000 9121AC-2C3-25E100.00000 9102AI-233N33E100.000000X 9102AI-233N25E200.00000 9102AI-232H25S125.00000 9102AI-133N25E200.00000