

#### **DATA SHEET**

# AS169-73, AS169-73LF: PHEMT GaAs IC SPDT Switch 300 kHz-2.5 GHz

## **Applications**

- General-purpose medium-power switches in telecommunication applications
- T/R switches in 802.11b, g WLAN Bluetooth™ systems

#### **Features**

- P<sub>1 dB</sub> 30 dBm typical @ 3 V
- IP3 52 dBm typical
- Low insertion loss (0.3 dB @ 0.9 GHz)
- Low DC power consumption
- Ultraminiature low-cost SOT-6 plastic package
- Available lead (Pb)-free and RoHS-compliant MSL-1 @ 260 °C per JEDEC J-STD-020

## **Description**

The AS169-73 is an IC FET SPDT switch in a low-cost SOT-6 plastic package. The AS169-73 features low insertion loss and positive voltage operation with very low DC power consumption. This general-purpose switch can be used in a variety of telecommunications applications.



Skyworks offers lead (Pb)-free, RoHS (Restriction of Hazardous Substances)-compliant packaging.

## **Electrical Specifications at 25 °C**

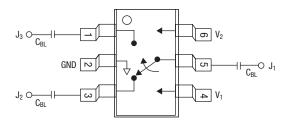
### $Z_0 = 50 \Omega$ , $V_{CTL} = 0/3 V$ unless otherwise noted

Parameter	Frequency	Min.	Тур.	Max.	Unit
Insertion loss <sup>(1)</sup>	300 kHz-1.0 GHz		0.3	0.4	dB
	300 kHz-2.5 GHz		0.4	0.5	dB
Isolation	300 kHz-1.0 GHz	22	25		dB
	300 kHz-2.5 GHz	21	24		dB
VSWR <sup>(2)</sup>	300 kHz-1.0 GHz		1.15:1	1.25:1	
	300 kHz-2.5 GHz		1.3:1	1.4:1	

<sup>1.</sup> Insertion loss changes by 0.003 dB/°C.

## Innovation to Go™ Now available for purchase online.

#### Pin Out



DC blocking capacitors ( $C_{BL}$ ) must be supplied externally for positive voltage operation.  $C_{BL}=100\ pF$  for operation >500 MHz.

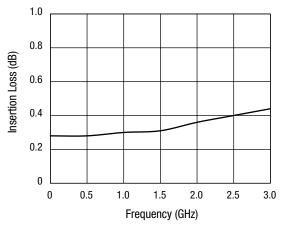
<sup>2.</sup> Insertion loss state.

## Operating Characteristics at 25 °C (0, 3 V)

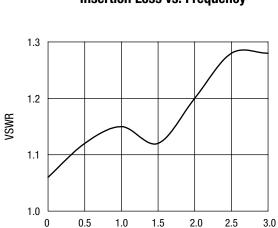
 $Z_0$  = 50  $\Omega$ ,  $V_{CTL}$  = 0/3 V unless otherwise noted

Parameter	Condition	Frequency	Min.	Тур.	Max.	Unit
Switching characteristics						
Rise, fall time	10/90% or 90/10% RF			25		ns
On, off time	50% CTL to 90/10% RF			35		ns
Video feedthru	$T_{RISE} = 1 \text{ ns, BW} = 500 \text{ MHz}$			10		mV
Input power for 1 dB compression	V <sub>CTL</sub> = 0/3 V	0.5–2.5 GHz		30		dBm
	$V_{CTL} = 0/5 V$	0.5–2.5 GHz		34		dBm
Intermodulation intercept point (IP3)	For two-tone input power 5 dBm					
	$V_{CTL} = 0/3 V$	0.5-2.5 GHz		43		dBm
	$V_{CTL} = 0/5 V$	0.5–2.5 GHz		50		dBm
Thermal resistance				25		°C/W
ESD rating	Human body model (Class 1A)					
Control voltages	V <sub>LOW</sub> = 0 to 0.2 V @ 20 µA max. V <sub>HIGH</sub> = 3 V @ 100 µA max. to 5 V @ 200 µA max.					

## **Typical Performance Data (0, 3 V)**

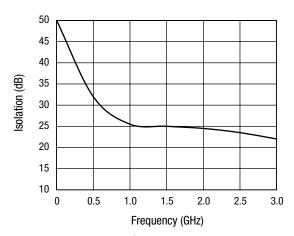


**Insertion Loss vs. Frequency** 



Frequency (GHz)

VSWR vs. Frequency



**Isolation vs. Frequency** 

#### **Truth Table**

V <sub>1</sub>	V <sub>2</sub>	J <sub>1</sub> −J <sub>2</sub>	J <sub>1</sub> -J <sub>3</sub>
V <sub>HIGH</sub>	$V_{LOW}$	Isolation	Insertion loss
$V_{LOW}$	V <sub>HIGH</sub>	Insertion loss	Isolation

All other conditions not recommended. 3 V  $\leq$  V<sub>HIGH</sub>  $\leq$  5 V, 0 V  $\leq$  V<sub>LOW</sub>  $\leq$  0.2 V.

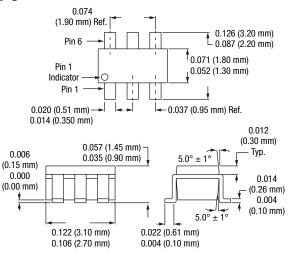
### **Recommended Solder Reflow Profiles**

Refer to the "<u>Recommended Solder Reflow Profile</u>" Application Note.

## **Tape and Reel Information**

Refer to the "<u>Discrete Devices and IC Switch/Attenuators</u> <u>Tape and Reel Package Orientation</u>" Application Note.

## **SOT-6**



## **Absolute Maximum Ratings**

Characteristic	Value
RF input power	6 W > 500 MHz 0/7 V control
Control voltage	-0.2 V, +8 V
Operating temperature	-40 °C to +85 °C
Storage temperature	-65 °C to +150 °C

Performance is guaranteed only under the conditions listed in the specifications table and is not guaranteed under the full range(s) described by the Absolute Maximum specifications. Exceeding any of the absolute maximum/minimum specifications may result in permanent damage to the device and will void the warranty.

CAUTION: Although this device is designed to be as robust as possible, ESD (Electrostatic Discharge) can damage this device. This device must be protected at all times from ESD. Static charges may easily produce potentials of several kilovolts on the human body or equipment, which can discharge without detection. Industry-standard ESD precautions must be employed at all times.

Copyright © 2002, 2003, 2004, 2005, 2006, Skyworks Solutions, Inc. All Rights Reserved.

Information in this document is provided in connection with Skyworks Solutions, Inc. ("Skyworks") products or services. These materials, including the information contained herein, are provided by Skyworks as a service to its customers and may be used for informational purposes only by the customer. Skyworks assumes no responsibility for errors or omissions in these materials or the information contained herein. Skyworks may change its documentation, products, services, specifications or product descriptions at any time, without notice. Skyworks makes no commitment to update the materials or information and shall have no responsibility whatsoever for conflicts, incompatibilities, or other difficulties arising from any future changes.

No license, whether express, implied, by estoppel or otherwise, is granted to any intellectual property rights by this document. Skyworks assumes no liability for any materials, products or information provided hereunder, including the sale, distribution, reproduction or use of Skyworks products, information or materials, except as may be provided in Skyworks Terms and Conditions of Sale.

THE MATERIALS, PRODUCTS AND INFORMATION ARE PROVIDED "AS IS" WITHOUT WARRANTY OF ANY KIND, WHETHER EXPRESS, IMPLIED, STATUTORY, OR OTHERWISE, INCLUDING FITNESS FOR A PARTICULAR PURPOSE OR USE, MERCHANTABILITY, PERFORMANCE, QUALITY OR NON-INFRINGEMENT OF ANY INTELLECTUAL PROPERTY RIGHT; ALL SUCH WARRANTIES ARE HEREBY EXPRESSLY DISCLAIMED. SKYWORKS DOES NOT WARRANT THE ACCURACY OR COMPLETENESS OF THE INFORMATION, TEXT, GRAPHICS OR OTHER ITEMS CONTAINED WITHIN THESE MATERIALS. SKYWORKS SHALL NOT BE LIABLE FOR ANY DAMAGES, INCLUDING BUT NOT LIMITED TO ANY SPECIAL, INDIRECT, INCIDENTAL, STATUTORY, OR CONSEQUENTIAL DAMAGES, INCLUDING WITHOUT LIMITATION, LOST REVENUES OR LOST PROFITS THAT MAY RESULT FROM THE USE OF THE MATERIALS OR INFORMATION, WHETHER OR NOT THE RECIPIENT OF MATERIALS HAS BEEN ADVISED OF THE POSSIBILITY OF SUCH DAMAGE.

Skyworks products are not intended for use in medical, lifesaving or life-sustaining applications, or other equipment in which the failure of the Skyworks products could lead to personal injury, death, physical or environmental damage. Skyworks customers using or selling Skyworks products for use in such applications do so at their own risk and agree to fully indemnify Skyworks for any damages resulting from such improper use or sale.

Customers are responsible for their products and applications using Skyworks products, which may deviate from published specifications as a result of design defects, errors, or operation of products outside of published parameters or design specifications. Customers should include design and operating safeguards to minimize these and other risks. Skyworks assumes no liability for applications assistance, customer product design, or damage to any equipment resulting from the use of Skyworks products outside of stated published specifications or parameters.

Skyworks, the Skyworks symbol, and "Breakthrough Simplicity" are trademarks or registered trademarks of Skyworks Solutions, inc., in the United States and other countries. Third-party brands and names are for identification purposes only, and are the property of their respective owners. Additional information, including relevant terms and conditions, posted at www.skyworksinc.com, are incorporated by reference.

## **X-ON Electronics**

Largest Supplier of Electrical and Electronic Components

Click to view similar products for RF Switch ICs category:

Click to view products by Skyworks manufacturer:

Other Similar products are found below:

MASW-008853-TR3000 BGS13SN8E6327XTSA1 BGSX210MA18E6327XTSA1 SKY13446-374LF SW-227-PIN CG2185X2 CG2415M6
MA4SW410B-1 MASW-002102-13580G MASW-008543-001SMB MASW-008955-TR3000 TGS4307 BGS 12PL6 E6327
BGS1414MN20E6327XTSA1 BGS1515MN20E6327XTSA1 BGSA11GN10E6327XTSA1 BGSX28MA18E6327XTSA1 HMC199AMS8
SKY13374-397LF SKY13453-385LF CG2415M6-C2 HMC986A-SX SW-314-PIN UPG2162T5N-E2-A SKY13416-485LF
MASWSS0204TR-3000 MASWSS0201TR MASWSS0181TR-3000 MASW-007588-TR3000 MASW-004103-13655P MASW-00310213590G MASWSS0202TR-3000 MA4SW310B-1 MA4SW110 SW-313-PIN CG2430X1 SKY13321-360LF SKY13405-490LF
SKYA21001 BGSF 18DM20 E6327 SKY13415-485LF MMS008PP3 BGS13PN10E6327XTSA1 SKY13319-374LF
BGS14PN10E6327XTSA1 SKY12213-478LF SKY13404-466LF MASW-011060-TR0500 SKYA21024 SKY85601-11