

## **DATA SHEET**

# SMV1130-040LF: Hyperabrupt Junction Tuning Varactor

## **Applications**

- High-volume, low-cost systems
- Wideband VCOs

## **Features**

- High tuning ratio
- Low series resistance
- Packages rated MSL1, 260 °C per JEDEC J-STD-020



Skyworks Green<sup>™</sup> products are compliant with all applicable legislation and are halogen-free. For additional information, refer to *Skyworks Definition of Green*<sup>™</sup>, document number SQ04–0074.



## **Description**

The SMV1130-040LF of surface-mount hyperabrupt junction varactor diode is designed for very high-capacitance tuning ratios with a low series resistance, which makes this device especially attractive for wideband Voltage-Controlled Oscillator (VCO) applications.

Table 1 describes the package and markings of the SMV1130-040LF varactor.

#### Table 1. Packaging and Marking

Single
SOD-882 Green™
SMV1130-040LF Marking: HZ1
Ls = 0.45 nH

The Pb-free symbol or "LF" in the part number denotes a lead-free, RoHS-compliant package unless otherwise noted as Green™.

Tin/lead (Sn/Pb) packaging is not recommended for new designs.

### **Electrical and Mechanical Specifications**

The absolute maximum ratings of the SMV1130-040LF varactor are provided in Table 2. Electrical specifications are provided in Table 3. Typical capacitance values are listed in Table 4. Typical capacitance versus voltage performance for the SMV1130-040LF varactor is illustrated in Figure 1.

The SPICE model for the SMV1130-040LF is shown in Figure 2 and the associated model parameters are provided in Table 5.

Package dimensions are shown in Figure 3, and tape and reel drawings are provided in Figure 4.

## **Package and Handling Information**

Instructions on the shipping container label regarding exposure to moisture after the container seal is broken must be followed. Otherwise, problems related to moisture absorption may occur when the part is subjected to high temperature during solder assembly.

The SMV1130-040LF is rated to Moisture Sensitivity Level 1 (MSL1) at 260 °C. The device can be used for lead or lead-free soldering. For additional information, refer to the Skyworks Application Note, *Solder Reflow Information*, document number 200164.

Care must be taken when attaching this product, whether it is done manually or in a production solder reflow environment. Production quantities of this product are shipped in a standard tape and reel format.

#### Table 2. SMV1130-040LF Absolute Maximum Ratings<sup>1</sup>

Parameter	Symbol	Minimum	Maximum	Units
Reverse voltage	VR		26	V
Forward current	lF		20	mA
Power dissipation	Pdis		250	mW
Operating temperature	Тор	-55	+125	°C
Storage temperature	Тѕтс	-55	+150	°C

Exposure to maximum rating conditions for extended periods may reduce device reliability. There is no damage to device with only one parameter set at the limit and all other parameters set at or below their nominal value. Exceeding any of the limits listed here may result in permanent damage to the device.

**ESD HANDLING**: Although this device is designed to be as robust as possible, electrostatic discharge (ESD) can damage this device. This device must be protected at all times from ESD when handling or transporting. Static charges may easily produce potentials of several kilovolts on the human body or equipment, which can discharge without detection. Industry-standard ESD handling precautions should be used at all times.

#### Table 3. SMV1130-040LF Electrical Specifications<sup>1</sup>

#### (Top = 25 °C, Unless Otherwise Noted)

Parameter	Symbol	Test Condition	Min	Typical	Мах	Units
Reverse current	Ir	$V_R = 21 V$			20	nA
Capacitance	Ст	$V_R = 1 V$ , $f = 1 MHz$	17.4		21.2	pF
Capacitance ratio	Ctr	$V_{R} = 1 V/3 V$ $V_{R} = 1 V/9 V$	1.47 3.70		1.76 4.50	-
Series resistance	Rs	f = 500 MHz, V <sub>R</sub> = 1 V		0.5	0.8	Ω
Breakdown voltage	Vbr	Ir = 10 μA	26			V

<sup>1</sup> Performance is guaranteed only under the conditions listed in this table.

#### **Table 4. Capacitance vs Reverse Voltage**

Vr (V)	Ст (рF)
0	27.6
1	18.5
2.5	12.8
5	7.9
10	3.8
15	2.6
20	2.0
25	1.8

## **Typical Performance Characteristics**

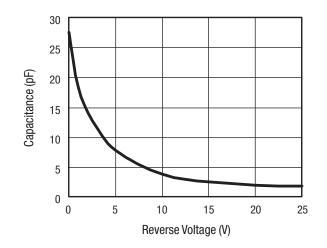


Figure 1. Capacitance vs Reverse Voltage

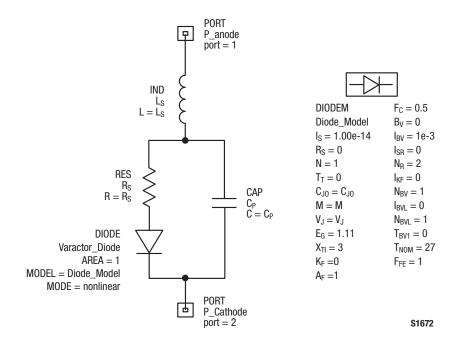
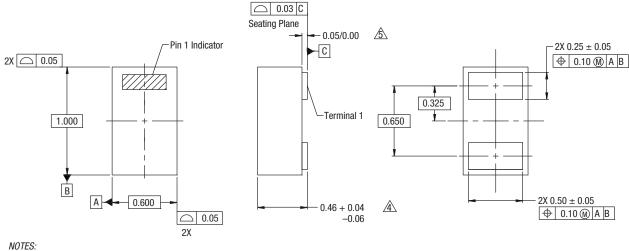


Figure 2. SPICE Model

#### **Table 5. SPICE Model Parameters**

Part Number	Cjo (pF)	VJ (V)	М	CP (pF)	Rs (Ω)	Ls (nH)
SMV1130-040LF	25.8	10	3.7	1.8	0.8	0.45



#### 1. All measurements are in millimeters.

- 2. Dimensions and tolerances according to ASME Y14.5M-1994.
- These packages are used principally for discrete devices.
- This e packages are used principally for discrete devices.
  This dimension includes stand-off height and package body thickness,
- but does not include attached features, e.g., external heatsink or chip capacitors. An integral heatslug is not considered an attached feature.
- 5. This dimension is primarily terminal plating, but does not include small metal protrusion.

Y1410

## Figure 3. SOD-882 Package Dimensions

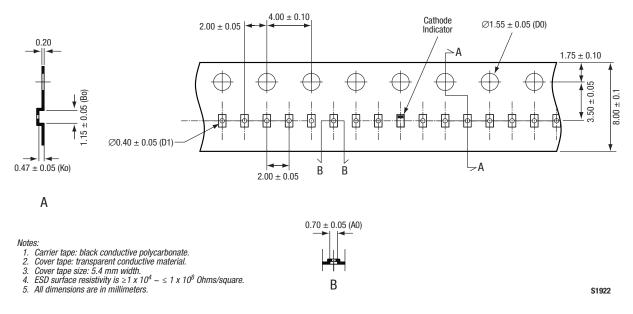


Figure 4. SOD-882 Tape and Reel Dimensions

Copyright © 2002-2007, 2009-2012, 2014-2015, 2020 Skyworks Solutions, Inc. All Rights Reserved.

Information in this document is provided in connection with Skyworks Solutions, Inc. ("Skyworks") products or services. These materials, including the information contained herein, are provided by Skyworks as a service to its customers and may be used for informational purposes only by the customer. Skyworks assumes no responsibility for errors or omissions in these materials or the information contained herein. Skyworks may change its documentation, products, services, specifications or product descriptions at any time, without notice. Skyworks makes no commitment to update the materials or information and shall have no responsibility whatsoever for conflicts, incompatibilities, or other difficulties arising from any future changes.

No license, whether express, implied, by estoppel or otherwise, is granted to any intellectual property rights by this document. Skyworks assumes no liability for any materials, products or information provided hereunder, including the sale, distribution, reproduction or use of Skyworks products, information or materials, except as may be provided in Skyworks Terms and Conditions of Sale.

THE MATERIALS, PRODUCTS AND INFORMATION ARE PROVIDED "AS IS" WITHOUT WARRANTY OF ANY KIND, WHETHER EXPRESS, IMPLIED, STATUTORY, OR OTHERWISE, INCLUDING FITNESS FOR A PARTICULAR PURPOSE OR USE, MERCHANTABILITY, PERFORMANCE, QUALITY OR NON-INFRINGEMENT OF ANY INTELLECTUAL PROPERTY RIGHT; ALL SUCH WARRANTIES ARE HEREBY EXPRESSLY DISCLAIMED. SKYWORKS DOES NOT WARRANT THE ACCURACY OR COMPLETENESS OF THE INFORMATION, TEXT, GRAPHICS OR OTHER ITEMS CONTAINED WITHIN THESE MATERIALS. SKYWORKS SHALL NOT BE LIABLE FOR ANY DAMAGES, INCLUDING BUT NOT LIMITED TO ANY SPECIAL, INDIRECT, INCIDENTAL, STATUTORY, OR CONSEQUENTIAL DAMAGES, INCLUDING WITHOUT LIMITATION, LOST REVENUES OR LOST PROFITS THAT MAY RESULT FROM THE USE OF THE MATERIALS OR INFORMATION, WHETHER OR NOT THE RECIPIENT OF MATERIALS HAS BEEN ADVISED OF THE POSSIBILITY OF SUCH DAMAGE.

Skyworks products are not intended for use in medical, lifesaving or life-sustaining applications, or other equipment in which the failure of the Skyworks products could lead to personal injury, death, physical or environmental damage. Skyworks customers using or selling Skyworks products for use in such applications do so at their own risk and agree to fully indemnify Skyworks for any damages resulting from such improper use or sale.

Customers are responsible for their products and applications using Skyworks products, which may deviate from published specifications as a result of design defects, errors, or operation of products outside of published parameters or design specifications. Customers should include design and operating safeguards to minimize these and other risks. Skyworks assumes no liability for applications assistance, customer product design, or damage to any equipment resulting from the use of Skyworks products outside of stated published specifications or parameters.

Skyworks and the Skyworks symbol are trademarks or registered trademarks of Skyworks Solutions, Inc. or its subsidiaries in the United States and other countries. Third-party brands and names are for identification purposes only, and are the property of their respective owners. Additional information, including relevant terms and conditions, posted at www.skyworksinc.com, are incorporated by reference.

## **X-ON Electronics**

Largest Supplier of Electrical and Electronic Components

Click to view similar products for Varactor Diodes category:

Click to view products by Skyworks manufacturer:

Other Similar products are found below :

MA46H201-1056 MAVR-001330-12790T MVAM108 SMV1233-079 SVC704-TL-E SVC710-TL-E 1SV324TPH3F MAVR-000083-0287AT MAVR-044769-12790T SVC270-TL-E RKV501KJ#R1 MA46H204-1056 MA46H202-1088 MA46H202-1056 MA46H203-1088 MA46H203-1056 MA46H070-1056 1SV229(TPH3,F) SMV1275-079LF SVC272-TL-E GC2510-17 MAVR-044769-02870T MGV1252208052X MAVR-001350-12790T MAVR-000120-14110P SMV1251-040LF MAVR-000409-0287FT MX1977 KVX2301-23-0 KVX3901A-23-4 KVX1501-23-0 KVX2132-23-0 KVX38S2-23-0 GCX1204-23-0 KVX3901A-23-0 KVX2122-23-0 MPV2100-206 KVX2001-23-0 GC1213-23-0 GC15006-152 MA46603-276 SMVA1253-079LF MGV125-08-0805-2 MAVR-000079-0287FT MA46H072-1056 MA46H071-1056 MAVR-000120-12030P BB844E6327HTSA1 BB535E7904HTSA1 BBY5303WE6327HTSA1