smiths interconnect

0.039" Centers Standard Spring Probes

Board Test Fixture Probes & Receptacles



Board Test Spring Probes

Smiths Interconnect offers a wide range of spring contact probes to meet your testing requirements and has long been recognized as the world's largest probe manufacturer. With over 60 different probe series that includes our standard Board Test Fixture Probes as well as our Specialty Test Probes, we provide a full portfolio designed for general purpose test on bare boards, loaded printed circuit boards, surface mount assemblies and other forms of test.

MICRO SERIES PROBES

The Micro probe series range in pitch from 0.20'' (0.51 mm) to 0.030'' (0.76 mm) pitch and are typically between half an inch to an inch in length.

STANDARD PROBES

Our standard probes range in pitch from 0.039" (1.00 mm) to 0.187" (4.75 mm). Within most series, there are multiple length and travel options, including more aggressive probes dimensionally equivalent to the standard probes.

DOUBLE-ENDED PROBES & RECEPTACLES

Double-ended probes feature both a top-side and bottomside compliant plunger. Double-ended receptacles are available with a permanent bottom-side plunger and a replaceable probe on the top side. They are also available with both a top and bottom-side replaceable probe.

LEAD FREE PROBES

The Lead Free probe series is based on our ICT Probe Series. The plunger material, plating and tip geometry have been optimized to provide less wear and contamination build-up while using a moderate spring force of 7 to 8 ounces.

ICT PROBES

The ICT probe design features a bifurcated barrel with four separate fingers. The barrel is compliant and formed against the plunger, thus eliminating any gap between the plunger and barrel. ICT probes are more accurate and stable in resistance than standard designs.

ROTATOR PROBES

Ideal for non-clean and lead-free applications, this aggressive probe rotates 90° at the rated travel, virtually drilling through contaminants with a low spring force.

HIGH CURRENT PROBES

We offer two different high current probe designs in four different pitches. The SH series features a bias ball, which is the most aggressive biasing technique to aid in assuring a low and consistent resistance, cycle after cycle. The SHE Series features a bias spring, an effective biasing technique for many applications.

SWITCH PROBES

A Switch Probe is a spring contact probe and receptacle that has two individual current paths. One current path is closed, the other is open and after a designated travel the second current path closes.

THERMOCOUPLE PROBES

The Thermocouple Probe is an ungrounded, thermally conductive probe used for the measurement of variations in temperature. We offer two Thermocouple Probes: Type T for up to 220°F, and Type K for up to 350°F.

COAXIAL PROBES

Our Coax Probes provide a low noise, controlled impedance signal path with reliable, easy connect/disconnect options. Our designs include a spring-loaded signal probe and a spring-loaded shielding plunger for the ground.

SS-30 Series

0.039 (1.00) Centers

For RSS-30 Series Receptacles see pg. 6



BeCu Tips	Diameter
30° B	0.0145 → (- (0.37) (-)
L	0.0145 → (- (0.37)
60° U	0.0145 → (- (0.37)
UT	0.011 (0.28) 0.145 (0.37)

Probe Specifications

Minimum Centers	0.039 (1.00)		
Current Rating	Up to 3 Amps		
Spring Force	1.30 oz (37 g) or 1.60 oz (45 g) @ 0.067 (1.70) travel		
Preload Force	0.50 oz (14 g)		
Typical Resistance	< 40 mΩ		
Maximum Travel	0.100 (2.54)		
Working Travel	0.067 (1.70)		
Materials			
Barrel	Nickel/silver, preplated gold		
Spring	Stainless steel or music wire, gold plated		
Plunger	Beryllium copper, gold plated over nickel, or Duralloy™		
How to Order			
SS-30-B-1.3-G 1 2 3 4 5			

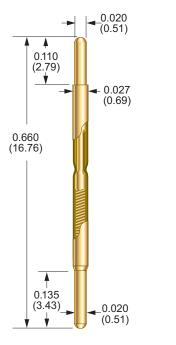
1 Series	SS
2 Size	30
3 Tip Style	B, J, U, U T
4 Spring Force	1. 3 oz 1. 6 oz
5 Plunger Plating	G Gold D Duralloy™

3

S-00 Series

0.039 (1.00) Centers

For R-00 Series Receptacles see pg. 7



BeCu Tips	Diameter
30° B	0.020
c	0.020 → + + (0.51) →
90° G	0.020 → (- (0.51) →
L	0.020 → (+ (0.51)
60° A	0.020

Probe Specifications

Minimum Centers	0.039 (1.00)
Current Rating	Up to 3 Amps
Spring Force	1.30 oz (37 g) or 1.60 oz (45 g) @ 0.050 (1.27) travel
Preload Force	0.60 oz (17 g) (1.30 oz spring/BeCu) 0.70 oz (20 g) (1.60 oz spring/stainless steel)
Typical Resistance	< 55 mΩ
Maximum Travel	0.090 (2.29)
Working Travel	0.050 (1.27)
Materials	
Barrel	Nickel/silver, preplated gold
Spring	Beryllium copper or stainless steel, gold plated

How to Order

Plunger

S - 0 0 - J - 1.3 - G 1 2 3 4 5				
1	Series	S		
2	Size	00		
3	Tip Style	B, C, G, J, U		
4	Spring Force	1.3 oz 1.6 oz		
5	Plunger Plating	G Gold D Duralloy [™]		

or Duralloy™

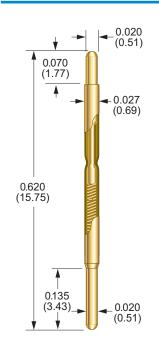
Beryllium copper, gold plated over nickel,

4

SS-40 Series

0.039 (1.00) Centers

For R-00 Series Receptacles see pg. 7



BeCu Tips	Diameter
30° B	0.020 → + + (0.51) · ·
c	0.020 → - (0.51) →
90°	0.020 → (- (0.51) →
L	0.020 → (+ (0.51)
60° U	0.020

Probe Specifications

Minimum Centers	0.039 (1.00)	
Current Rating	Up to 3 Amps	
Spring Force	1.80 oz (51 g) or 2.40 oz (68 g) @ 0.050 (1.27) travel	
Preload Force	1.10 oz (31 g) (1.80 oz spring/BeCu) 1.50 oz (43 g) (2.40 oz spring/stainless steel)	
Typical Resistance	< 55 mΩ	
Maximum Travel	0.050 (1.27)	
Working Travel	0.050 (1.27)	
Materials		
Barrel	Nickel/silver, preplated gold	
Spring	Beryllium copper or stainless steel, gold plated	
Plunger	Beryllium copper, gold plated over nickel, or Duralloy™	

How to Order

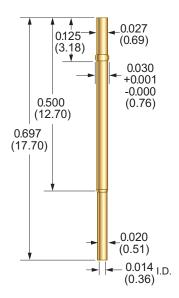
S S - 4 0 - J - 1. 8 - G 1 2 3 4 5				
1	Series	SS		
2	Size	4 0		
3	Tip Style	B, C, G, J, U		
4	Spring Force	1.8 oz 2.4 oz		
5	Plunger Plating	G Gold D Duralloy™		

RSS-30 Series

0.039 (1.00) Centers

For SS-30 Series Probes see pg. 3

Part Number Style/Termination		Receptacle Length	Probe/Receptacle Combined Length	
R-SS-30-CR Crimp		0.697 (17.70)	0.807 (20.50)	
R-SS-30-SC Solder Cup		0.697 (17.70)	0.807 (20.50)	
R-SS-30-PW	Preattached Wire ⁽¹⁾	0.697 (17.70)	0.807 (20.50)	



Probe Specifications

3 Termination

Ρ

PW-36

1

Minimum Centers	0.039 (1.00)		
Drill Size	0.75 mm		
Mounting Hole Size	0.028/0.0295 (0.71/0.75)		
Recommended Wire	30 gage		
Materials	Nickel/silver, preplated gold		
Tools			
Crimping Pliers	CP-SS-30 (for 30 gage solid conductor)		
Insertion Tool	RT-SS-30 (for flush mount)		
How to Order			
R - S S - 3 0 - C R 1 2 3			
1 Series	R - S S		
2 Size	3 0		
	C R Crimp S C Solder Cup		

Preattached wire 12",

1" strip length⁽¹⁾ Preattached wire 36",

1" strip length⁽¹⁾

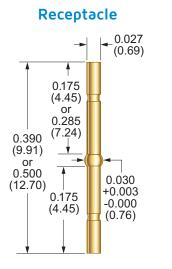
6

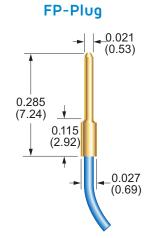
R-00 Series

0.039 (1.00) Centers

For S-00 Series Probes see pg. 4 For SS-40 Series Probes see pg. 5

Part Number		Receptacle or	Probe/Receptacle Combined Length		Probe/Receptacle Combined Length	
Term		Terminal Length	S-00	SS-40	S-00	SS-40
R-00-W-390	Receptacle	0.390 (9.91)	0.915 (23.24)	0.875 (22.23)	1.030 (26.16)	0.990 (25.15)
R-00-W-500	Receptacle	0.500 (12.70)	1.025 (26.04)	0.985 (25.02)	1.140 (28.96)	1.100 (27.94)
FP-Plug	Plug-In Terminal ⁽¹⁾	0.285 (7.24)	—	—	—	_





Probe Specifications

· · · · · · · · · · · · · · · · · · ·	
Minimum Centers	0.039 (1.00)
Drill Size	0.75 mm
Mounting Hole Size	0.028/0.0295 (0.71/0.75)
Recommended Wire	30 даде
Receptacle Materials	Nickel/silver, gold plated
Plug-In Terminal Materials	Beryllium copper, preplated gold
Tools	
Crimping Pliers	CP-00-390 (for 30 gage solid conductor) CP-00-500 (for 30 gage solid conductor)
Insertion Tool	RT-00
How to Order: Receptacle	
R - 0 0 - W - 3 9 0 1 2 3 4	
1	
1 1 Series	
· · · · ·	2 3 4
1 Series	2 3 4 R
1 Series 2 Size	2 3 4 R 0 0
1Series2Size3Termination	2 3 4 R 0 0 W Receptacle 3 3 9 0.390 in. 5 0 0.500 in.
1Series2Size3Termination4Length	2 3 4 R 0 0 W Receptacle 3 3 9 0.390 in. 5 0 0.500 in.
1Series2Size3Termination4Length	2 3 4 R
1 Series 2 Size 3 Termination 4 Length How to Order: F P	2 3 4 R 0 0 W Receptacle 3 9 0 0.390 in. 5 0 0 0.500 in. Terminal - PLUG - 3 6 - 1 1 2
1 Series 2 Size 3 Termination 4 Length How to Order: F P	2 3 4 R 00 W Receptacle 390 0.390 in. 500 0.500 in. Terminal - PLUG - 36 - 1 1 2 FP - PLUG
1 Series 2 Size 3 Termination 4 Length How to Order: F P 1 Series	2 3 4 R 0 0 W Receptacle 3 9 0 0.390 in. 5 0 0 0.500 in. Terminal - PLUG - 3 6 - 1 1 2 FP - PLUG 0 0 - 0 No wire

1. Wire length 36" with a 1" strip length, 12" & 36" standard, blue solid conductor Kynar wire 2. To order without preattached wire, wire length and strip length from end of the part number. Dimensions are in inches (mm) | All specifications are subject to change

Global Support

Americas

- Kansas City, KS
 +1 913 342 5544
 info.us@smithsinterconnect.com
- Tampa, FL
 + 1 813 901 7200
 info.tampa@smithsinterconnectinc.com
- Milpitas, CA
 +1 408 957 9607 x-1125
 info.us@smithsinterconnect.com
- Kirkland, QC, Canada
 +1 514 842 5179
 info.us@smithsinterconnect.com
- Salisbury, MD
 +1 800 780 2169
 info.us@smithsinterconnect.com

Europe

- Deggendorf, Germany
 +49 991 250 120
 info.de@smithsinterconnect.com
- Rouen, France
 +33 2 3296 9176
 info.fr@smithsinterconnect.com
- Dundee, UK
 +44 1382 427 200
 info.dundee@smithsinterconnect.com
- Genova, Italy
 +39 0 10 60361
 info.it@smithsinterconnect.com

Asia

- Bangalore, India
 +91 080 4241 0529
 info.in@smithsinterconnect.com
- Singapore
 +65 6846 1655
 info.asia@smithsinterconnect.com
- Mianyang, China
 +86 816 231 5566
 HSICSR@hf-smiths.com
- Suzhou, China
 +86 512 6273 1188
 info.asia@smithsinterconnect.com
- Shanghai, China
 +86 21 2283 8008
 info.asia@smithsinterconnect.com

more > smithsinterconnect.com

Copyright© 2020 Smiths Interconnect | All rights reserved | Version 1.0 The information contained within this document is subject at all times to applicable Export Control regulations and legal requirements

X-ON Electronics

Largest Supplier of Electrical and Electronic Components

Click to view similar products for Contact Probes category:

Click to view products by Smiths Interconnect manufacturer:

Other Similar products are found below :

CT5253 CT5082 100039-033-958 100077-003-0-0 300122-031-1102 R-2-RP-375 S-4-C-5-G S/C 300122-056-0203 SS-75-B-2.4-G ICT-100-J-17-G SS-75-C-4.9-D D/C .620 OAL 100165-033-952 100024-002-942 SS-75-E-4.9-D D/C .620 OAL SX-0-U-2.2-G D/C 101740-028-948 ICT-100-V8-8-G S/C ICT-100-A-8-G S/C ICT-075-B-10-G-S S/C S-2-D-8.3-G D/C S-2-D-10-G D/C GSS-19-7-G S/C OAL ICT-100-T-8-G S/C GSS-4-7-G S-0-B9-2.5-G S/C SS-40-J-2.4-G D/C S-0-A-2.2-D 660 S/C SS-50-J-3.3-D S/C S-0-V-3.7-G S/C SX-2-B-7-G D/C SX-1-U-6.6-G D/C SX-1-C-6.6-G D/C SS-75-D-4.9-D D/C .620 OAL SS-50-E-2.9-G S/C SS-40-J-1.8-G-N/L D/C SS-3-7-G S/C W/HOLE .373 OAL SS-18-7-G S/C W/HOLE .405 OAL SS-10-7-G S/C W/HOLE .373 OAL SS-17-G S/C W/HOLE .385 OAL SHE-5-H-18.7-G SHE-5-B-18.7-G SHE-5-A-18.7-G SHE-3-A-7-G SH-4-A-10-G S/C 101057-001-952 S-50C-HS-4.3-DG-S S-5-F-8-G S/C SS SPGS S-5-F-16.4-G S/C S-4-E-5-D S/C S-2-J-8.3-G D/C