

DATASHEET

Ambient Light Sensor Surface - Mount ALS-PT19-315C/L177/TR8

Features

- · Close responsively to the human eye spectrum
- · Light to Current, analog output
- · Good output linearity across wide illumination range
- Low sensitivity variation across various light sources
- Guaranteed temperature performance, -40°C to 85°C
- Wide supply voltage range, 2.5V to 5.5V
- Size: 1.7mm(L)*0.8mm(W)*0.6mm(H)
- · RoHS compliant and Pb Free package



Description

The ALS-PT19-315C/L177/TR8 is a low cost ambient light sensor, consisting of phototransistor in miniature SMD. EVERLIGHT ALS series product are a good effective solution to the power saving of display backlighting of mobile appliances, such as the mobile phones, NB and PDAs. Due to the high rejection ratio of infrared radiation, the spectral response of the ambient light sensor is close to that of human eyes.

Applications

- · Detection of ambient light to control display backlighting
 - Mobile devices mobile phones, PDAs
 - Computing device TFT LCD monitor for Notebook computer
 - Consumer device TFT LCD TV, plasma TV, video camera, digital camera, toys
- · Automatic residential and commercial management
- · Automatic contrast enhancement for electronic signboard
- · Ambient light monitoring device for daylight and artificial light
 - Street light, CCD/CCTV

Copyright © 2012, Everlight All Rights Reserved. Release Date : 12.24.2013. Issue No: DLS-0000039 Rev.5

www.everlight.com

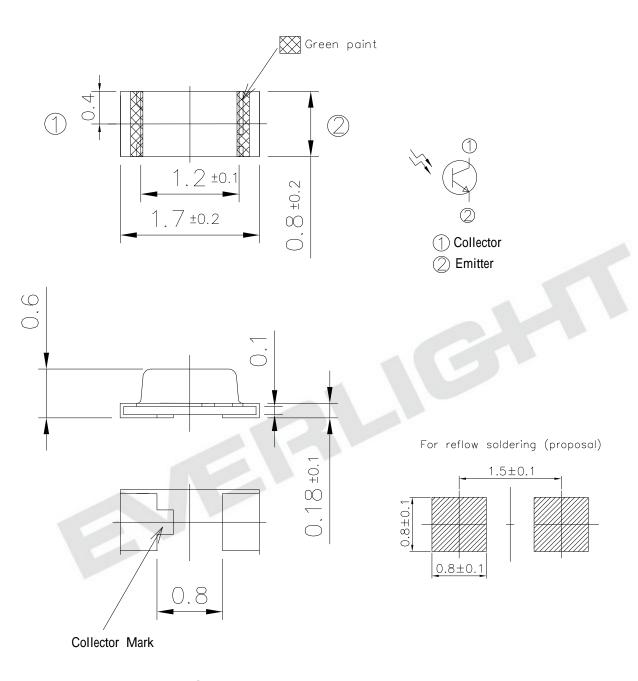
Expired Period: Forever

LifecyclePhase: Approved



Package Dimensions

Top View



Bottom View

Unit: mm

Tolerances: ±0.1mm



Absolute Maximum Ratings

Parameter	Symbol	Rating	Unit
Supply Voltage	Vcc	-0.5~6.0	V
Operating Temperature Range	Topr	-40 ~ +85	°C
Storage Temperature Range	Tstg	-40 ~ +100	°C
Soldering Temperature Range [Note1]	T _{sol}	260 ± 10	°C

Note1: For detail reflow time and the recommended temperature profile, please refer to page 8.

Recommended Operating Conditions

Parameter	Symbol	Min.	Max.	Unit	
Operating Temperature	Topr	-40	+85	°C	
Supply Voltage	Vcc	2.5	5.5	V	



Electrical and Optical Characteristics (T_a=25)

Parameter	Symbol	MIN.	TYP.	MAX.	Unit	Test Condition	
Dark Current	I _{CEO}			0.1	uA	V _{CE} =10V, Ev= 0Lux	
Collector-Emitter Saturation Voltage	V _{CE(sat)}			0.4	V	I _c =2mA, E _v = 1000Lux	
	I _{PH1}	5	15		uA	V _{CE} =5V, Ev= 100Lx [Note1]	
Light Current	I _{PH2}	50	150		uA	V _{CE} =5V, Ev= 1000Lx [Note1]	
	I _{PH3}	140	520		uA	V _{CE} =5V, Ev= 1000Lx [Note2]	
Photocurrent Ratio	I _{PH3} / I _{PH2}		3.5			V _{CE} =5V, E _V = 1000Lx	
Saturation Output Voltage	Vo	4.5	4.6		V	Vcc=5V, Ev= 1000Lx R _L =75K [Note2]	
Peak Sensitivity Wavelength	λ_{p}		630		nm		
Sensitivity Wavelength Range	λ	390		700	nm		
Rise time	tr		0.11		ms	V _{CC} = 5 V	
Fall time	tf	入	0.22		ms	$R_L = 7.5 K\Omega$	

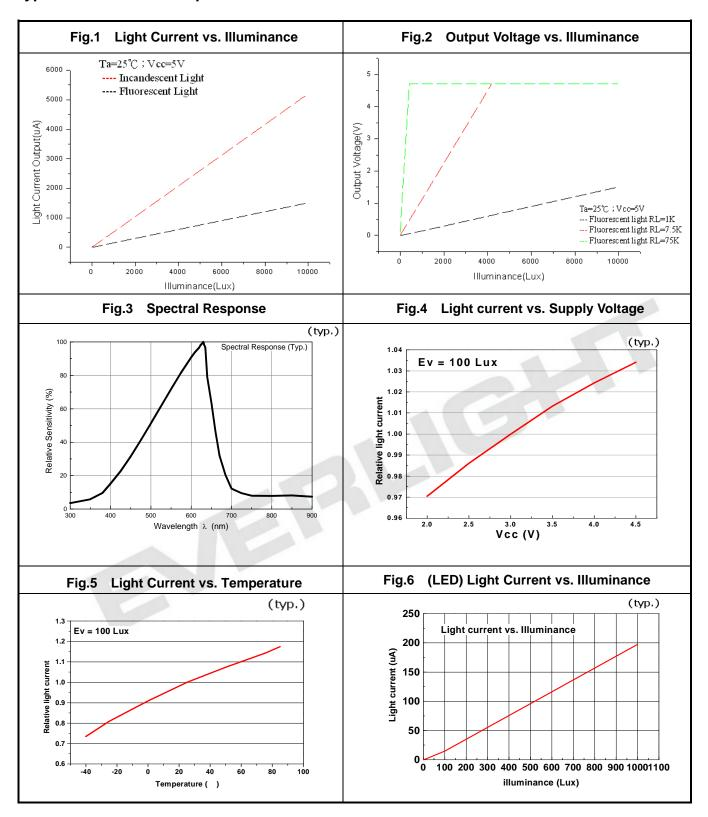
Note:

- 1. White Fluorescent light (Color Temperature = 6500K) is used as light source. However, White LED is substituted in mass production.
- 2. Illuminance by CIE standard illuminant-A / 2856K, incandescent lamp.

LifecyclePhase: Approved



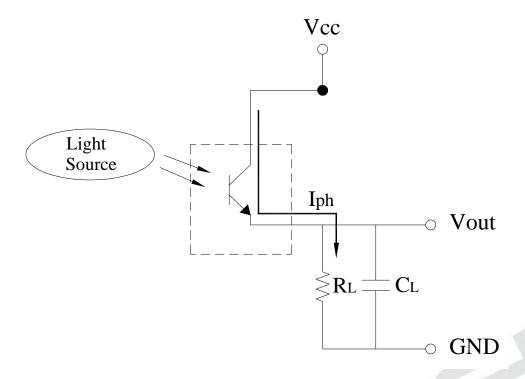
Typical Electrical and Optical Characteristics Curves



LifecyclePhase:



Converting Photocurrent to Voltage



Note:

- 1. The output voltage (Vout) is the product of photocurrent (IPH) and loading resistor (RL)
- 2. A right loading resistor shall be chosen to meet the requirement of maximum ambient light, and output saturation voltage:

$$Vout(max.) = IPH(max.) \times RL$$
 $Vout(saturation) = Vcc - 0.4V$

 $R_L \times C_L$ 0.5 (empirical data)



Recommended method of storage

Reflow Terms: JEDEC Level 4 Specification

Dry box storage is recommended as soon as the aluminum bag has been opened prevent

1. Over-current-proof

Customer must apply resistors for protection, otherwise slight voltage shift might cause big current happen. (Burned-out might happen).

2. Storage

- (1) Do not open moisture proof bag before components are ready to use.
- (2) Before opening moisture proof bag, components should be kept at 30 or less and 90%RH or less.
- (3) Components should be used within a year.
- (4) After opened moisture proof bag, components should be kept at 30 or less and 70%RH or less.
- (5) Components should be used within 72 hours after opened moisture proof bag.
- (6) If the moisture absorbent material (silica gel) has faded away or the components have exceeded the storage time, baking treatment should be performed using the following conditions. (Baking treatment: 60±5 for 24 hours)

ESD Precaution:

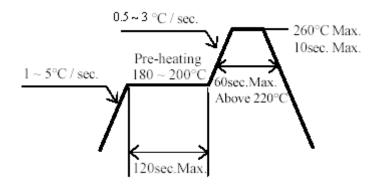
Proper storage and handing procedures should be followed to prevent ESD damage to the devices especially when they are removed from the Anti-static bag. Electro-Static Sensitive Devices warning labels are on the packing.

R

www.everlight.com



Recommended Solder Profile



Notice:

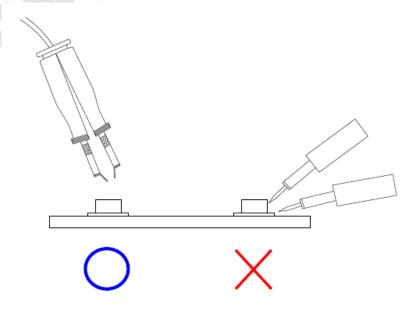
- (1) Reflow soldering should not be done more than two times.
- (2) When soldering, do not put stress on the devices during heating.
- (3) After soldering, do not warp the circuit board.

Soldering Iron

Each terminal is to go to the tip of soldering iron temperature less than 350 for 3 seconds within once in less than the soldering iron capacity 25W. Leave two seconds and more intervals, and do soldering of each terminal. Be careful because the damage of the product is often started at the time of the hand solder.

Repairing

Repair should not be done after the device have been soldered. When repairing is unavoidable, a double-head soldering iron should be used (as below figure). It should be confirmed beforehand whether the characteristics of the device will or will not be damaged by repairing.

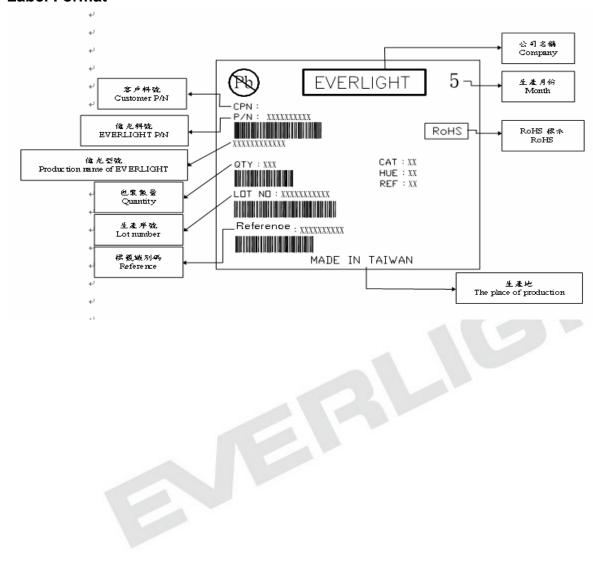




Packing Quantity Specification

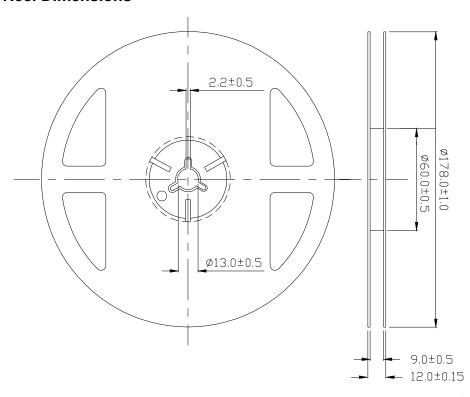
4000 PCS/ 1 Reel

Label Format





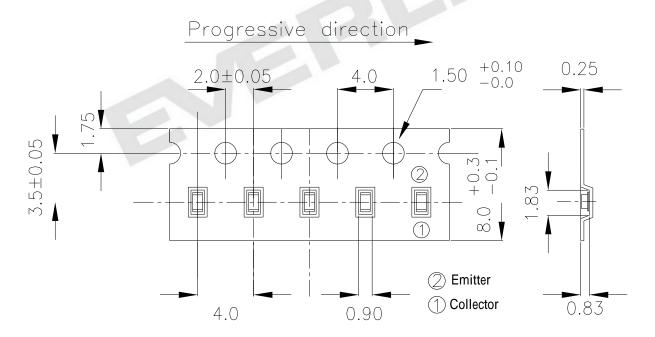
Reel Dimensions



Unit: mm

Tolerance: ±0.1mm

Tape Dimensions



Unit: mm

Tolerance: ±0.1mm



Note:

- 1. Above specification may be changed without notice. EVERLIGHT will reserve authority on material change for above specification.
- 2. When using this product, please observe the absolute maximum ratings and the instructions for using outlined in these specification sheets. EVERLIGHT assumes no responsibility for any damage resulting from use of the product which does not comply with the absolute maximum ratings and the instructions included in these specification sheets.
- 3. These specification sheets include materials protected under copyright of EVERLIGHT corporation. Please don't reproduce or cause anyone to reproduce them without EVERLIGHT's consent.



X-ON Electronics

Largest Supplier of Electrical and Electronic Components

Click to view similar products for Optical Sensor Development Tools category:

Click to view products by SparkFun manufacturer:

Other Similar products are found below:

MT9V034C12STCH-GEVB MT9V115EBKSTCH-GEVB 416015300-3 ISL29102IROZ-EVALZ MT9M021IA3XTMH-GEVB

AR1335CSSC11SMKAH3-GEVB MAXCAMOV10640# MT9M031I12STMH-GEVB TSL2581CS-DB TMD3700-DB NANOUSB2.2

ASX340AT3C00XPEDH3-GEVB AR0144ATSM20XUEAH3-GEVB AR0144CSSC00SUKAH3-GEVB AR0522SRSC09SURAH3-GEVB

AR0522SRSM09SURAH3-GEVB AR0521SR2C09SURAH3-GEVB MARS1-MAX9295A-GEVK MARS1-MAX9296B-GEVB

ISL29112IROZ-EVALZ AR0233AT2C17XUEAH3-GEVB AR0431CSSC14SMRAH3-GEVB MARS-DEMO3-MIPI-GEVB TCS3430-DB

AR0234CSSC00SUKAH3-GEVB AR0130CSSM00SPCAH-GEVB TSL2521-DB TSL2520-DB EVALZ-ADPD2212 TMD2772EVM

TMG3993EVM MIKROE-2103 TSL2672EVM 1384 MT9M114EBLSTCZDH-GEVB SEN0043 SEN0162 TMD2771EVM TMD3782EVM

TSL4531EVM 1918 AS7225 DEMO KIT SEN0097 SEN0212 SEN0228 AR0134CSSC00SUEAH3-GEVB AP0100AT2L00XUGAH3-GEVB AR0144CSSM20SUKAH3-GEVB 725-28915 EVAL-ADPD1081Z-PPG