

FILTER FAN PLUS

FPI/FPO | 8.78 X 8.78" (223 X 223 MM)



- > New air-flap outlet technology for high airflow
- > Easy mounting
- > Protection type/Environmental ratings by independent testing agencies (VDE & UL)
- > Two optional systems for optimal airflow (FPI/FPO)
- > Industry-common enclosure cut-out sizes (5 sizes)
- > Single filter mat system design

Filter fans are used to provide "cooling" by forced air-circulation in enclosures and cabinets containing eletrical/ electronic and other components. The interior temperature of an enclosure can be reduced by channelling cooler, filtered outside air into the enclosure, thus expelling hot inside air. The resulting airflow prevents formation of localized hot pockets and protects electronic components from overheating.

The Filter Fan Plus series encompasses a new air-flap technology on the air outlet side, thereby reaching an unparalleled high degree of airflow. A unique ratchet mechanism is used for easy installation. It provides safe and secure mounting while guaranteeing a tight seal. Depending on the requirements, there are two optional systems available - the FPI or the FPO system (FPI = "in", FPO = "out"). The FPI system is the more commonly known installation system, where a filter fan located in the lower part of the enclosure draws cleaner, cooler air into the enclosure (airflow direction "In"). This system consists of a filter fan and exhaust filter. On opposite, with the newer FPO system, the filter fan will be located in the upper area of the enclosure to draw warmer air out of the enclosure (airflow direction "Out"). The FPO system consists of an intake filter and exhaust filter fan. The Filter Fan Plus series has been designed for indoor use.

TECHNICAL DATA










R SYSTEM FPI



	¥
Axial fan, ball bearing	service life L10 at +104 °F (+40 °C): min. 56,000 h metal impeller
Connection	3-pole clamp for AWG 14 (2.5 mm²), clamping torque 0.8 Nm max.
Housing, hood, flaps	plastic UL 94V-O, light grey; UV light resistant according to UL 746C (f1)
Enclosure cut-out	8.78 x 8.78" (223 x 223 mm)
Mounting frame	4 built-in ratchet push levers for mounting (6 ratchet stops to accommodate for wall thicknesses Gauge 9 to 19 or 1-4 mm). Additional screw mounting possible if needed!
Filter mat	G3 acc. to DIN EN 779, average arrestance $\rm A_{\rm a}$ 84 $\%$
Filter material	synthetic mesh with progressive construction, temperature resistant to +212 °F (+100 °C), self-extinguishing class F1, moisture resistant to 100 % RH, reusable
Operating temperature	-13 to +149 °F (-25 to +65 °C)
Storage temperature	-40 to +158 °F (-40 to +70 °C)
Operating/Storage humidity	max. 75 % RH (non-condensing)
Protection type/Protection class	IP54 / I (grounded)
Environmental rating UL/NEMA	UL TYPE 12 / NEMA 12
Approvals	VDE, UL File No. E234324, EAC
Note	other voltages on request

¹ Drilling hole markings for screw mounting are indicated on mounting frame.

AIRFLOW DIRECTION "IN": FILTER FAN FPI 018

Part No.	Operating voltage	Air volume, free blowing	Air volume with exhaust filter	Current consumption (50/60 Hz)	Power consumption	Average noise level (DIN EN ISO 4871)	Mounting depth	Weight (approx.)	Filter mat
01873.0-30	AC 230 V, 50/60 Hz	179.5 cfm (305 m ³ /h)	159.5 cfm (271 m³/h)	300/340 mA	64 W	64 dB (A)	5.8" (147 mm)	5.3 lbs. (2.4 kg)	G3
01873.9-30	AC 115 V, 50/60 Hz	195.4 cfm (332 m ³ /h)	172.5 cfm (293 m ³ /h)	600/700 mA	81 W	67 dB (A)	5.8" (147 mm)	5.3 lbs. (2.4 kg)	G3

AIRFLOW DIRECTION "IN": EXHAUST FILTER FPI 118

Part No. Mounting depth		Weight (approx.)	Air outlet	
11873.0-00	1.8" (46 mm)	1.3 lbs. (0.6 kg)	air-flap outlet technology	





AIRFLOW DIRECTION "OUT": FILTER FAN FPO 018

Part No.	Operating voltage	Air volume, free blowing	Air volume with exhaust filter	Current consumption (50/60 Hz)	Power consumption	Average noise level (DIN EN ISO 4871)	Mounting depth	Weight (approx.)	Air outlet
01883.0-00	AC 230 V, 50/60 Hz	315.5 cfm (536 m ³ /h)	165.4 cfm (281 m ³ /h)	300/340 mA	64 W	65 dB (A)	3.1" (147 mm)	5.3 lbs. (2.4 kg)	air-flaps
01883.9-00	AC 115 V, 50/60 Hz	342.0 cfm (581 m ³ /h)	182.5 cfm (310 m ³ /h)	600/700 mA	81 W	68 dB (A)	3.1" (147 mm)	5.3 lbs. (2.4 kg)	air-flaps

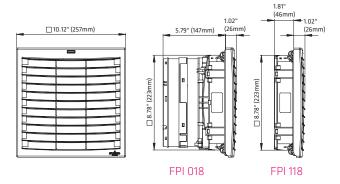
AIRFLOW DIRECTION "OUT": INTAKE FILTER FPO 118

Pa	art No.	Mounting depth	Weight (approx.)	Filter mat
1188	83.0-30	1.0" (25 mm)	1.1 lbs. (0.5 kg)	G3 acc. to DIN EN 779, average arrestance $\rm A_a$ 84 $\%$

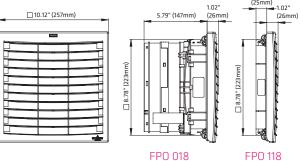
FILTER MAT FM 086

Filter class	8.46 x 8.46" (215 x 215 mm)	Average arrestance A _a	1 packing unit
G3 acc. to DIN EN 779	Part No. 08636.0-00	84 %	5 pieces

DIMENSIONED DRAWINGS









X-ON Electronics

Largest Supplier of Electrical and Electronic Components

Click to view similar products for Other Tools category:

Click to view products by Stego manufacturer:

Other Similar products are found below:

CR-05FL7--150R CR-05FL7--698K 899-2-KT46 899-5-KT46 CR-0AFL4--332K CR-12FP4--260R CRCW04021100FRT7

CRCW04021961FRT7 5800-0090 CRCW04024021FRT7 CRCW040254R9FRT7 CRCW0603102JRT5 59065-5 00-8273-RDPP 00-8729-WHPP 593033 593058 593072 593564100 593575 593591 593593 011349-000 CRCW08052740FRT1 LUC-012S070DSM LUC-018S070DSP 599-2021-3-NME 599-JJ-2021-03 00-5080-YWPP 5E4750/01-20R0-T/R LW1A-L1-GL LW1A-P1-GD LW1L-A1C10V-GL LW1L-M1C70-A 0202-0173 00-9089-RDPP 00-9300-RDPP CRCW2010331JR02 01-1003W-8/32-10 601-GP-08-KT39 601-JJ-06 601-SPB 601YSY 602-JJ-03 602SPB 602Z 603-JJ-07-FP 603-JJY-04 604J 604-JJ-05