



Isolated and non-isolated digital inputs on evaluation board based on CLT03-2Q3 self-powered current limited termination device





- 2 isolated high-side / low-side digital inputs
- 2 non-isolated high-side digital inputs
- 60 V and reverse input plugin capable
- No power supply required
- · Safety test pulse
- High EMI robustness thanks to integrated digital filter
- IEC61131-2 type 1 and type 3 compliant
- · RoHS compliant





Product summary	
evaluation board based on CLT03-2Q3 self- powered current limited termination device	STEVAL- IFP035V1
Self powered digital input current limiter	CLT03-2Q3
Application scenario	Safety PLC

Description

The STEVAL-IFP035V1 evaluation board is designed to help you evaluate circuit protection strategies for factory automation using digital-input current limiters between industrial sensor devices and processing units such as programmable logic controllers (PLC).

The board embeds two independent CLT03-2Q3 self-powered digital input current limiters, each with two isolated channels able to drive isolated opto-coupler or non-isolated LVTTL digital input terminations. These devices also feature reduced power dissipation and improved EMI robustness for safer and more reliable operation, and to allow designers to build solutions with greater I/O module density.

The board also observes other standard industry requirements such as reverse polarity operation and one-minute overvoltage tolerance, and jumpers are included to generate test pulses along any of the lines to verify normal operation.



1 Overview

The STEVAL-IFP035V1 board has four input connectors for four industrial digital sensors, such as proximity, capacitive, optical, ultrasonic, and touch sensors. Two of the inputs are intended for isolated lines with optocouplers on the outputs, while two inputs are intended for standard non-isolated outputs. Each input then feeds directly into one of the two independent channels in one of the two embedded CLT03-2Q3 current limiters.

The channels in the current limiter immediately rectify reverse polarity connections and proceed to filter and regulate the signals to deliver appropriate outputs for the isolated or non-isolated lines destined for the GPIO ports of a logic processor, such as microcontroller in a programmable logic controller (PLC).

The board also includes jumpers to allow you to send test pulses through any of the channels to verify normal operation.

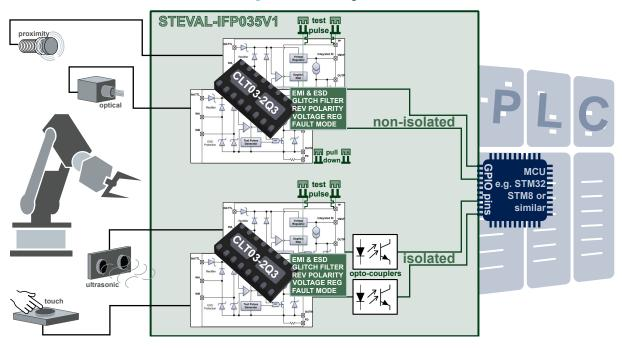


Figure 2. Block diagram

The input side of the CLT03-2Q3 current limiter is characterized by certain voltage and current ranges that delimit ON and OFF regions, as well as transition regions between these logical high and low states. The device enters Fault Mode when the input voltage exceeds 30 V.

DB3936 - Rev 1 page 2/7



Figure 3. Input operation

ON REGION

OFF REGION

ON REGION

OFF REGION

ON R

The current limiter delivers stable outputs in discrete ranges for both the isolated and non-isolated outputs, so that a downstream logic processor can reliably differentiate digital high and low logic signals from the factory automation sensor inputs.

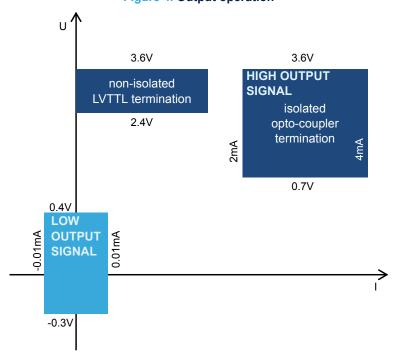


Figure 4. Output operation

RELATED LINKS

For more information on the CLT03-2Q3 current limited termination device, visit the product web folder on the ST website Visit the ST Factory Automation application page for more information on ST's range of industrial solutions

DB3936 - Rev 1 page 3/7

Page 4/

2 Schematic diagrams

PD1 $\otimes \otimes \otimes \otimes$ GND IN2 U1 GND ⇔^{TP5} ⇔^{TP4} ⇔^{TP6} IN1 GND MPT 0.5/4-2.54 ⊗^{TP2} C1 10nF/100v C5 10nF/16V C2 10nF/16V GND GND

Figure 5. STEVAL-IFP035V1 schematic - non-isolated digital output

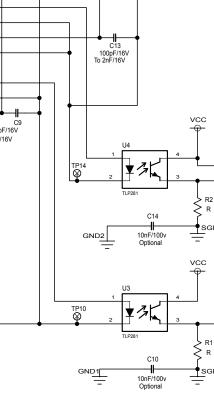


Figure 6. STEVAL-IFP035V1 schematic - isolated digital input /TP1 JP5 ∏ JP6 GND2 TP13

15 TP12 C12

14 TP11 10nF/16V GND2 $\otimes \otimes \otimes \otimes$ IN2 GND1 GND1 13 IN1 12 11 OTP9
10 TP8
9 TP7 MPT 0.5/4-2.54 C8 10nF/16V C7 10nF/100v C11 10nF/100v EP1 C9 100pF/16V To 2nF/16V CLT03-2Q3 GND1 GND1 GND2 GND2 GND1=GND2



Revision history

Table 1. Document revision history

Date	Version	Changes
27-May-2019	1	Initial release.

DB3936 - Rev 1 page 6/7



IMPORTANT NOTICE - PLEASE READ CAREFULLY

STMicroelectronics NV and its subsidiaries ("ST") reserve the right to make changes, corrections, enhancements, modifications, and improvements to ST products and/or to this document at any time without notice. Purchasers should obtain the latest relevant information on ST products before placing orders. ST products are sold pursuant to ST's terms and conditions of sale in place at the time of order acknowledgement.

Purchasers are solely responsible for the choice, selection, and use of ST products and ST assumes no liability for application assistance or the design of Purchasers' products.

No license, express or implied, to any intellectual property right is granted by ST herein.

Resale of ST products with provisions different from the information set forth herein shall void any warranty granted by ST for such product.

ST and the ST logo are trademarks of ST. For additional information about ST trademarks, please refer to www.st.com/trademarks. All other product or service names are the property of their respective owners.

Information in this document supersedes and replaces information previously supplied in any prior versions of this document.

© 2019 STMicroelectronics - All rights reserved

DB3936 - Rev 1 page 7/7

X-ON Electronics

Largest Supplier of Electrical and Electronic Components

Click to view similar products for Display Development Tools category:

Click to view products by DF Robot manufacturer:

Other Similar products are found below:

KIT 60121-3 S5U13L02P00C100 S5U13U11P00C100 4172800XX-3 TW8823-LC2-EVAL KIT 67134-3 LCD8000-43T CC-ACC-LCDW-70 TW8836-L-EVAL TW8819-NA2-CR-EVAL 121CBL02-RPK KIT 60145-3 S5U13748P00C100 DFR0413 ADM00931 3248 MIKROE-3158 MIKROE-3157 MIKROE-3159 104PW01F DLPLCR90EVM DLPLCR67EVM DLPLCR50XEVM DLPLCRC900DEVM DLPLCRC900EVM MAX20069EVKIT# LCD-16397 LCD-16398 KIT95000-3 LCD-16396 1109 MIKROE-2449 MIKROE-2453 TSC2007EVM TSC2007EVM-PDK 131 1316 1431 DEV-13628 1590 MIKROE-2269 1601 1673 1770 TPS65132BEVM UEZGUI-1788-70WVM 1947 1983 KIT 60110-3 KIT 60125-3