

# BDW93C BDW94B/BDW94C

# COMPLEMENTARY SILICON POWER DARLINGTON TRANSISTORS

- STMicroelectronics PREFERRED SALESTYPES
- COMPLEMENTARY PNP NPN DEVICES
- INTEGRATED ANTIPARALLEL
  COLLECTOR-EMITTER DIODE

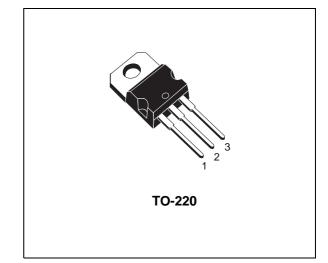
### **APPLICATIONS**

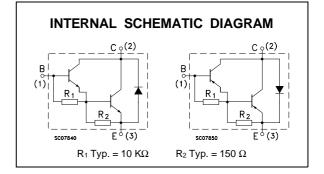
 LINEAR AND SWITCHING INDUSTRIAL EQUIPMENT

#### DESCRIPTION

The BDW93C is a silicon Epitaxial-Base NPN power transistor in monolithic Darlington configuration mounted in Jedec TO-220 plastic package. It is intented for use in power linear and switching applications.

The complementary PNP type is BDW94C. Also BDW94B is a PNP type.





### **ABSOLUTE MAXIMUM RATINGS**

Symbol	Parameter		Value		
		NPN		BDW93C	_
		PNP	BDW94B	BDW94C	
V <sub>CBO</sub>	Collector-Base Voltage ( $I_E = 0$ )		80	100	V
V <sub>CEO</sub>	Collector-Emitter Voltage $(I_B = 0)$		80	100	V
Ιc	Collector Current		12		Α
I <sub>CM</sub>	Collector Peak Current		15		Α
Ι <sub>Β</sub>	Base Current		0.2		Α
Ptot	Total Dissipation at $T_c \le 25$ °C		80		W
T <sub>stg</sub>	Storage Temperature		-65 to 150		°C
Tj	Max. Operating Junction Temperature		150		°C

For PNP types voltage and current values are negative.

## THERMAL DATA

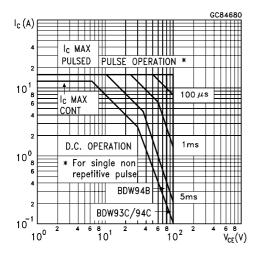
Rthj-case Thermal Resistance Junction-case	1.56	°C/W
--	------	------

## **ELECTRICAL CHARACTERISTICS** ( $T_{case} = 25 \ ^{\circ}C$ unless otherwise specified)

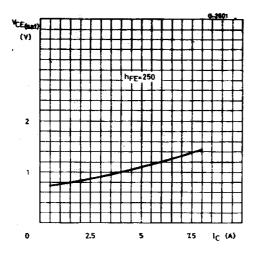
Symbol	Parameter	Test Con	Min.	Тур.	Max.	Unit	
I <sub>СВО</sub>	Collector Cut-off Current (I <sub>E</sub> = 0)	for <b>BDW94B</b> for <b>BDW93C/94C</b> $T_{case} = 150 \ ^{\circ}C$ for <b>BDW94B</b> for <b>BDW93C/94C</b>	$V_{CB} = 80 V$ $V_{CB} = 100 V$ $V_{CB} = 80 V$ $V_{CB} = 100 V$			100 100 5 5	μΑ μΑ mA mA
I <sub>CEO</sub>	Collector Cut-off Current ( $I_B = 0$ )	for BDW94B for BDW93C/94C	V <sub>CE</sub> = 80 V V <sub>CE</sub> = 100 V			1 1	mA mA
I <sub>EBO</sub>	Emitter Cut-off Current $(I_{C} = 0)$	V <sub>EB</sub> = 5 V				2	mA
V <sub>CEO(sus)</sub> *	Collector-Emitter Sustaining Voltage (I <sub>B</sub> = 0)	I <sub>C</sub> = 100 mA for <b>BDW94B</b> for <b>BDW93C/94C</b>		80 100			V V
V <sub>CE(sat)</sub> *	Collector-Emitter Saturation Voltage	I <sub>C</sub> = 5 A I <sub>C</sub> = 10 A	I <sub>B</sub> = 20 mA I <sub>B</sub> = 100 mA			2 3	V V
V <sub>BE(sat)</sub> *	Base-Emitter Saturation Voltage	I <sub>C</sub> = 5 A I <sub>C</sub> = 10 A	I <sub>B</sub> = 20 mA I <sub>B</sub> = 100 mA			2.5 4	V V
h <sub>FE</sub> *	DC Current Gain	$I_{C} = 3 A$ $I_{C} = 5 A$ $I_{C} = 10 A$	V <sub>CE</sub> = 3 V V <sub>CE</sub> = 3 V V <sub>CE</sub> = 3 V	1000 750 100		20K	
V <sub>F</sub> *	Parallel-diode Forward Voltage	I <sub>F</sub> = 5 A I <sub>F</sub> = 10 A			1.3 1.8	2 4	V V
h <sub>fe</sub>	Small Signal Current Gain	I <sub>C</sub> = 1 A f = 1 MHz	V <sub>CE</sub> = 10 V	20			

\* Pulsed: Pulse duration =  $300 \ \mu$ s, duty cycle 1.5 % For PNP types voltage and current values are negative.

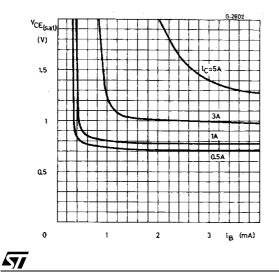
### Safe Operating Area



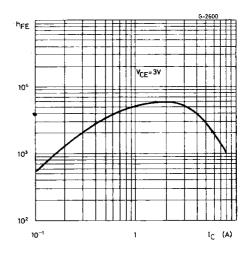
Collector Emitter Saturation Voltage (NPN types)



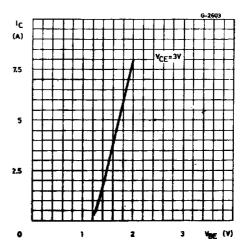
Collector Emitter Saturation Voltage (NPN types)



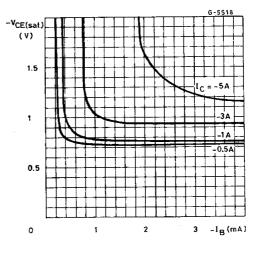
DC Current Gain (NPN types)



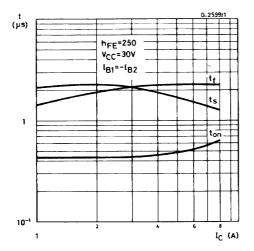
DC Transconductance (NPN types)



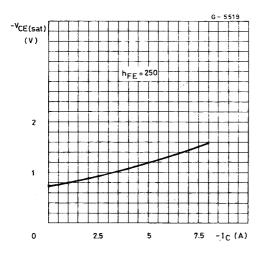
Collector Emitter Saturation Voltage (PNP types)



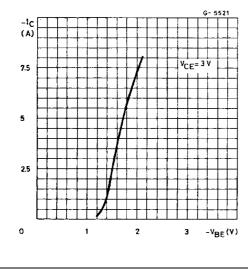
Saturated Switching Characteristics (NPN types)



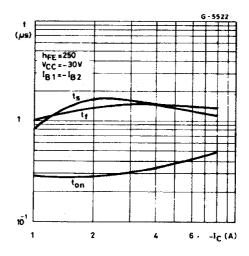
Collector Emitter Saturation Voltage (PNP types)

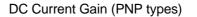


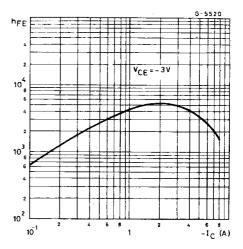
DC Transconductance (PNP types)



Saturated Switching Characteristics (PNP types)





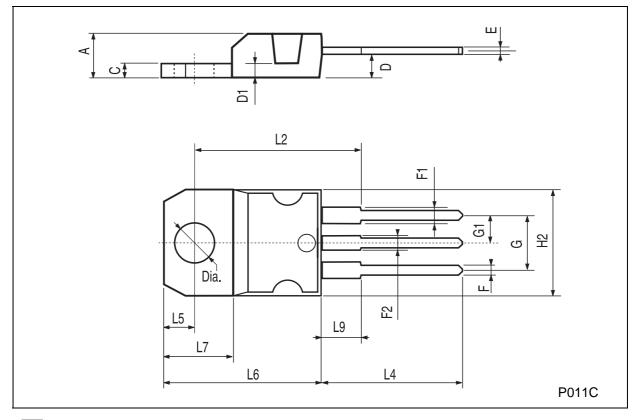


57

4/6

DIM.	mm			inch			
DIN.	MIN.	TYP.	MAX.	MIN.	TYP.	MAX.	
А	4.40		4.60	0.173		0.181	
С	1.23		1.32	0.048		0.051	
D	2.40		2.72	0.094		0.107	
D1		1.27			0.050		
E	0.49		0.70	0.019		0.027	
F	0.61		0.88	0.024		0.034	
F1	1.14		1.70	0.044		0.067	
F2	1.14		1.70	0.044		0.067	
G	4.95		5.15	0.194		0.203	
G1	2.4		2.7	0.094		0.106	
H2	10.0		10.40	0.393		0.409	
L2		16.4			0.645		
L4	13.0		14.0	0.511		0.551	
L5	2.65		2.95	0.104		0.116	
L6	15.25		15.75	0.600		0.620	
L7	6.2		6.6	0.244		0.260	
L9	3.5		3.93	0.137		0.154	
DIA.	3.75		3.85	0.147		0.151	

# TO-220 MECHANICAL DATA



5/6

Information furnished is believed to be accurate and reliable. However, STMicroelectronics assumes no responsibility for the consequences of use of such information nor for any infringement of patents or other rights of third parties which may result from its use. No license is granted by implication or otherwise under any patent or patent rights of STMicroelectronics. Specification mentioned in this publication are subject to change without notice. This publication supersedes and replaces all information previously supplied. STMicroelectronics are not authorized for use as critical components in life support devices or systems without express written approval of STMicroelectronics. The ST logo is a trademark of STMicroelectronics

© 1999 STMicroelectronics - Printed in Italy - All Rights Reserved

STMicroelectronics GROUP OF COMPANIES

Australia - Brazil - China - Finland - France - Germany - Hong Kong - India - Italy - Japan - Malaysia - Malta - Morocco -Singapore - Spain - Sweden - Switzerland - United Kingdom - U.S.A.

http://www.st.com

57

# **X-ON Electronics**

Largest Supplier of Electrical and Electronic Components

Click to view similar products for Darlington Transistors category:

Click to view products by STMicroelectronics manufacturer:

Other Similar products are found below :

NJVMJD128T4G 281287X BDV64B NJVMJD117T4G LB1205-L-E 2N6053 MPSA14 TIP140 MPSA13 TIP127L-BP 2N6383 ULN2003ACM/TR 2N7371 2N6283 2N6058 2N6059 2N6051 MJ2501 MJ3001 2SB1560 2SB852KT146B 2SD2560 TIP112TU BCV27 MMBTA13-TP MMSTA28T146 NTE2557 NJVNJD35N04T4G MPSA29-D26Z FJB102TM BSP61H6327XTSA1 BU941ZPFI 2SB1316TL NTE2350 NTE245 NTE246 NTE2649 NTE46 NTE98 ULN2003ADR2G NTE2344 NTE2349 NTE2405 NTE243 NTE244 NTE247 NTE248 NTE249 NTE253 NTE261