

SMP-0SCMC

Trisil[™] for telecommunication equipment protection

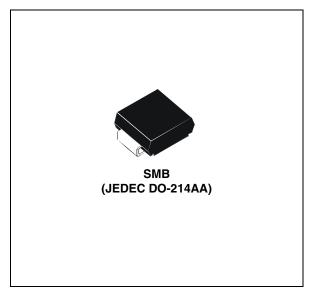
Datasheet - production data

Features

- Bidirectional crowbar protection
- Repetitive peak pulse current (T 40 °C to 195 °C)
 - $(T_{amb} 40 \degree C \text{ to } + 85 \degree C)$
 - I_{PP} = 100 A (10/1000 µs)
 - I_{PP} = 200 A (5/310 µs)
- I_{PP} = 500 A (2/10 µs)
 Breakdown voltage: from 72 V to 310 V
- Operating T_i max: 150 °C
- Micro capacitance technology
- JEDEC registered package outline

Complies with the following standards

- Telcordia GR-1089
- ITU-T K20/21/45 enhanced level
- TIA-968
- YD/T 950 / 993 / 1082
- IEC 61000-4-5
- IEC 61000-4-2 level 4
- ±15 kV (air discharge)
 - ±8 kV (contact discharge)
- MIL STD 883H Method 3015-8 Class 3B
- Resin meets UL 94, V0
- MIL-STD-750, method 2026 soldererabilty
- EIA STD RS-481 and IEC 60286-3 packing
- IPC 7531 footprint
- UL497B recognized, UL file E136224



Description

The devices in the SMP-0SCMC series are micro capacitance Trisils designed to protect broadband telecommunication equipment such as DSL modems, subscriber gateways and DSLAMs from lightning surges and power faults.

Trisils are not subject to aging and provide a failsafe mode in short circuit for a better protection. They are used to help equipment to meet main standards such as UL60950, IEC950 / CSA C22.2and UL1459.

The SMP-0SCMC series is packaged in SMB.

TM: Trisil is a trademark of STMicroelectronics

Doc ID 022779 Rev 1

This is information on a product in full production.

1 Characteristics

Table 1. Absolute ratings (-40 °C < T_{amb} < 85 °C) for repetitive peak pulse current I_{PP}

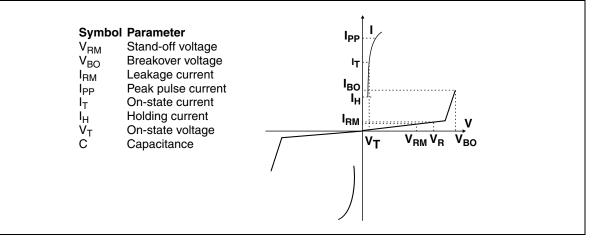
Voltage pulse	0.5/700	2/10	1.2/50	10/160	10/560	9/720	10/360	10/1000	10/700	μs
Current pulse	0.2/310	2/10	8/20	10/160	10/560	5/320	10/360	10/1000	5/310	μs
I _{PP}	100	500	400	200	150	200	175	100	200	А

Table 2.Absolute ratings (T_{amb} = 25 °C) for other parameters

Symbol	Parameter	Value	Unit	
		t = 10 ms t = 0.2 s	61 18	
I _{TSM}	Non repetitive surge peak on-state current (sinusoidal) ⁽¹⁾	$t = 0.2 \ s$ $t = 1 \ s$	9	А
		t = 2 s	7	
		t = 15 mn	4	
T _{stg}	Storage temperature range	-55 to 150	°C	
Тј	Operating junction temperature range	-40 to 150	°C	
TL	Maximum lead temperature for soldering during 10 s.	260	°C	

1. In fail safe mode, the device acts as a short circuit.

Figure 1. Electrical characteristics - definitions (T_{amb} = 25 °C)





	I _{RM} max	a @ V _{RM}	V _{BR}	V _{BO}	I _H	V _T @ 2.2 A	C @ 2 V	C @ 50 V	α Τ⁽¹⁾
Order code	Max.		Тур.	Max.	Min.	Max.	Max.	Max.	
	μΑ	v	v	v	mA	v	pF	pF	10 ⁻⁴ /°C
SMP0720SCMC	5	65	72	88	150	3	80	45	9
SMP0900SCMC	5	75	90	98	150	3	80	45	9.1
SMP1100SCMC	5	90	110	130	150	3	75	40	9.3
SMP1300SCMC	5	120	130	160	150	3	75	40	9.5
SMP1500SCMC	5	140	150	180	150	3	75	40	9.7
SMP1800SCMC	5	170	180	220	150	3	70	35	9.9
SMP2100SCMC	5	180	210	240	150	3	45	25	10.2
SMP2300SCMC	5	190	230	260	150	3	45	25	10.3
SMP2600SCMC	5	220	260	300	150	3	40	20	10.6
SMP3100SCMC	5	275	310	350	150	3	40	20	11

Table 3. Electrical characteristics - values ($T_{amb} = 25 \ ^{\circ}C$)

1. For V_{BR} versus junction temperature, use the following formula: V_{BR} @ T_J = V_{BR} @ 25 °C x (1 + α T x (T_J - 25))

Figure 2. Pulse waveform

Figure 3. Non repetitive surge peak on-state current versus overload duration

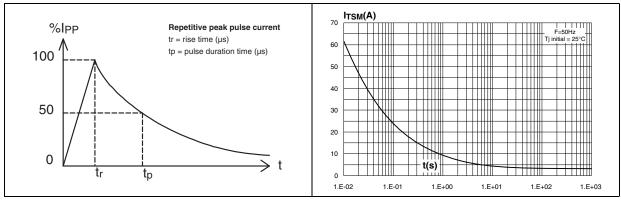
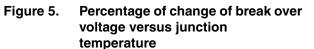




Figure 4. Relative variation of holding current versus junction temperature



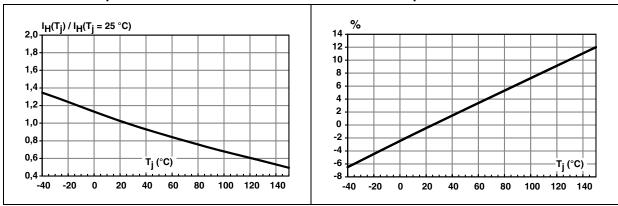
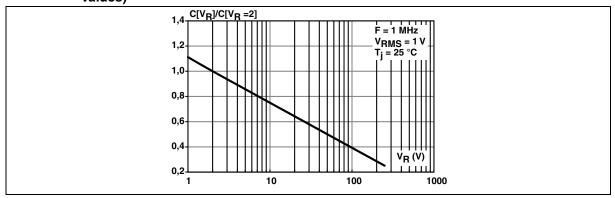


Figure 6. Relative variation of junction capacitance versus reverse applied voltage (typical values)



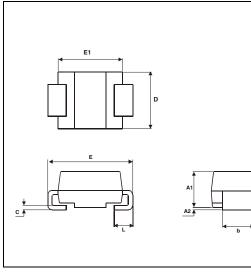


2 Package information

- Epoxy meets UL94, V0
- Lead-free package

In order to meet environmental requirements, ST offers these devices in different grades of ECOPACK[®] packages, depending on their level of environmental compliance. ECOPACK[®] specifications, grade definitions and product status are available at: <u>www.st.com</u>. ECOPACK[®] is an ST trademark.

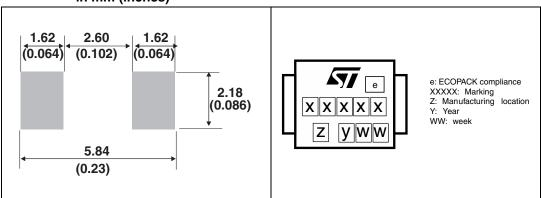
Table 4. SMB dimensions



	Dimensions							
Ref.	Millin	neters	Inches					
	Min.	Max.	Min.	Max.				
A1	1.90	2.45	0.075	0.096				
A2	0.05	0.20	0.002	0.008				
b	1.95	2.20	0.077	0.087				
с	0.15	0.40	0.006	0.016				
Е	5.10	5.60	0.201	0.220				
E1	4.05	4.60	0.159	0.181				
D	3.30	3.95	0.130	0.156				
L	0.75	1.50	0.030	0.059				

Figure 7. Footprint dimensions in mm (inches)

Figure 8. Marking layout



3 Ordering information

Table 5.Ordering information

Order code	Marking	Package	Weight	Base qty	Delivery mode
SMP0720SCMC	P07CM				
SMP0900SCMC	P09CM				
SMP1100SCMC	P11CM				
SMP1300SCMC	P13CM				
SMP1500SCMC	P15CM	SMB	09 mg	2500	Tapa and roal
SMP1800SCMC	P18CM	SIVID	98 mg	2500	Tape and reel
SMP2100SCMC	P21CM				
SMP2300SCMC	P23CM				
SMP2600SCMC	P26CM				
SMP3100SCMC	P31CM				

4 Revision history

Table 6.Document revision history

Date	Revision	Changes
17-Jan-2013	1	Initial version.



Please Read Carefully:

Information in this document is provided solely in connection with ST products. STMicroelectronics NV and its subsidiaries ("ST") reserve the right to make changes, corrections, modifications or improvements, to this document, and the products and services described herein at any time, without notice.

All ST products are sold pursuant to ST's terms and conditions of sale.

Purchasers are solely responsible for the choice, selection and use of the ST products and services described herein, and ST assumes no liability whatsoever relating to the choice, selection or use of the ST products and services described herein.

No license, express or implied, by estoppel or otherwise, to any intellectual property rights is granted under this document. If any part of this document refers to any third party products or services it shall not be deemed a license grant by ST for the use of such third party products or services, or any intellectual property contained therein or considered as a warranty covering the use in any manner whatsoever of such third party products or services or any intellectual property contained therein.

UNLESS OTHERWISE SET FORTH IN ST'S TERMS AND CONDITIONS OF SALE ST DISCLAIMS ANY EXPRESS OR IMPLIED WARRANTY WITH RESPECT TO THE USE AND/OR SALE OF ST PRODUCTS INCLUDING WITHOUT LIMITATION IMPLIED WARRANTIES OF MERCHANTABILITY, FITNESS FOR A PARTICULAR PURPOSE (AND THEIR EQUIVALENTS UNDER THE LAWS OF ANY JURISDICTION), OR INFRINGEMENT OF ANY PATENT, COPYRIGHT OR OTHER INTELLECTUAL PROPERTY RIGHT.

UNLESS EXPRESSLY APPROVED IN WRITING BY TWO AUTHORIZED ST REPRESENTATIVES, ST PRODUCTS ARE NOT RECOMMENDED, AUTHORIZED OR WARRANTED FOR USE IN MILITARY, AIR CRAFT, SPACE, LIFE SAVING, OR LIFE SUSTAINING APPLICATIONS, NOR IN PRODUCTS OR SYSTEMS WHERE FAILURE OR MALFUNCTION MAY RESULT IN PERSONAL INJURY, DEATH, OR SEVERE PROPERTY OR ENVIRONMENTAL DAMAGE. ST PRODUCTS WHICH ARE NOT SPECIFIED AS "AUTOMOTIVE GRADE" MAY ONLY BE USED IN AUTOMOTIVE APPLICATIONS AT USER'S OWN RISK.

Resale of ST products with provisions different from the statements and/or technical features set forth in this document shall immediately void any warranty granted by ST for the ST product or service described herein and shall not create or extend in any manner whatsoever, any liability of ST.

ST and the ST logo are trademarks or registered trademarks of ST in various countries.

Information in this document supersedes and replaces all information previously supplied.

The ST logo is a registered trademark of STMicroelectronics. All other names are the property of their respective owners.

© 2013 STMicroelectronics - All rights reserved

STMicroelectronics group of companies

Australia - Belgium - Brazil - Canada - China - Czech Republic - Finland - France - Germany - Hong Kong - India - Israel - Italy - Japan -Malaysia - Malta - Morocco - Philippines - Singapore - Spain - Sweden - Switzerland - United Kingdom - United States of America

www.st.com



Doc ID 022779 Rev 1

X-ON Electronics

Largest Supplier of Electrical and Electronic Components

Click to view similar products for Surge Suppressors category:

Click to view products by STMicroelectronics manufacturer:

Other Similar products are found below :

 GUS1
 GUS12
 BSPM1A600D600LVR
 2800521
 29-2053
 GUS11
 GUS2
 GUS3
 GUS4
 30460
 SRA64C060X
 PC642C015
 1810-15-A3

 2713175
 4B06B-EC1-150LF
 SRA6LC
 BPMA75D100LV
 CX06M
 CCTV1
 GUS13
 GUS4
 GUS5
 GUS6
 VAL-MS
 320/3+0-FM
 VAL-US

 120/40/1+1-FM
 VAL-US-120/65/1+1-FM
 VAL-US-480D/30/3+0-FM
 VAL-US-120/40/1+0-FM
 STCHSP121BT1RU
 LP-BFDN-CW
 LP

 STRL-NFF
 LP-STRL-DFF
 GUS22
 0804111
 5053609
 5053201
 SPD2-150-1P0
 6720005416
 6720005417
 1-2191595-2

 STC-CAT6-P0E-I
 SPD2-350-1P0
 FLT-CP-350-ST
 TTC-6P-3-HF-F-M-12DC-UT-I
 SMTPA200
 2800989
 2906776
 2906840