

High voltage NPN Darlington transistor for ignition coil

Features

- High voltage special Darlington structure
- Very rugged bipolar technology
- High DC current gain

Application

High ruggedness electronic ignition for small engines

Description

The device is a high voltage NPN transistor in monolithic special Darlington configuration designed for applications such as electronic ignition for small engines (scooters, lawnmowers, chainsaws).

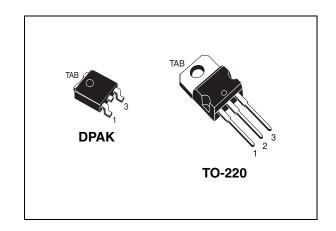


Figure 1. Internal schematic diagram

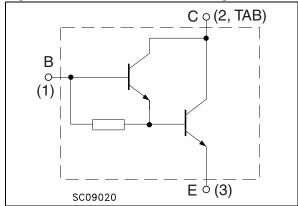


Table 1. Device summary

Order code	Marking	Packages	Packaging
ST901T	901T	TO-220	Tube
STD901T	D901T	DPAK	Tape and reel

Contents ST901T, STD901T

Contents

1	Electrical ratings 3
2	Electrical characteristics 4
	2.1 Electrical characteristics (curves)
3	Package mechanical data 6
4	Revision history11

ST901T, STD901T Electrical ratings

1 Electrical ratings

Table 2. Absolute maximum ratings

Symbol	Parameter	Value	Unit
V _{CES}	Collector-emitter voltage (V _{BE} = 0)	500	V
V _{CEO}	Collector-emitter voltage (I _B = 0)	350	V
V _{EBO}	Emitter-base voltage $(I_C = 0)$	5	V
I _C	Collector current	4	Α
I _{CM}	Collector peak current (tp < 5 ms)	8	Α
I _B	Base current	0.5	Α
I _{BM}	Base peak current (tp < 5 ms)	2.5	Α
P _{tot}	Total dissipation at T _C = 25 °C for ST901T	100	W
P _{tot}	Total dissipation at T _C = 25 °C for STD901T	35	W
T _{stg}	Storage temperature	-65 to 150	°C
TJ	Max. operating junction temperature	150	°C

Table 3. Thermal data

Symbol	Parameter	Value	Unit
R _{thj-case}	Thermal resistance junction-case max for ST901T	1.25	°C/W
R _{thj-case}	R _{thj-case} Thermal resistance junction-case max for STD901T		°C/W

Electrical characteristics ST901T, STD901T

2 Electrical characteristics

 $(T_{case} = 25^{\circ}C \text{ unless otherwise specified}).$

Table 4. Electrical characteristics

Symbol	Parameter	Test conditions	Min.	Тур.	Max.	Unit
I _{CES}	Collector cut-off current $(I_E = 0)$	V _{CE} = 500 V V _{CE} = 500 V T _{case} =125 °C			100 500	μ Α μ Α
I _{CEO}	Collector cut-off current (I _B = 0)	V _{CE} = 350 V V _{CE} = 350 V T _{case} = 125 °C			100 500	μ Α μ Α
I _{EBO}	Emitter cut-off current (I _C = 0)	V _{EB} = 5 V			10	μΑ
V _{CEO(sus)} ⁽¹⁾	Collector-emitter sustaining voltage (I _B = 0)	I _C = 10 mA	350			V
V _{CE(sat)} ⁽¹⁾	Collector-emitter saturation voltage	$I_C = 2 \text{ A}$ $I_B = 20 \text{ mA}$			2	V
V _{BE(sat)} ⁽¹⁾	Base-emitter saturation voltage	I _C = 2 A I _B = 20 mA			1.8	V
h _{FE}	DC current gain	$\begin{aligned} I_{C} &= 2 \text{ A} & V_{CE} &= 2 \text{ V} \\ I_{C} &= 4 \text{ A} & V_{CE} &= 2 \text{ V} \end{aligned}$	1800 500		3800	
	Functional test	V _{CC} = 24 V V _{clamp} = 350 V L = 4 mH	4			Α
t _s	Inductive load storage time fall time	$V_{CC} = 12 \text{ V}$ L = 4 mH $I_{C} = 2 \text{ A}$ $V_{clamp} = 250 \text{ V}$ $I_{B(on)} = 20 \text{ mA}$ $V_{BE(off)} = -3 \text{ V}$		15 1.5		μs μs

^{1.} Pulse test: pulse duration $\leq 300~\mu s,$ duty cycle $\leq 2~\%$

2.1 Electrical characteristics (curves)

Figure 2. Collector-emitter saturation Figure 3. Base-emitter saturation voltage ($h_{FE} = 100$) voltage ($h_{FE} = 100$)

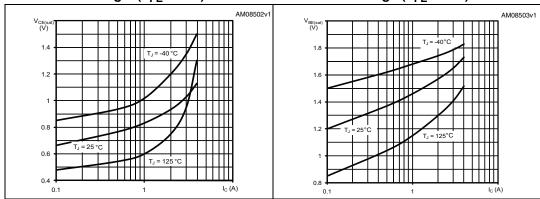
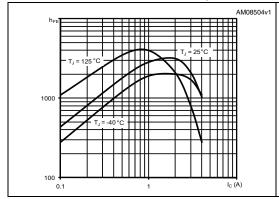
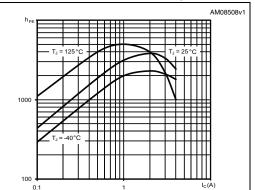


Figure 4. DC current gain ($V_{CE} = 2 V$) Figure 5. DC current gain ($V_{CE} = 5 V$)





6/12

3 Package mechanical data

In order to meet environmental requirements, ST offers these devices in different grades of ECOPACK® packages, depending on their level of environmental compliance. ECOPACK® specifications, grade definitions and product status are available at: www.st.com. ECOPACK is an ST trademark.

Doc ID 4510 Rev 5

Table 5. TO-220 type A mechanical data

Dim		mm	
Dim.	Min.	Тур.	Max.
Α	4.40		4.60
b	0.61		0.88
b1	1.14		1.70
С	0.48		0.70
D	15.25		15.75
D1		1.27	
E	10		10.40
е	2.40		2.70
e1	4.95		5.15
F	1.23		1.32
H1	6.20		6.60
J1	2.40		2.72
L	13		14
L1	3.50		3.93
L20		16.40	
L30		28.90	
ØP	3.75		3.85
Q	2.65		2.95

b1(X3) — b (X3)

0015988_hypeA_Rev_S

Figure 6. TO-220 type A drawing

Table 6. DPAK (TO-252) mechanical data

Dim.	mm			
	Min.	Тур.	Max.	
А	2.20		2.40	
A1	0.90		1.10	
A2	0.03		0.23	
b	0.64		0.90	
b4	5.20		5.40	
С	0.45		0.60	
c2	0.48		0.60	
D	6.00		6.20	
D1		5.10		
E	6.40		6.60	
E1		4.70		
е		2.28		
e1	4.40		4.60	
Н	9.35		10.10	
L	1			
L1		2.80		
L2		0.80		
L4	0.60		1	
R		0.20		
V2	0°		8°	

THERMAL PAD

C

GAUGE PLANE

C

O068772_G

Figure 7. TO-252 (DPAK) drawings

10/12 Doc ID 4510 Rev 5

ST901T, STD901T Revision history

4 Revision history

Table 7. Document revision history

Date	Revision	Changes
14-Oct-2004	1	First release.
15-Jan-2005	2	DC current gain range has been modified.
25-Feb-2005	3	Added four drawings on page 3.
13-Oct-2005	4	Updated package mechanical data
11-Feb-2011	5	Inserted new order code STD901T

Please Read Carefully:

Information in this document is provided solely in connection with ST products. STMicroelectronics NV and its subsidiaries ("ST") reserve the right to make changes, corrections, modifications or improvements, to this document, and the products and services described herein at any time, without notice.

All ST products are sold pursuant to ST's terms and conditions of sale.

Purchasers are solely responsible for the choice, selection and use of the ST products and services described herein, and ST assumes no liability whatsoever relating to the choice, selection or use of the ST products and services described herein.

No license, express or implied, by estoppel or otherwise, to any intellectual property rights is granted under this document. If any part of this document refers to any third party products or services it shall not be deemed a license grant by ST for the use of such third party products or services, or any intellectual property contained therein or considered as a warranty covering the use in any manner whatsoever of such third party products or services or any intellectual property contained therein.

UNLESS OTHERWISE SET FORTH IN ST'S TERMS AND CONDITIONS OF SALE ST DISCLAIMS ANY EXPRESS OR IMPLIED WARRANTY WITH RESPECT TO THE USE AND/OR SALE OF ST PRODUCTS INCLUDING WITHOUT LIMITATION IMPLIED WARRANTIES OF MERCHANTABILITY, FITNESS FOR A PARTICULAR PURPOSE (AND THEIR EQUIVALENTS UNDER THE LAWS OF ANY JURISDICTION), OR INFRINGEMENT OF ANY PATENT, COPYRIGHT OR OTHER INTELLECTUAL PROPERTY RIGHT.

UNLESS EXPRESSLY APPROVED IN WRITING BY AN AUTHORIZED ST REPRESENTATIVE, ST PRODUCTS ARE NOT RECOMMENDED, AUTHORIZED OR WARRANTED FOR USE IN MILITARY, AIR CRAFT, SPACE, LIFE SAVING, OR LIFE SUSTAINING APPLICATIONS, NOR IN PRODUCTS OR SYSTEMS WHERE FAILURE OR MALFUNCTION MAY RESULT IN PERSONAL INJURY, DEATH, OR SEVERE PROPERTY OR ENVIRONMENTAL DAMAGE. ST PRODUCTS WHICH ARE NOT SPECIFIED AS "AUTOMOTIVE GRADE" MAY ONLY BE USED IN AUTOMOTIVE APPLICATIONS AT USER'S OWN RISK.

Resale of ST products with provisions different from the statements and/or technical features set forth in this document shall immediately void any warranty granted by ST for the ST product or service described herein and shall not create or extend in any manner whatsoever, any liability of ST.

ST and the ST logo are trademarks or registered trademarks of ST in various countries.

Information in this document supersedes and replaces all information previously supplied.

The ST logo is a registered trademark of STMicroelectronics. All other names are the property of their respective owners.

© 2011 STMicroelectronics - All rights reserved

STMicroelectronics group of companies

Australia - Belgium - Brazil - Canada - China - Czech Republic - Finland - France - Germany - Hong Kong - India - Israel - Italy - Japan -Malaysia - Malta - Morocco - Philippines - Singapore - Spain - Sweden - Switzerland - United Kingdom - United States of America

www.st.com

12/12 Doc ID 4510 Rev 5



X-ON Electronics

Largest Supplier of Electrical and Electronic Components

Click to view similar products for Darlington Transistors category:

Click to view products by STMicroelectronics manufacturer:

Other Similar products are found below:

NJVMJD128T4G 281287X BDV64B NJVMJD117T4G LB1205-L-E 2N6053 MPSA14 TIP140 MPSA13 TIP127L-BP 2N6383

ULN2003ACM/TR 2N7371 2N6058 2N6051 MJ2501 MJ3001 2SB1560 2SB852KT146B 2SD2560 TIP112TU BCV27 MMBTA13-TP

MMSTA28T146 NTE2557 NJVNJD35N04T4G MPSA29-D26Z FJB102TM BCV46E6327HTSA1 BSP61H6327XTSA1 BU941ZPFI

NTE2350 NTE245 NTE246 NTE2649 NTE46 NTE98 ULN2003ADR2G NTE2344 NTE2349 NTE2405 NTE243 NTE244 NTE247

NTE248 NTE249 NTE253 NTE2548 NTE261 NTE262