

## **STPS20M60**

### Power Schottky rectifier

#### **Features**

- High current capability
- Avalanche rated
- Low forward voltage drop
- High frequency operation

#### **Description**

The STPS20M60D is a single diode Schottky rectifier, suited for high frequency switch mode power supply.

Packaged in TO-220AC, this device is intended to be used in notebook, game station and desktop adapters, providing in these applications a good efficiency at both low and high load.

Table 1. Device summary

Symbol	Value
I <sub>F(AV)</sub>	20 A
V <sub>RRM</sub>	60 V
V <sub>F</sub> (typ)	0.37 V
T <sub>j</sub> (max)	150 °C

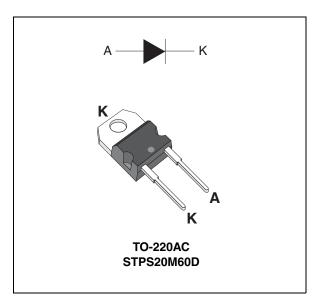
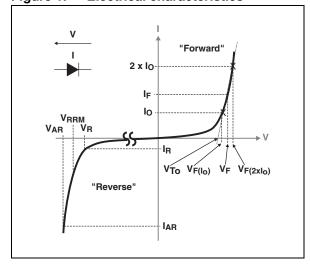


Figure 1. Electrical characteristics<sup>(a)</sup>



a.  $V_{ARM}$  and  $I_{ARM}$  must respect the reverse safe operating area defined in *Figure 11*.  $V_{AR}$  and  $I_{AR}$  are pulse measurements ( $t_p < 1 \mu s$ ).  $V_R$ ,  $I_R$ ,  $V_{RRM}$  and  $V_F$ , are static characteristics

Characteristics STPS20M60

#### 1 Characteristics

Table 2. Absolute ratings (limiting values, at  $T_{amb}$  = 25 °C unless otherwise specified)

Symbol		Value	Unit		
$V_{RRM}$	Repetitive peak reverse volt	Repetitive peak reverse voltage			V
I <sub>F(RMS)</sub>	Forward rms current			60	Α
I <sub>F(AV)</sub>	Average forward current, $\delta$ :	= 0.5	T <sub>c</sub> = 135 °C	20	Α
I <sub>FSM</sub>	Surge non repetitive forward	urge non repetitive forward current		400	Α
P <sub>ARM</sub> <sup>(1)</sup>	Repetitive peak avalanche	oower	$T_j = 25  ^{\circ}\text{C},  t_p = 1  \mu\text{s}$	26400	W
V <sub>ARM</sub> <sup>(2)</sup>	Maximum repetitive peak avalanche voltage	$t_p < 1 \ \mu s, T_j < 1$	80	٧	
V <sub>ASM</sub> <sup>(2)</sup>	Maximum repetitive peak avalanche voltage	$t_p < 1 \ \mu s, T_j < 1$	80	V	
T <sub>stg</sub>	Storage temperature range	range			°C
T <sub>j</sub>	Maximum operating junction temperature <sup>(3)</sup>			150	°C

For temperature or pulse time duration deratings, please refer to Figure 4 and 5. More details regarding the
avalanche energy measurements and diode validation in the avalanche are provided in the application
notes AN1768 and AN2025.

Table 3. Thermal parameters

	Symbol	Parameter	Value	Unit
Ī	R <sub>th(j-c)</sub>	Junction to case	1.0	°C/W

<sup>2.</sup> See Figure 11

<sup>3.</sup>  $\frac{dPtot}{dTj} < \frac{1}{Rth(j-a)}$  condition to avoid thermal runaway for a diode on its own heatsink

STPS20M60 Characteristics

Table 4.	Static electrical characteristics	
Table 4.	Sianc electrical characteristics	•

Symbol	Parameter	Test conditions		Min.	Тур.	Max.	Unit	
I <sub>R</sub> <sup>(1)</sup>	Reverse leakage current	T <sub>j</sub> = 25 °C	V - V	-	30	125	μΑ	
'R	Tieverse leakage current	T <sub>j</sub> = 125 °C	$T_j = 125 ^{\circ}\text{C}$	$V_R = V_{RRM}$	-	20	75	mA
V <sub>F</sub> <sup>(2)</sup>	Forward voltage drop	T <sub>j</sub> = 25 °C	I <sub>F</sub> = 10 A	-	0.470	0.505	V	
		T <sub>j</sub> = 125 °C		-	0.370	0.415		
		T <sub>j</sub> = 25 °C	I <sub>F</sub> = 20 A	-	0.530	0.580		
		T <sub>j</sub> = 125 °C		-	0.460	0.530		

- 1. Pulse test:  $t_p = 5$  ms,  $\delta < 2\%$
- 2. Pulse test:  $t_p = 380 \mu s$ ,  $\delta < 2\%$

To evaluate the conduction losses use the following equation:  $P = 0.385 \text{ x } I_{F(AV)} + 0.0073 \text{ x } I_F^2_{(RMS)}$ 

Figure 2. Average forward power dissipation Figure 3. Average forward current versus versus average forward current ambient temperature ( $\delta = 0.5$ )

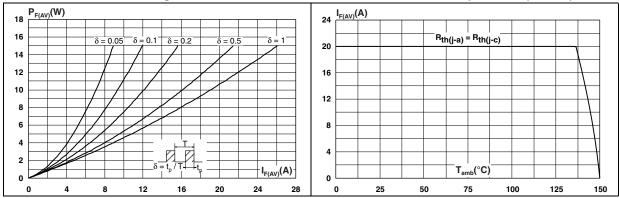
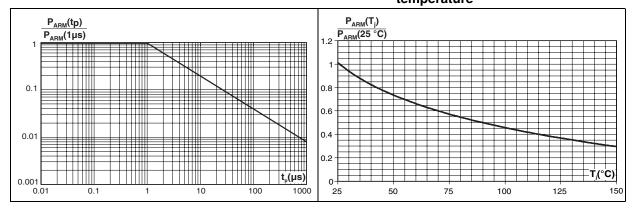


Figure 4. Normalized avalanche power derating versus pulse duration

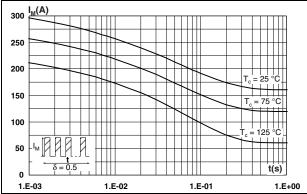
Figure 5. Normalized avalanche power derating versus junction temperature



Characteristics STPS20M60

Figure 6. Non repetitive surge peak forward current versus overload duration (maximum values)

Figure 7. Relative thermal impedance junction to case versus pulse duration



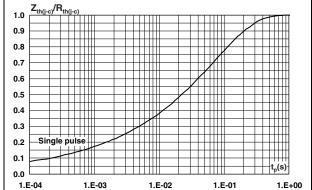
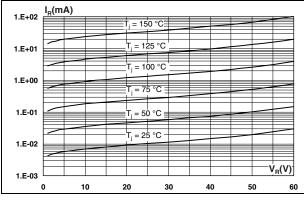


Figure 8. Reverse leakage current versus reverse voltage applied (typical values)

Figure 9. Junction capacitance versus reverse voltage applied (typical values)



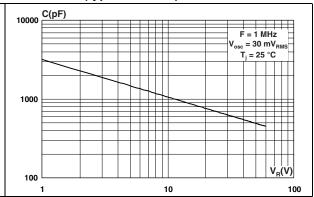
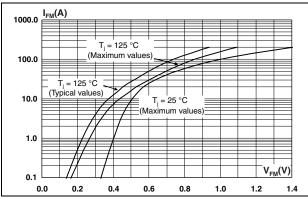
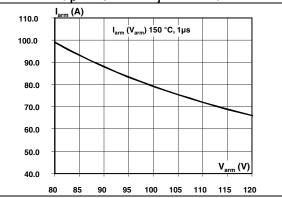


Figure 10. Forward voltage drop versus forward current

Figure 11. Reverse safe operating area  $(t_p < 1 \ \mu s \ and \ T_i < 150 \ ^{\circ}C)$ 



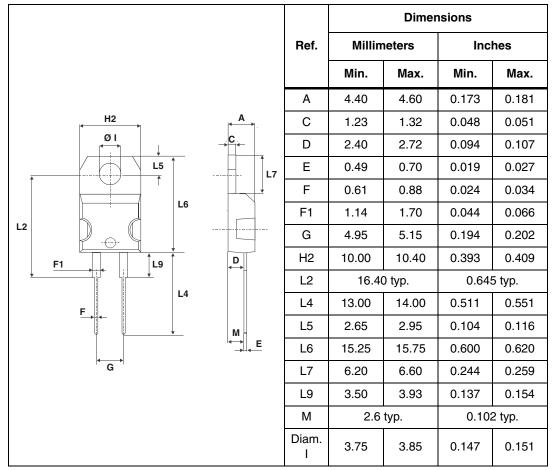


#### 2 Package information

- Epoxy meets UL94, V0
- Cooling method: by conduction (C)
- Recommended torque value: 0.4 to 0.6 N⋅m

In order to meet environmental requirements, ST offers these devices in different grades of ECOPACK<sup>®</sup> packages, depending on their level of environmental compliance. ECOPACK<sup>®</sup> specifications, grade definitions and product status are available at: <a href="https://www.st.com">www.st.com</a>. ECOPACK<sup>®</sup> is an ST trademark.

Table 5. TO-220AC dimensions



Ordering information STPS20M60

# 3 Ordering information

 Table 6.
 Ordering information

Order code	Marking	Package	Weight	Base qty	Delivery mode
STPS20M60D	STPS20M60D	TO-220AC	1.86 g	50	Tube

## 4 Revision history

Table 7. Revision history

Date	Revision	Changes
02-Nov-2011	1	First issue.

#### Please Read Carefully:

Information in this document is provided solely in connection with ST products. STMicroelectronics NV and its subsidiaries ("ST") reserve the right to make changes, corrections, modifications or improvements, to this document, and the products and services described herein at any time, without notice.

All ST products are sold pursuant to ST's terms and conditions of sale.

Purchasers are solely responsible for the choice, selection and use of the ST products and services described herein, and ST assumes no liability whatsoever relating to the choice, selection or use of the ST products and services described herein.

No license, express or implied, by estoppel or otherwise, to any intellectual property rights is granted under this document. If any part of this document refers to any third party products or services it shall not be deemed a license grant by ST for the use of such third party products or services, or any intellectual property contained therein or considered as a warranty covering the use in any manner whatsoever of such third party products or services or any intellectual property contained therein.

UNLESS OTHERWISE SET FORTH IN ST'S TERMS AND CONDITIONS OF SALE ST DISCLAIMS ANY EXPRESS OR IMPLIED WARRANTY WITH RESPECT TO THE USE AND/OR SALE OF ST PRODUCTS INCLUDING WITHOUT LIMITATION IMPLIED WARRANTIES OF MERCHANTABILITY, FITNESS FOR A PARTICULAR PURPOSE (AND THEIR EQUIVALENTS UNDER THE LAWS OF ANY JURISDICTION), OR INFRINGEMENT OF ANY PATENT, COPYRIGHT OR OTHER INTELLECTUAL PROPERTY RIGHT.

UNLESS EXPRESSLY APPROVED IN WRITING BY TWO AUTHORIZED ST REPRESENTATIVES, ST PRODUCTS ARE NOT RECOMMENDED, AUTHORIZED OR WARRANTED FOR USE IN MILITARY, AIR CRAFT, SPACE, LIFE SAVING, OR LIFE SUSTAINING APPLICATIONS, NOR IN PRODUCTS OR SYSTEMS WHERE FAILURE OR MALFUNCTION MAY RESULT IN PERSONAL INJURY, DEATH, OR SEVERE PROPERTY OR ENVIRONMENTAL DAMAGE. ST PRODUCTS WHICH ARE NOT SPECIFIED AS "AUTOMOTIVE GRADE" MAY ONLY BE USED IN AUTOMOTIVE APPLICATIONS AT USER'S OWN RISK.

Resale of ST products with provisions different from the statements and/or technical features set forth in this document shall immediately void any warranty granted by ST for the ST product or service described herein and shall not create or extend in any manner whatsoever, any liability of ST.

ST and the ST logo are trademarks or registered trademarks of ST in various countries.

Information in this document supersedes and replaces all information previously supplied.

The ST logo is a registered trademark of STMicroelectronics. All other names are the property of their respective owners.

© 2011 STMicroelectronics - All rights reserved

STMicroelectronics group of companies

Australia - Belgium - Brazil - Canada - China - Czech Republic - Finland - France - Germany - Hong Kong - India - Israel - Italy - Japan - Malaysia - Malta - Morocco - Philippines - Singapore - Spain - Sweden - Switzerland - United Kingdom - United States of America

www.st.com



#### **X-ON Electronics**

Largest Supplier of Electrical and Electronic Components

Click to view similar products for Schottky Diodes & Rectifiers category:

Click to view products by STMicroelectronics manufacturer:

Other Similar products are found below:

MA4E2039 D1FH3-5063 MBR0530L-TP MBR10100CT-BP MBR1545CT MMBD301M3T5G RB160M-50TR RB551V-30

BAS16E6433HTMA1 BAT 54-02LRH E6327 NSR05F40QNXT5G NTE555 JANS1N6640 SB07-03C-TB-H SB1003M3-TL-W SK310-T

SK32A-LTP SK33A-TP SK34B-TP SS3003CH-TL-E GA01SHT18 CRS10I30A(TE85L,QM MA4E2501L-1290 MBRB30H30CT-1G

SB007-03C-TB-E SK32A-TP SK33B-TP SK35A-TP SK38B-TP NRVBM120LT1G NTE505 NTSB30U100CT-1G SS15E-TP VS-6CWQ10FNHM3 ACDBA1100LR-HF ACDBA1200-HF ACDBA140-HF ACDBA2100-HF ACDBA3100-HF CDBQC0530L-HF

CDBQC0240LR-HF ACDBA340-HF ACDBA260LR-HF ACDBA1100-HF SK310B-TP MA4E2502L-1246 MA4E2502H-1246

NRVBM120ET1G NSR01L30MXT5G NTE573