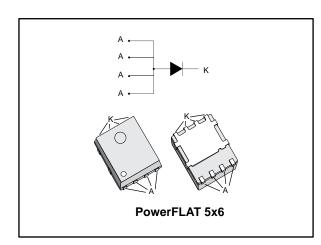


STPS30H100DJF

Power Schottky rectifier

Datasheet - production data



Features

- Low forward voltage drop
- Very low conduction losses
- Negligible switching losses
- Extremely fast switching
- Low thermal resistance
- High specified avalanche capability
- High integration
- Thin package: 1 mm
- ECOPACK®2 compliant component

Description

Power Schottky rectifier suited for switch mode power supply and high frequency DC to DC converters.

Housed in a PowerFLAT™ package, this device is intended to be used in adaptors requiring good efficiency at both low and high load. Its low profile was especially designed to be used in applications with space-saving constraints.

Table 1: Device summary

Symbol	Value
I _{F(AV)}	30 A
V _{RRM}	100 V
V _F (typ.)	0.56 V
T_j	150 °C



TM: PowerFLAT is a trademark of STMicroelectronics

Characteristics STPS30H100DJF

1 Characteristics

Table 2: Absolute ratings (limiting values, anode terminals short circuited)

Symbol	Parameter	Value	Unit	
V _{RRM}	Repetitive peak reverse voltage	100	٧	
I _{F(RMS)}	Forward rms current	45	Α	
I _{F(AV)}	Average forward current δ = 0.5, square wave T_C = 100 °C		30	Α
I _{FSM}	Surge non repetitive forward current $t_p = 10 \text{ ms sinusoidal}$		250	Α
P _{ARM}	Repetitive peak avalanche power $t_p = 10 \mu s$, $T_j = 125 ^{\circ}C$		265	W
Varm	$\begin{array}{ll} \text{Maximum repetitive peak avalanche} & t_p < 1 \ \mu\text{s, T}_j < 150 \ ^{\circ}\text{C,} \\ \text{voltage} & I_{AR} < 9.3 A \end{array}$		120	V
T _{stg}	Storage temperature range	-65 to +175	Ç	
Tj	Operating junction temperature range ⁽¹⁾	150		

Notes:

Table 3: Thermal parameters

Symbol	Parameter	Value	Unit
R _{th(j-c)}	Junction to case	2	°C/W

Table 4: Static electrical characteristics (anode terminals short circuited)

Symbol	Parameter	Test conditions		Min.	Тур.	Max.	Unit
. (1)	I _R ⁽¹⁾ Reverse leakage current	T _j = 25 °C	V _R = V _{RRM}	-		6	μΑ
IR''		T _j = 125 °C		ı	2.5	6.5	mΑ
V _F ⁽¹⁾ Fo	Forward voltage drop	T _j = 25 °C	I _F = 15 A	-		0.76	
		T _j = 125 °C		-	0.56	0.62	V
		T _j = 25 °C	I _F = 30 A	-		0.84	V
		T _j = 125 °C		-	0.63	0.71	

Notes:

To evaluate the conduction losses, use the following equation:

$$P = 0.60 \text{ x } I_{F(AV)} + 0.00367 \text{ x } I_{F^2(RMS)}$$

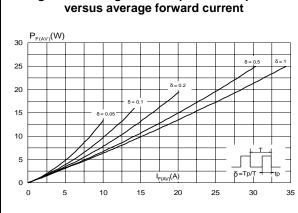
 $^{^{(1)}(}dP_{tot}/dT_j) < (1/R_{th(j\text{-}a)}) \ condition \ to \ avoid \ thermal \ runaway \ for \ a \ diode \ on \ its \ own \ heatsink.$

 $^{^{(1)}} Pulse$ test: t_p = 380 $\mu s, \, \delta < 2\%$

STPS30H100DJF Characteristics

1.1 Characteristics (curves)

Figure 1: Average forward power dissipation



temperature ($\delta = 0.5$) 35 30 25 20 15 10 5 0 0 25 50 75 100 125 150

Figure 2: Average forward current versus ambient

Figure 3: Relative variation of thermal impedance junction to case versus pulse duration

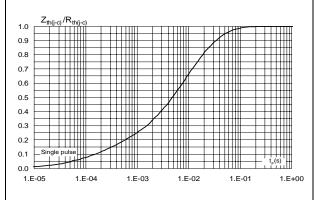


Figure 4: Reverse leakage current versus reverse voltage applied (typical values)

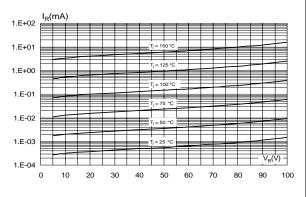


Figure 5: Junction capacitance versus reverse voltage applied (typical values)

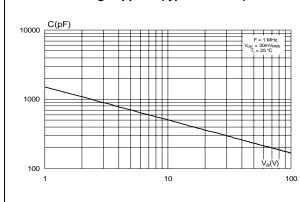
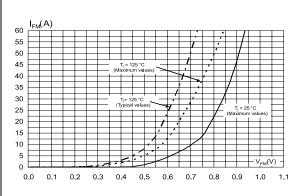
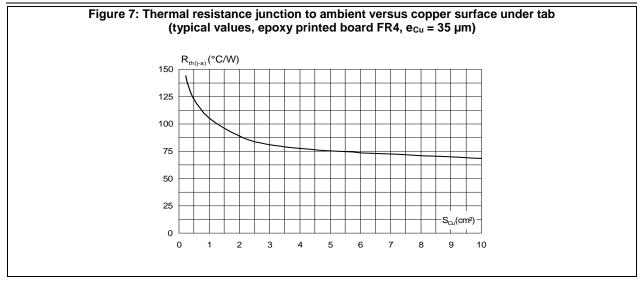


Figure 6: Forward voltage drop versus forward current



Characteristics STPS30H100DJF



STPS30H100DJF Package information

2 Package information

In order to meet environmental requirements, ST offers these devices in different grades of ECOPACK® packages, depending on their level of environmental compliance. ECOPACK® specifications, grade definitions and product status are available at: **www.st.com**. ECOPACK® is an ST trademark.

- Epoxy meets UL 94,V0
- Lead-free package



2.1 PowerFLAT™ 5x6 package information

Figure 8: PowerFLAT™ 5x6 package outline

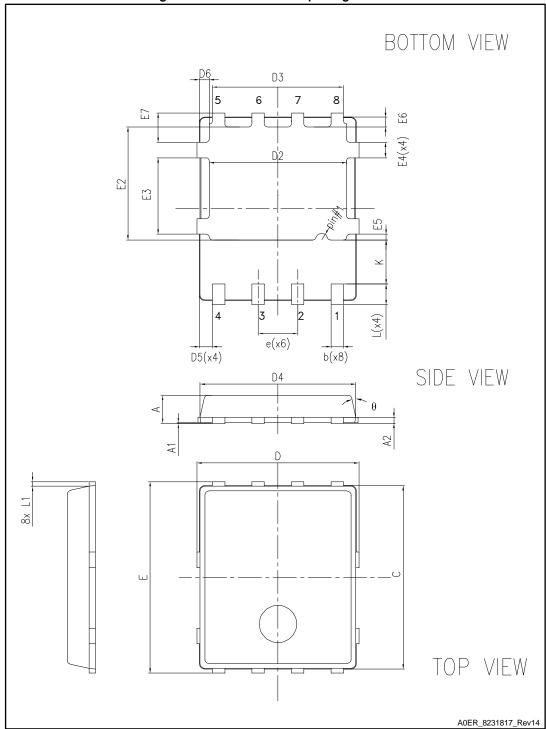


Table 5: PowerFLAT™ 5x6 mechanical data

	Table 3. Fower LAT	JAO IIIECIIAIIICAI GALA	
Dim.		mm	
Diiii.	Min.	Тур.	Max.
A	0.80		1.00
A1	0.02		0.05
A2		0.25	
b	0.30		0.50
С	5.80	6.00	6.20
D	5.00	5.20	5.40
D2	4.15		4.45
D3	4.05	4.20	4.35
D4	4.80	5.00	5.20
D5	0.25	0.40	0.55
D6	0.15	0.30	0.45
е		1.27	
Е	5.95	6.15	6.35
E2	3.50		3.70
E3	2.35		2.55
E4	0.40		0.60
E5	0.08		0.28
E6	0.20	0.325	0.45
E7	0.75	0.90	1.05
K	1.275		1.575
L	0.60		0.80
L1	0.05	0.15	0.25
θ	0°		12°



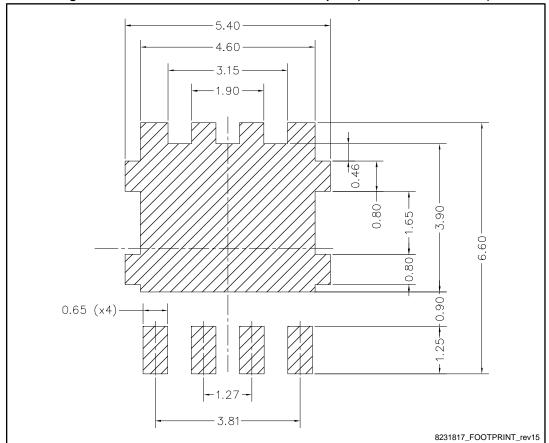
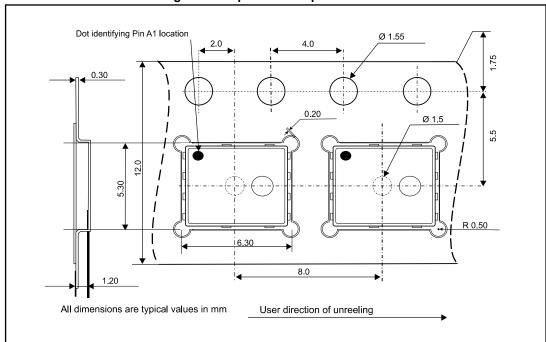


Figure 10: Tape and reel specifications



STPS30H100DJF Ordering information

3 Ordering information

Table 6: Ordering information

Order code	Marking	Package	Weight	Base qty.	Delivery mode
STPS30H100DJF-TR	PS30 H100	PowerFLAT 5x6	95 g	3000	Tape and reel

4 Revision history

Table 7: Document revision history

Date	Revision	Changes
29-Mar-2012	1	Initial release.
26-Jun-2017	2	Updated cover image and Section 2.1: "PowerFLAT™ 5x6 package information".

IMPORTANT NOTICE - PLEASE READ CAREFULLY

STMicroelectronics NV and its subsidiaries ("ST") reserve the right to make changes, corrections, enhancements, modifications, and improvements to ST products and/or to this document at any time without notice. Purchasers should obtain the latest relevant information on ST products before placing orders. ST products are sold pursuant to ST's terms and conditions of sale in place at the time of order acknowledgement.

Purchasers are solely responsible for the choice, selection, and use of ST products and ST assumes no liability for application assistance or the design of Purchasers' products.

No license, express or implied, to any intellectual property right is granted by ST herein.

Resale of ST products with provisions different from the information set forth herein shall void any warranty granted by ST for such product.

ST and the ST logo are trademarks of ST. All other product or service names are the property of their respective owners.

Information in this document supersedes and replaces information previously supplied in any prior versions of this document.

© 2017 STMicroelectronics - All rights reserved



X-ON Electronics

Largest Supplier of Electrical and Electronic Components

Click to view similar products for Schottky Diodes & Rectifiers category:

Click to view products by STMicroelectronics manufacturer:

Other Similar products are found below:

MA4E2039 D1FH3-5063 MBR0530L-TP MBR10100CT-BP MBR1545CT MMBD301M3T5G RB160M-50TR RB551V-30

BAS16E6433HTMA1 BAT 54-02LRH E6327 NSR05F40QNXT5G NTE555 JANS1N6640 SB07-03C-TB-H SB1003M3-TL-W SK310-T

SK32A-LTP SK33A-TP SK34B-TP SS3003CH-TL-E GA01SHT18 CRS10I30A(TE85L,QM MA4E2501L-1290 MBRB30H30CT-1G

SB007-03C-TB-E SK32A-TP SK33B-TP SK35A-TP SK38B-TP NRVBM120LT1G NTE505 NTSB30U100CT-1G SS15E-TP VS-6CWQ10FNHM3 ACDBA1100LR-HF ACDBA1200-HF ACDBA140-HF ACDBA2100-HF ACDBA3100-HF CDBQC0530L-HF

CDBQC0240LR-HF ACDBA340-HF ACDBA260LR-HF ACDBA1100-HF SK310B-TP MA4E2502L-1246 MA4E2502H-1246

NRVBM120ET1G NSR01L30MXT5G NTE573