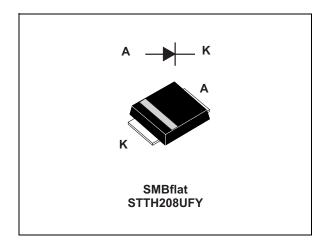


Automotive high voltage ultrafast rectifier

Datasheet - production data



Features

- · Very low conduction losses
- · Negligible switching losses
- Low forward and reverse recovery times
- High junction temperature
- AEC-Q101 qualified
- ECOPACK®2 compliant component

Description

The STTH208-Y, which is using ST's new 800 V planar technology, is especially suited for switching mode base drive and transistor circuits.

The device is also intended for use as a free wheeling diode in power supplies and other power switching applications in automotive functions.

Table 1. Device summary

Symbol	Value
I _{F(AV)}	2 A
V_{RRM}	800 V
T _{j (max)}	175 °C
V _{F (typ)}	0.89 V
T _{rr (typ)}	53 ns

Characteristics STTH208-Y

1 Characteristics

Table 2. Absolute ratings (limiting values at $T_i = 25$ °C, unless otherwise specified)

Symbol	Paramete	Value	Unit
V_{RRM}	Repetitive peak reverse voltage	800	V
I _{F(AV)}	Average forward current	2	Α
I _{FSM}	Forward Surge current	30	Α
T _{stg}	Storage temperature range	-65 to + 175	°C
T _j ⁽¹⁾	Operating temperature range	-40 to + 175	°C

^{1.} $\frac{dPtot}{dTj} < \frac{1}{Rth(j-a)}$ condition to avoid thermal runaway for a diode on its own heatsink

Table 3. Thermal resistance

Symbol	Parameter	Value	Unit
R _{th(j-l)}	Junction to lead	18	°C/W

Table 4. Static electrical characteristics

Symbol	Parameter	Tests conditions		Min.	Тур.	Max.	Unit
I _R ⁽¹⁾	Reverse leakage current	T _j = 25 °C	\/ - \/			5	μA
IR. A Reverse leakage current	T _j = 125 °C	$V_R = V_{RRM}$		1	50	μΛ	
V _F ⁽²⁾	V _F ⁽²⁾ Forward voltage drop	T _j = 25 °C	I _F = 2A			1.55	V
v _F , ,	i orward voitage drop	T _j = 150 °C			0.89	1.25	

^{1.} Pulse test: $tp = 5 \text{ ms}, \delta < 2\%$

To evaluate the conduction losses use the following equation:

$$P = 1.05 \text{ x } I_{F(AV)} + 0.10 I_{F^{2}(RMS)}$$

Table 5. Dynamic electrical characteristics

Symbol	Parameter	Tests conditions		Min.	Тур.	Max.	Unit
t _{rr}	Reverse recovery time	T _j = 25 °C	I _F = 0.5 A I _{rr} = 0.25 A I _R = 1 A		53	75	ns
t _{fr}	Forward recovery time		I _F = 2 A			200	
V _{FP}	Forward recovery voltage	T _j = 25 °C	$I_F = 2 \text{ A}$ $dI_F/dt = 50 \text{ A/}\mu\text{s}$ $V_{FR} = 1.9 \text{ V}$		6	9	V



^{2.} Pulse test: tp = 380 μ s, δ < 2%

STTH208-Y Characteristics

Figure 1. Average forward power dissipation versus average forward current

δ = 0.1

 $\delta = 0.2$

 $\delta = 0.05$

3.5 PF(AV)(W)

3.0

2.5 2.0

1.5 1.0

current (typical values) I_F(A) 100.00 10.00 1.00

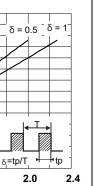


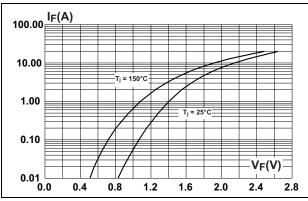
Figure 3. Forward voltage drop versus forward current (maximum values)

 $I_{F(AV)}(A)$

0.10 $V_F(V)$ 0.01 1.0 1.6 1.8 2.0 0.2 0.6 0.8 1.2 1.4

Figure 2. Forward voltage drop versus forward

Figure 4. Relative variation of thermal impedance junction to lead versus pulse duration



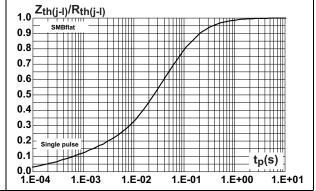
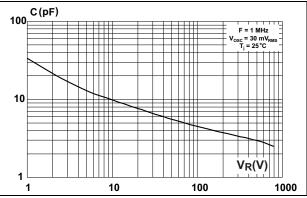
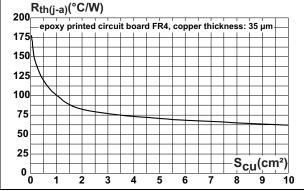


Figure 5. Junction capacitance versus reverse voltage applied (typical values)

Figure 6. Thermal resistance junction to ambient versus copper surface under each lead





Package information STTH208-Y

Package information 2

- Epoxy meets UL94,V0
- Lead-free package
- Band indicates cathode

In order to meet environmental requirements, ST offers these devices in different grades of ECOPACK® packages, depending on their level of environmental compliance. ECOPACK® specifications, grade definitions and product status are available at: www.st.com. ECOPACK® is an ST trademark.

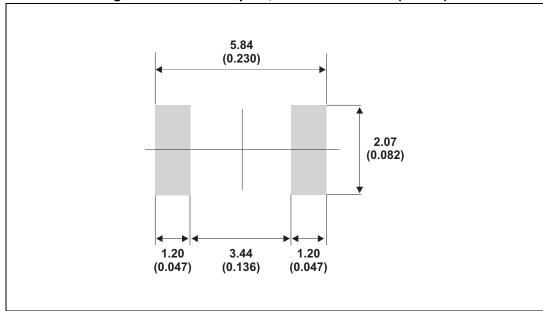
D L2 2x Ε E1 L1 2x b

Figure 7. SMBflat dimensions definitions

Table 6. SMBflat dimension values

	Dimensions						
Ref.		Millimeters	rs Inches				
	Min.	Тур.	Max.	Min.	Тур.	Max.	
Α	0.90		1.10	0.035		0.043	
b	1.95		2.20	0.077		0.087	
С	0.15		0.40	0.006		0.016	
D	3.30		3.95	1.30		0.156	
Е	5.10		5.60	0.200		0.220	
E1	4.05		4.60	0.189		0.181	
L	0.75		1.50	0.029		0.059	
L1		0.40			0.016		
L2		0.60			0.024		

Figure 8. SMBflat footprint, dimensions in mm (inches)



Ordering information STTH208-Y

3 Ordering information

Table 7. Ordering information

Order codes	Marking	Package	Weight	Base qty	Delivery mode
STTH208UFY	F208Y	SMBflat	50 mg	5000	Tape and reel

4 Revision history

Table 8. Document revision history

Date	Revision	Changes
04-Feb-2014	1	Initial release.

Please Read Carefully:

Information in this document is provided solely in connection with ST products. STMicroelectronics NV and its subsidiaries ("ST") reserve the right to make changes, corrections, modifications or improvements, to this document, and the products and services described herein at any time, without notice.

All ST products are sold pursuant to ST's terms and conditions of sale.

Purchasers are solely responsible for the choice, selection and use of the ST products and services described herein, and ST assumes no liability whatsoever relating to the choice, selection or use of the ST products and services described herein.

No license, express or implied, by estoppel or otherwise, to any intellectual property rights is granted under this document. If any part of this document refers to any third party products or services it shall not be deemed a license grant by ST for the use of such third party products or services, or any intellectual property contained therein or considered as a warranty covering the use in any manner whatsoever of such third party products or services or any intellectual property contained therein.

UNLESS OTHERWISE SET FORTH IN ST'S TERMS AND CONDITIONS OF SALE ST DISCLAIMS ANY EXPRESS OR IMPLIED WARRANTY WITH RESPECT TO THE USE AND/OR SALE OF ST PRODUCTS INCLUDING WITHOUT LIMITATION IMPLIED WARRANTIES OF MERCHANTABILITY, FITNESS FOR A PARTICULAR PURPOSE (AND THEIR EQUIVALENTS UNDER THE LAWS OF ANY JURISDICTION), OR INFRINGEMENT OF ANY PATENT, COPYRIGHT OR OTHER INTELLECTUAL PROPERTY RIGHT.

ST PRODUCTS ARE NOT DESIGNED OR AUTHORIZED FOR USE IN: (A) SAFETY CRITICAL APPLICATIONS SUCH AS LIFE SUPPORTING, ACTIVE IMPLANTED DEVICES OR SYSTEMS WITH PRODUCT FUNCTIONAL SAFETY REQUIREMENTS; (B) AERONAUTIC APPLICATIONS; (C) AUTOMOTIVE APPLICATIONS OR ENVIRONMENTS, AND/OR (D) AEROSPACE APPLICATIONS OR ENVIRONMENTS. WHERE ST PRODUCTS ARE NOT DESIGNED FOR SUCH USE, THE PURCHASER SHALL USE PRODUCTS AT PURCHASER'S SOLE RISK, EVEN IF ST HAS BEEN INFORMED IN WRITING OF SUCH USAGE, UNLESS A PRODUCT IS EXPRESSLY DESIGNATED BY ST AS BEING INTENDED FOR "AUTOMOTIVE, AUTOMOTIVE SAFETY OR MEDICAL" INDUSTRY DOMAINS ACCORDING TO ST PRODUCT DESIGN SPECIFICATIONS. PRODUCTS FORMALLY ESCC, QML OR JAN QUALIFIED ARE DEEMED SUITABLE FOR USE IN AEROSPACE BY THE CORRESPONDING GOVERNMENTAL AGENCY.

Resale of ST products with provisions different from the statements and/or technical features set forth in this document shall immediately void any warranty granted by ST for the ST product or service described herein and shall not create or extend in any manner whatsoever, any liability of ST.

ST and the ST logo are trademarks or registered trademarks of ST in various countries.

Information in this document supersedes and replaces all information previously supplied.

The ST logo is a registered trademark of STMicroelectronics. All other names are the property of their respective owners.

© 2014 STMicroelectronics - All rights reserved

STMicroelectronics group of companies

Australia - Belgium - Brazil - Canada - China - Czech Republic - Finland - France - Germany - Hong Kong - India - Israel - Italy - Japan - Malaysia - Malta - Morocco - Philippines - Singapore - Spain - Sweden - Switzerland - United Kingdom - United States of America

www.st.com



X-ON Electronics

Largest Supplier of Electrical and Electronic Components

Click to view similar products for Rectifiers category:

Click to view products by STMicroelectronics manufacturer:

Other Similar products are found below:

70HFR40 RL252-TP 150KR30A 1N5397 NTE5841 NTE6038 SCF5000 1N4002G 1N4005-TR JANS1N6640US 481235F

RRE02VS6SGTR 067907F MS306 70HF40 T85HFL60S02 VS-88-4031 VS-66-9903 US2JFL-TP A1N5404G-G CRS04(T5L,TEMQ)

ACGRA4007-HF ACGRB207-HF CLH03(TE16L,Q) ACGRC307-HF ACEFC304-HF NTE6356 NTE6359 NTE6002 NTE6023 NTE6039

NTE6077 85HFR60 40HFR60 70HF120 85HFR80 D126A45C SCF7500 D251N08B SCHJ22.5K SM100 SCPA2 SCH10000 SDHD5K

VS-12FL100S10 ACGRA4001-HF D1821SH45T PR D1251S45T NTE5990 NTE6358