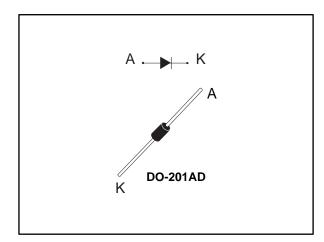
STTH4L06



Turbo 2 ultrafast high voltage rectifier

Datasheet - production data



Features

- Ultrafast switching
- Low forward voltage drop
- Low leakage current (platinum doping)
- High operating junction temperature

Description

This device uses ST Turbo 2 600 V technology and is specially suited for use as a boost diode in discontinuous or critical mode power factor correction.

Packaged in DO-201AD it is ideal for use as freewheeling diode in power supplies and other power switching applications.

Table 1: Device summary

Symbol	Value
I _{F(AV)}	4 A
V _{RRM}	600 V
T _j (max.)	175 °C
V _F (typ.)	0.9 V
t _{rr} (typ.)	40 ns

Characteristics STTH4L06

1 Characteristics

Table 2: Absolute ratings (limiting values, per diode)

Symbol	Parameter	Value	Unit
V _{RRM}	Repetitive peak reverse voltage	600	V
I _{F(RMS)}	Forward rms current	10	Α
I _{F(AV)}	Average forward current	4	Α
IFSM	Surge non repetitive forward current	80	Α
T _{stg}	Storage temperature range	-65 to +175	°C
Tj	Maximum operating junction temperatu	175	°C

Table 3: Thermal parameters

Symbol		Maximum values	Unit	
R _{th(j-l)}	Junction to lead	Townsiand loaneth 40 mans	20	00 111
R _{th(j-a)}	Junction to ambient	Terminal length = 10 mm	75	°C/W

Table 4: Static electrical characteristics

Symbol	Parameter	Test conditions		Min.	Тур.	Max.	Unit
I _R ⁽¹⁾	Deverse le alcono economic	T _j = 25 °C	$V_R = V_{RRM}$	1	•	3	μA
IR ^(*)	Reverse leakage current	T _j = 150 °C		-	15	100	
		T _j = 25 °C	I _F = 3 A	-		1.30	
V _F ⁽²⁾	Forward voltage drop	T _j = 150 °C		-	0.85	1.05	V
		T _j = 150 °C	I _F = 4 A	-	0.90	1.10	

Notes:

 $^{(1)}\text{Pulse}$ test: t_p = 5 ms, δ < 2%

 $^{(2)}$ Pulse test: t_p = 380 μ s, δ < 2%

To evaluate the maximum conduction losses, use the following equation:

 $P = 0.92 \ x \ I_{F(AV)} + 0.0045 \ x \ I_{F^2(RMS)}$

STTH4L06 Characteristics

Table 5: Dynamic characteristics (per diode)

Symbol	Parameter	Test	Min.	Тур.	Max.	Unit	
	Doverse receiver time		$I_F = 1 A,$ $dI_F/dt = -50 A/\mu s,$ $V_R = 30 V$	-	55	75	9
t _{rr} Reverse recovery time		I _F = 1 A, dI _F /dt = -100 A/µs, V _R = 30 V	-	40	55	ns	
	I_{RM} Reverse recovery current $T_j = 25 ^{\circ}\text{C}$ $T_j = 150 ^{\circ}\text{C}$		$I_F = 4 A,$ $dI_F/dt = -100 A/\mu s,$ $V_R = 400 V$	-	3	4	
I _{RM}				-	5	6.5	Α
t _{fr}	Forward recovery time		I _F = 4 A, dI _F /dt = -100 A/µs, V _{FR} = 1.1 x V _{Fmax}	-		130	ns
V _{FP}	Forward recovery voltage		I _F = 4 A, dI _F /dt = 100 A/μs	-		7.5	٧

Characteristics STTH4L06

1.1 Characteristics (curves)

Figure 1: Conduction losses versus average

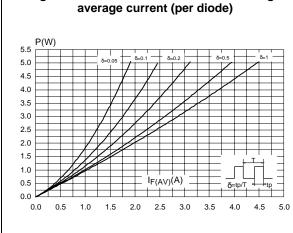


Figure 3: Relative variation of thermal impedance junction ambient versus pulse duration

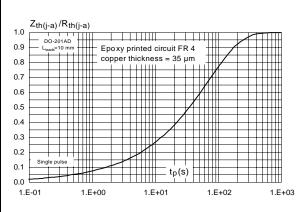


Figure 4: Peak reverse recovery current versus dlr/dt (typical values)

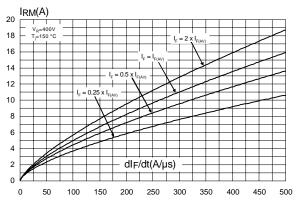


Figure 5: Reverse recovery time versus dl_F/dt (typical values)

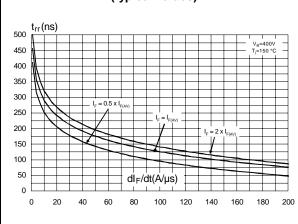
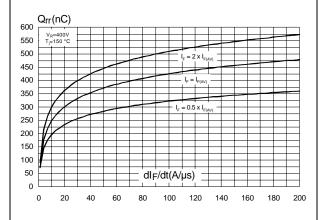


Figure 6: Reverse recovery charges versus dl_F/dt (typical values)



STTH4L06 Characteristics

Figure 7: Relative variations of dynamic parameters versus junction temperature 1.0 0.9 0.8 0.7 0.6 0.5 0.4 0.3 0.2 0.1 $T_j(^{\circ}C)$ 0.0 50 75 100 25 125

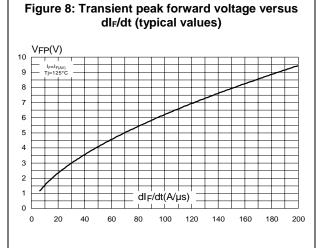
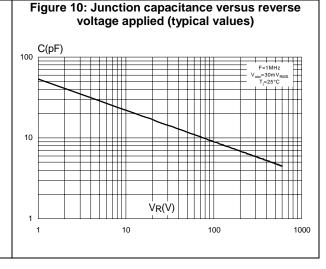
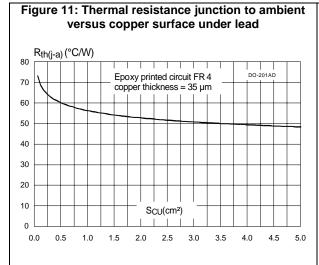
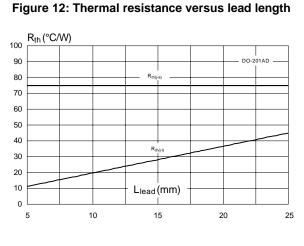


Figure 9: Forward recovery time versus dl_F/dt (typical values) t_{fr}(ns) 450 400 350 300 250 150 100 50 dl_F/dt(A/µs) 0 0 20 40 60 80 100 120 140 160 180 200







Package information STTH4L06

2 **Package information**

In order to meet environmental requirements, ST offers these devices in different grades of ECOPACK® packages, depending on their level of environmental compliance. ECOPACK® specifications, grade definitions and product status are available at: www.st.com. ECOPACK® is an ST trademark.

- Epoxy meets UL94, V0
- Band indicated cathode (DO-201AD)
- Bending method: see application note AN1471 (DO-201AD)

DO-201AD package information 2.1

Figure 13: DO-201AD package outline

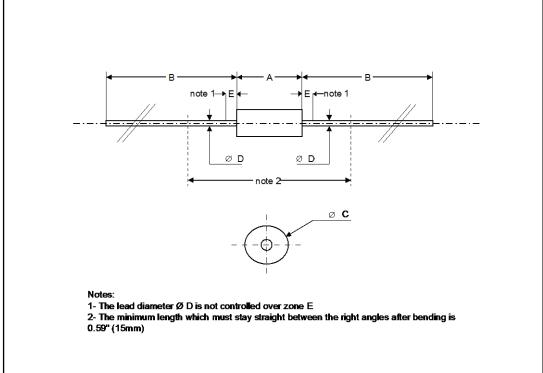


Table 6: DO-201AD package mechanical data

	Dimensions			
Ref.	Milli	meters	ı	nches
	Min.	Max.	Min.	Max.
А		9.5		0.3740
В	25.4		1.000	
С		5.3		0.2087
D		1.3		0.0512
E		1.25		0.0492

STTH4L06 Ordering information

3 Ordering information

Table 7: Ordering information

Order code	Marking	Package	Weight	Base qty.	Delivery mode
STTH4L06	STTH4L06	DO 204 A D	4.40 =	600	Ammopack
STTH4L06RL	STTH4L06	DO-201AD	1.16 g	1900	Tape and reel

4 Revision history

Table 8: Document revision history

Date	Revision	Changes	
22-Sep-2009	1	First issue.	
27-Jan-2017	2	Removed DO-15 package.	

IMPORTANT NOTICE - PLEASE READ CAREFULLY

STMicroelectronics NV and its subsidiaries ("ST") reserve the right to make changes, corrections, enhancements, modifications, and improvements to ST products and/or to this document at any time without notice. Purchasers should obtain the latest relevant information on ST products before placing orders. ST products are sold pursuant to ST's terms and conditions of sale in place at the time of order acknowledgement.

Purchasers are solely responsible for the choice, selection, and use of ST products and ST assumes no liability for application assistance or the design of Purchasers' products.

No license, express or implied, to any intellectual property right is granted by ST herein.

Resale of ST products with provisions different from the information set forth herein shall void any warranty granted by ST for such product.

ST and the ST logo are trademarks of ST. All other product or service names are the property of their respective owners.

Information in this document supersedes and replaces information previously supplied in any prior versions of this document.

© 2017 STMicroelectronics - All rights reserved



X-ON Electronics

Largest Supplier of Electrical and Electronic Components

Click to view similar products for Rectifiers category:

Click to view products by STMicroelectronics manufacturer:

Other Similar products are found below:

70HFR40 RL252-TP 150KR30A 1N5397 NTE5841 NTE6038 SCF5000 1N4002G 1N4005-TR JANS1N6640US 481235F
RRE02VS6SGTR 067907F MS306 70HF40 T85HFL60S02 US2JFL-TP A1N5404G-G CRS04(T5L,TEMQ) ACGRA4007-HF
ACGRB207-HF CLH03(TE16L,Q) ACGRC307-HF ACEFC304-HF NTE6356 NTE6359 NTE6002 NTE6023 NTE6039 NTE6077
85HFR60 40HFR60 70HF120 85HFR80 D126A45C SCF7500 D251N08B SCHJ22.5K SM100 SCPA2 SCH10000 SDHD5K VS12FL100S10 ACGRA4001-HF D1821SH45T PR D1251S45T NTE5990 NTE6358 NTE6162 NTE5850