

Z04

4 A Triacs

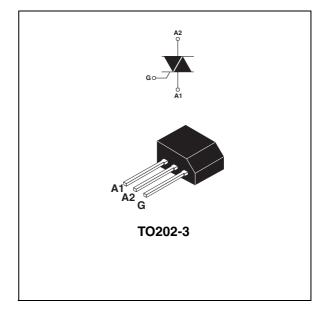
Main features

Symbol	Value	Unit
I _{T(RMS)}	4	А
V _{DRM} /V _{RRM}	600 to 800	V
I _{GT (Q1})	3 to 25	mA

Description

The **Z04** series is suitable for general purpose AC switching applications. They can be found in applications such as home appliances (electrovalve, pump, door lock, small lamp control), fan speed controllers,...

Different gate current sensitivities are available, allowing optimized performances when controlled directly from microcontrollers.



Order codes

Part Number	Marking
Z04xxyF ⁽¹⁾	Z04xxyF ⁽¹⁾

1. xx = sensitivity, y = voltage

Table 1. Absolute maximum ratings

Symbol	Parameter	Value	Unit		
I _{T(RMS)}	RMS on-state current (full sine wave)	IS on-state current (full sine wave)		4	А
	Non repetitive surge peak on-state current	F = 50 Hz	t = 20 ms	20	
ITSM	(full cycle, T_j initial = 25° C)	F = 60 Hz	t = 16.7 ms	21	A
l ² t	I ² t Value for fusing	t _p = 10 ms		2.2	A ² s
dl/dt	Critical rate of rise of on-state current $I_G = 2 \times I_{GT}$, $t_r \le 100$ ns			20	A/µs
I _{GM}	Peak gate current t _p = 20 µs		T _j = 125° C	1.2	Α
P _{G(AV)}	Average gate power dissipation	0.2	W		
T _{stg} T _j	Storage junction temperature range Operating junction temperature range	- 40 to + 150 - 40 to + 125	° C		

1 Characteristics

Symbol	Test Conditions	Quadrant		Z04				Unit
Symbol	Test conditions	Quadrant		02	05	09	10	Unit
I _{GT} ⁽¹⁾	V _D = 12 V R _I = 30 Ω	I - II - III - IV	MAX	3	5	10	25	mA
V _{GT}	VD - 12 V 11L - 30 32	ALL	MAX	1.3				V
V _{GD}	$ \begin{array}{l} V_D = V_{DRM} R_L = 3.3 \ k\Omega \\ T_j = 125^\circ \ C \end{array} \hspace{1.5cm} ALL $		MIN.	0.2				V
I _H ⁽²⁾	I _T = 50 mA		MAX	3	5	10	25	mA
١L	l _G = 1.2 l _{GT}	I - III - IV	MAX	6	10	15	25	mA
۰L	IG - 1.2 IG	II		12	15	25	50	1117
dV/dt ⁽²⁾	$V_D = 6 \% V_{DRM}$ gate open $T_j = 110^{\circ} C$		MIN.	10	20	100	200	V/µs
(dV/dt)c ⁽²⁾	$(dI/dt)c = 1.8 \text{ A/ms} T_j = 110$	°C	MIN.	0.5	1	2	5	V/µs

Table 2. Electrical Characteristics (Tj = 25° C, unless otherwise specified)

1. minimum IGT is guaranted at 5% of IGT max.

2. for both polarities of A2 referenced to A1.

Table 3.Static Characteristics

Symbol	Test Co	Value	Unit		
V _{TM} ⁽¹⁾	$I_{TM} = 5.5 \text{ A}$ $t_p = 380 \ \mu \text{s}$	$T_j = 25^\circ C$	MAX.	2.0	V
V _{to} ⁽¹⁾	Threshold voltage	$T_j = 125^\circ C$	MAX.	0.95	V
R _d ⁽¹⁾	Dynamic resistance	$T_j = 125^\circ C$	MAX.	180	mΩ
I _{DRM}		$T_j = 25^\circ C$	MAX.	5	μA
I _{RRM}	$v_{\rm DRM} = v_{\rm RRM}$			0.5	mA

1. for both polarities of A2 referenced to A1.

Table 4. Thermal resistances

Symbol	Parameter	Value	Unit
R _{th(j-I)}	Junction to lead (AC)	15	° C/W
R _{th(j-a)}	Junction to ambient	100	° C/W



Figure 1. Maximum power dissipation versus RMS on-state current (full cycle)

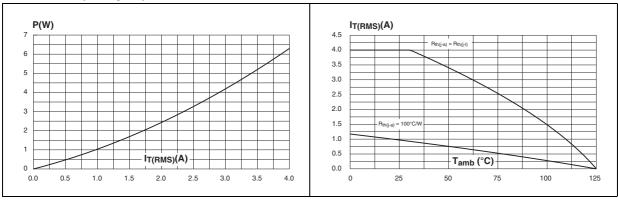
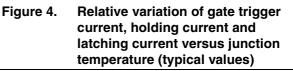


Figure 3. Relative variation of thermal impedance versus pulse duration



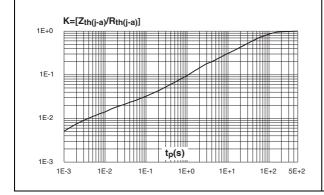
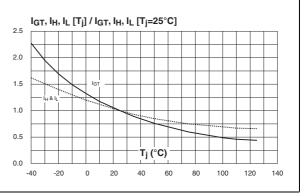
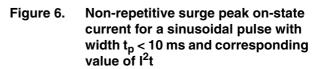


Figure 5. Surge peak on-state current versus number of cycles





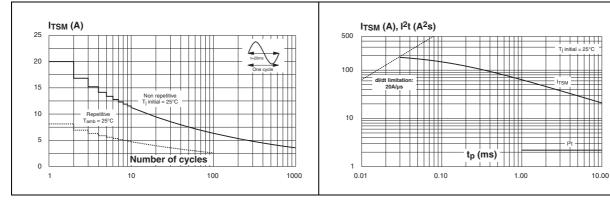
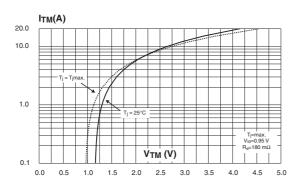
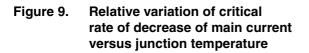


Figure 2. RMS on-state current versus ambient temperature (full cycle)

Figure 7. On-state characteristics (maximum values)





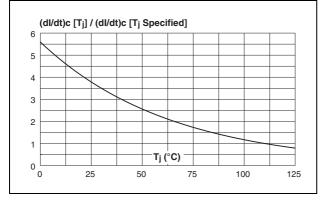
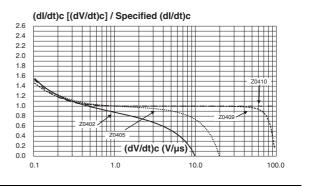


Figure 8. Relative variation of critical rate of decrease of main current versus (dV/dt)c (typical values)



2 Ordering information scheme

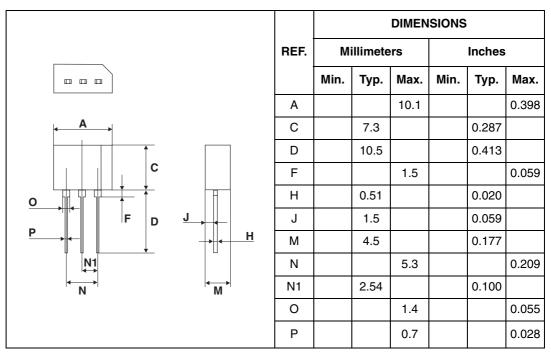
Triac seriesCurrent $04 = 4A$ Sensitivity $02 = 3mA$ $05 = 5mA$ $09 = 10mA$	Z (04 xx	y F	[BLANK]	0AA2
09 = 10mA 10 = 25mA Voltage M = 600V S = 700V N = 800V					
Package F = TO202-3 Packing mode 0AA2 = Tube					



Part Number		Voltage	•	Consitivity	Tune	Deekere
Part Number	600 V	700 V	800 V	Sensitivity	Туре	Package
Z0402MF	Х			3 mA		
Z0402SF		Х		3 mA		
Z0402NF			Х	3 mA		
Z0405MF	Х			5 mA		
Z0405SF		Х		5 mA		
Z0405NF			Х	5 mA	Standard	TO202-3
Z0409MF	Х			10 mA	Stanuaru	10202-3
Z0409SF		Х		10 mA		
Z0409NF			Х	10 mA		
Z0410MF	Х			25 mA	-	
Z0410SF		Х		25 mA		
Z0410NF			Х	25 mA		

57

3 Package information



In order to meet environmental requirements, ST offers these devices in ECOPACK® packages. These packages have a lead-free second level interconnect. The category of second level interconnect is marked on the package and on the inner box label, in compliance with JEDEC Standard JESD97. The maximum ratings related to soldering conditions are also marked on the inner box label. ECOPACK is an ST trademark. ECOPACK specifications are available at: www.st.com.

4 Ordering information

Ordering type	Marking	Weight	Base qty	Delivery mode
Z04xxyF 0AA2 ⁽¹⁾	Z04xxyF ⁽¹⁾	0.8 g	50	Tube

1. xx = sensitivity, y = voltage

5 Revision history

Date	Revision	Description of Changes
Oct-2001	4	Last update.
13-Feb-2006	5	TO202-3 delivery mode changed from bulk to tube. ECOPACK statement added.
31-Mar-2006	6	Reformatted to current standard. Lead marking changed on page 1
12-05-2006	7	Typographical error for (dV/dt)c corrected in Table 2.

Please Read Carefully:

Information in this document is provided solely in connection with ST products. STMicroelectronics NV and its subsidiaries ("ST") reserve the right to make changes, corrections, modifications or improvements, to this document, and the products and services described herein at any time, without notice.

All ST products are sold pursuant to ST's terms and conditions of sale.

Purchasers are solely responsible for the choice, selection and use of the ST products and services described herein, and ST assumes no liability whatsoever relating to the choice, selection or use of the ST products and services described herein.

No license, express or implied, by estoppel or otherwise, to any intellectual property rights is granted under this document. If any part of this document refers to any third party products or services it shall not be deemed a license grant by ST for the use of such third party products or services, or any intellectual property contained therein or considered as a warranty covering the use in any manner whatsoever of such third party products or services or any intellectual property contained therein.

UNLESS OTHERWISE SET FORTH IN ST'S TERMS AND CONDITIONS OF SALE ST DISCLAIMS ANY EXPRESS OR IMPLIED WARRANTY WITH RESPECT TO THE USE AND/OR SALE OF ST PRODUCTS INCLUDING WITHOUT LIMITATION IMPLIED WARRANTIES OF MERCHANTABILITY, FITNESS FOR A PARTICULAR PURPOSE (AND THEIR EQUIVALENTS UNDER THE LAWS OF ANY JURISDICTION), OR INFRINGEMENT OF ANY PATENT, COPYRIGHT OR OTHER INTELLECTUAL PROPERTY RIGHT.

UNLESS EXPRESSLY APPROVED IN WRITING BY AN AUTHORIZE REPRESENTATIVE OF ST, ST PRODUCTS ARE NOT DESIGNED, AUTHORIZED OR WARRANTED FOR USE IN MILITARY, AIR CRAFT, SPACE, LIFE SAVING, OR LIFE SUSTAINING APPLICATIONS, NOR IN PRODUCTS OR SYSTEMS, WHERE FAILURE OR MALFUNCTION MAY RESULT IN PERSONAL INJURY, DEATH, OR SEVERE PROPERTY OR ENVIRONMENTAL DAMAGE.

Resale of ST products with provisions different from the statements and/or technical features set forth in this document shall immediately void any warranty granted by ST for the ST product or service described herein and shall not create or extend in any manner whatsoever, any liability of ST.

ST and the ST logo are trademarks or registered trademarks of ST in various countries.

Information in this document supersedes and replaces all information previously supplied.

The ST logo is a registered trademark of STMicroelectronics. All other names are the property of their respective owners.

© 2006 STMicroelectronics - All rights reserved

STMicroelectronics group of companies

Australia - Belgium - Brazil - Canada - China - Czech Republic - Finland - France - Germany - Hong Kong - India - Israel - Italy - Japan -Malaysia - Malta - Morocco - Singapore - Spain - Sweden - Switzerland - United Kingdom - United States of America

www.st.com



X-ON Electronics

Largest Supplier of Electrical and Electronic Components

Click to view similar products for Triacs category:

Click to view products by STMicroelectronics manufacturer:

Other Similar products are found below :

 CTA08-1000CW
 CTB24-800BW
 CTA08-1000C
 CTA12-800BWPT
 CTA16-1000B
 CTB24-800B
 BT137-600-0Q
 5615
 OT415Q
 2N6075A

 NTE5629
 NTE5688
 CTB08-400CW
 D31410
 BTA425Z-800BTQ
 KS100N12
 TOPT16-800C0,127
 OT408,135
 BT134-800E
 BT136D

 BTB16Q-600BW
 Z0409MF
 BTA04-600B
 BTA06-600BRG
 BTA06-800BWRG
 BTA08-600BRG
 BTA08-800B
 BT136-600,127

 MAC97A6,116
 BT137-600E,127
 BTB16-600CW3G
 BTB16-600CW3G
 Z0109MN,135
 T825T-6I
 T1220T-6I
 NTE5638
 ACST1235-8FP

 BT136X-600E,127
 MAC4DLM-1G
 BT134-600D,127
 BTA08-600BW3G
 NTE56017
 NTE56018
 NTE56059
 NTE5608

 NTE5609
 NTE56020
 NTE56022
 NTE56022
 NTE56020
 NTE56022