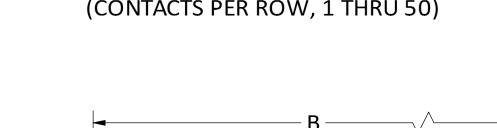
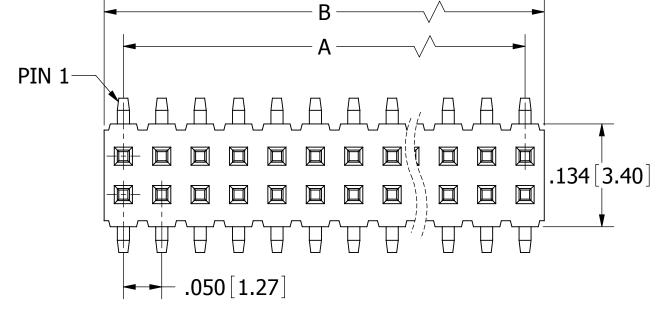
POSITIONS/ CONTACTS			INCH±.020	3 MM±0.50
01/02	N/A	N/A	0.050	1.27
02/04	0.050	1.27	0.100	2.54
03/06	0.100	2.54	0.150	3.81
04/08	0.150	3.81	0.200	5.08
05/10	0.200	5.08	0.250	6.35
06/12	0.250	6.35	0.300	7.62
	0.300	7.62	0.350	8.89
07/14				
08/16	0.350	8.89	0.400	10.16
09/18	0.400	10.16	0.450	11.43
10/20	0.450	11.43	0.500	12.70
11/21	0.500	12.70	0.550	13.97
12/24	0.550	13.97	0.600	15.24
13/26	0.600	15.24	0.650	16.51
14/28	0.650	16.51	0.700	17.78
15/30	0.700	17.78	0.750	19.05
16/32	0.750	19.05	0.800	20.32
17/34	0.800	20.32	0.850	21.59
18/36	0.850	21.59	0.900	22.86
19/38	0.900	22.86	0.950	24.13
20/40	0.950	24.13	1.000	25.40
21/42	1.000	25.40	1.050	26.67
22/44	1.050	26.67	1.100	27.94
23/46	1.100	27.94	1.150	29.21
24/48	1.150	29.21	1.200	30.48
25/50	1.200	30.48	1.250	31.75
26/52	1.250	31.75	1.300	33.02
27/54	1.300	33.02	1.350	34.29
28/56	1.350	34.29	1.400	35.56
29/58	1.400	35.56	1.450	36.83
30/60	1.450	36.83	1.500	38.10
31/62	1.500	38.10	1.550	39.37
32/64	1.550	39.37	1.600	40.64
33/66	1.600	40.64	1.650	41.91
34/68	1.650	41.91	1.700	43.18
35/70	1.700	43.18	1.750	44.45
36/72	1.750	44.45	1.800	45.72
37/74	1.800	45.72	1.850	46.99
38/76	1.850	46.99	1.900	48.26
39/78	1.900	48.26	1.950	49.53
40/80	1.950	49.53	2.000	50.80
41/82	2.000	50.80	2.050	52.07
	2.000	50.80	2.050	53.34
42/84				
43/86	2.100	53.34	2.150	54.61
44/88	2.150	54.61	2.200	55.88
45/90	2.200	55.88	2.250	57.15
46/92	2.250	57.15	2.300	58.42
47/94	2.300	58.42	2.350	59.69
48/96	2.350	59.69	2.400	60.96
49/98	2.400	60.96	2.450	62.23
50/100	2.450	62.23	2.500	63.50

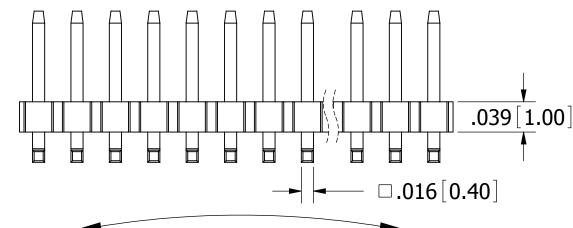
PART NUMBER CODING **GRPB__2VWQS-RC**

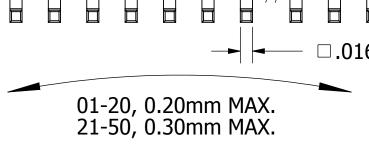
NUMBER OF POSITIONS

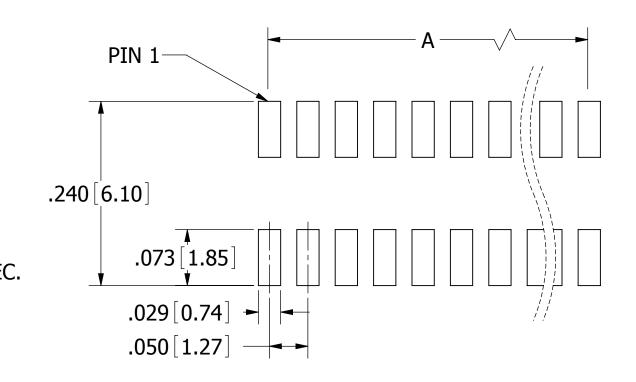
(CONTACTS PER ROW, 1 THRU 50)












NOTES:

1. INSULATOR MATERIAL: NYLON 9T. *PROCESSING TEMPERATURE = 260° C FOR 10 SEC.

- CONTACT MATERIAL: BRASS.
- PLATING: GOLD FLASH OVERALL.
- OPERATING TEMPERATURE: -40°C TO +105° C.
- INSULATION RESISTANCE: 5000 MEGA OHM MIN.
- CONTACT RESISTANCE: 20 MILLI OHM MAX.
- DIELECTRIC WITHSTANDING: AC 500V.
- UL FLAMMABILITY RATING: 94V-0.
- CURRENT RATING: 1 AMP.

*INDICATED TEMPERATURE AND TIME IS FOR COMPONENT INSULATOR. HIGHER PROCESSING TEMPERATURES MAY BE USED, PROVIDED HEAT IS APPLIED FROM BACK SIDE OF PCB, AND INSULATOR DOES NOT EXCEED INDICATED TEMPERATURE AND TIME.



NLESS OTHERWISE SPECIFIED:	
ensions are in inches[mm]	
FRANCES:	

INTERPRET DIMENSIONS AND GEOMETRIC TOLERANCING PER: ANSI Y14.5M-1994

afia.		
	1	

REVISIONS

DESCRIPTION

INITIAL RELEASE

ADD TOLERANCE TO TABLE

UPDATE POSITION, TEXT & TOLERANCE

DATE

07/31/07

04/15/08

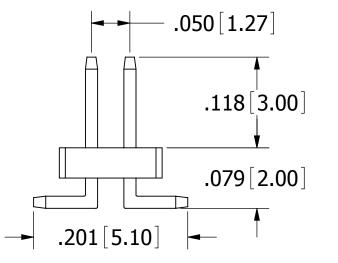
2/2/2009

BY

RAH

ASK

JΗ



ECO. NO

1452

1660


1871

REV.

Α

В

C



AUTHORIZED IN WRITING BY AN OFFICER OF SULLINS ELECTRONICS.



REV

C

SHEET 1 OF 1

GRPB__2VWQS-RC SIZE DWG. NO. 10958 SCALE: 8:1

FILE NAME: Z:\COMPONENTS\Taiwan\10958, GRPB__2VWQS-RC PRINT: 2/2/2009

X-ON Electronics

Largest Supplier of Electrical and Electronic Components

Click to view similar products for sullins manufacturer:

Other Similar products are found below:

PEC36DGAN PPPC062LFBN-RC PBC36DADN PBC36DGAN GEC36SABN-M30 PREC006DFBN-RC PZC04DBAN NPPN082AFCN-RC RBB60DHBS PPTC022LFBN-RC PPTC041LGBN-RC RCA44DRSD-S888 EBC25DCWN LPPB031NFFN-RC GEC36DBAN EZM25DRXH NPTC042KFMS-RC TCC03DKSN-S1713 ECC18DCCN NPPN081BFCN-RC FMC05DRTN-S1682 EBC35DCWN SBH21-NBPN-D07-SM-BK WCT001-MCT NPPN041BFLC-RC PBC36DFAN SFH11-PBPC-D20-RA-BK NRTJ052TKEN-RC SPC02SVGN-RC PBC04DAAN PBC08DAGN MPP-1100-05-DS-4GR(S1402) PPTC042LFBN-RC PBC36DBCN PEC36SAGN PPPC142LJBN-RC PEC36DAHN PBC06DAAN PEC36DFCN PEC36DGBN PPTC162LFBN-RC PEC36DBEN PBC01DAAN PBC36SFEN SBH41-NBPB-D05-SM-BK PBC36SAGN PEC36SFEN PEC07DAAN GRPB121VWVN-RC AMC02SXNN-S328