

# **SUNON**

# SPECIFICATION FOR APPROVAL

CUSTOMER	:	Sunon Inc.
MOTOR TYPE	:	MAGLev® Fan & Blower by SUNON
DESCRIPTION	:	MagLev Motor Fan
DIMENSIONS	:	15X15X3 mm
MODEL	:	UF3F3-500
SUNON SPEC. NO.	:	D01000841F-04
CUSTOMER APPROVAL NO.	:	UF3F3-500 TC
APPROVED BY CUSTOMER (AUTHORIZED)	•	

						SPEC.NO	D01000841F-04	
	Alice-					<b>ISSUE DATE</b>	10.19.2018	
DRAWN	chang	CHECKED	Chin-jung APPR	Chin-jung APPRO	APPROVED Chin-jung	APPROVED	EDITION	0
	10/19							<b>REVISION DATI</b>
						E.SPEC	E30900086	
建準電	機工業股份	}有限公司	ſ					
SUNON	WEALTH	I ELECT	<b>RIC MACHI</b>	NE INDU	STRY CO.,	LTD.		
NO. 30,	, LN. 296, X	XINYA RI	D., QIANZHE	N DIST.,	<b>TEL:88</b>	6-7-8135888		
KAOH	KAOHSIUNG CITY 80673, TAIWAN (R.O.C) FAX:886-7-8230505/8230606/8231010							
URL:ht	URL:http://www.sunon.com E-mail: sunon@email.sunon.com.tw							

### DC BRUSHLESS FAN MODEL : UF3F3-500

<sup>● 元</sup> D.C.C. <sup>¬</sup>

章

SUNON1

發行

# **CHARACTERISTICS**

1. Motor Design	:	Single phase, 6-poles Brushless DC motor
2. Insulation Resistance	:	More than 20M ohm between internal stator and
		lead wire(+) measured at DC 100V.
3. Dielectric Strength	:	Applied AC 500V for one minute or AC 600V for
		2 seconds between housing and lead wire(+)
4. Noise Level	:	Measured in a semi-anechoic chamber
		with background noise level below 15
		dB(A). The fan is running in free air with the
		microphone at a distance of one meter
		from the fan intake.
5. Input Power, Current & Speed	:	Measured after continuous 10 minute
		operation at rated voltage in clean air, and
		at ambient temperature of 25 degrees C.
6. Tolerance	:	+20% / -30% on rated power and current.
7. Air Performance	:	Measured by a double chamber. The values
		are recorded when the fan speed has stabilized
		at rated voltage.
建準電機工業股份有限公司	SPE	CC.NO D01000841F-04 REVISION DATE

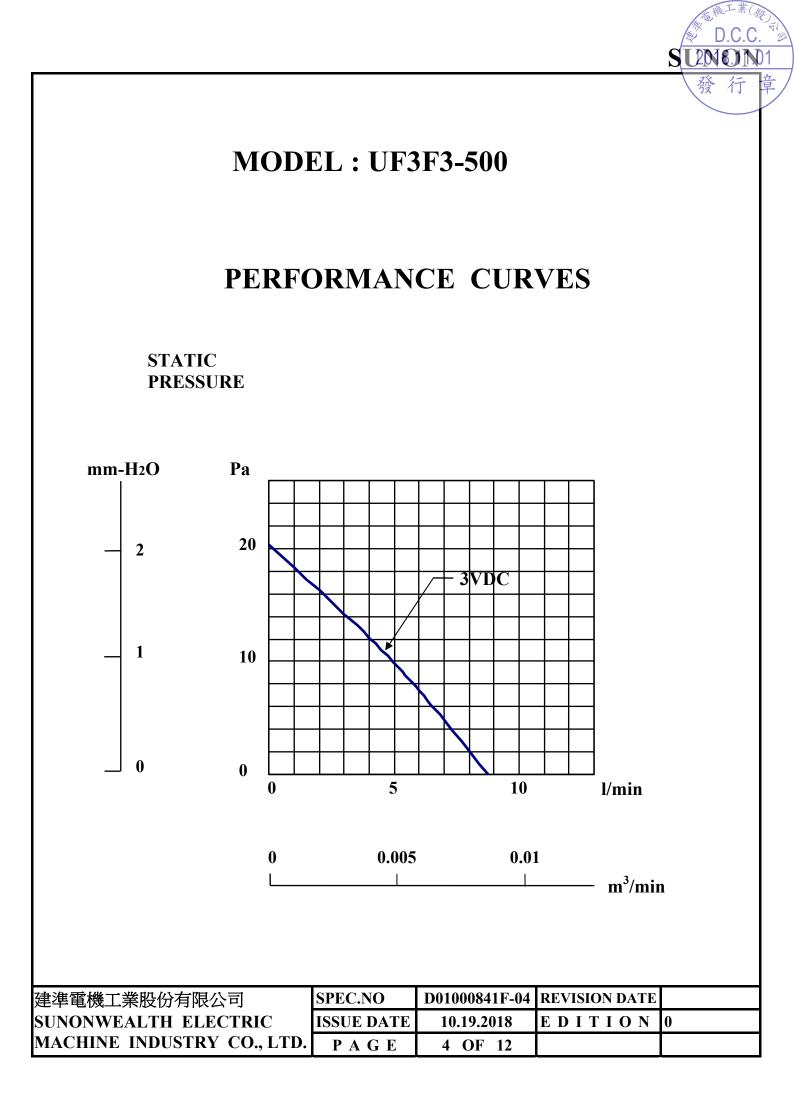
建準電機工業股份有限公司	SPEC.NO	D01000841F-04	<b>REVISION DATE</b>	
SUNONWEALTH ELECTRIC	<b>ISSUE DATE</b>	10.19.2018	ΕΟΙΤΙΟΝ	0
MACHINE INDUSTRY CO., LTD.	PAGE	2 OF 12		

# SPECIFICATIONS

#### **MODEL : UF3F3-500**

1-1. Rated Voltage	: 3 VDC						
1-2. Operating Voltage Range	: 2.0~3.5 VDC						
1-3. Starting Voltage	: 2.0 VDC (25 deg. C POWER ON/OFF)						
1-4. Rated Speed	: 14500 RPM ± 30%						
1-5. Air Delivery	: 8.75 l/min						
1-6. Static Pressure	: 20.36 Pa						
1-7. Rated Current	: 36 mA						
1-8. Rated Power	: 0.1 WATTS						
1-9. Noise Level	: 19.3 dB(A) @ 1M 30.0 dB(A) @ 0.3M						
1-10. Direction of Rotation	: Counter-clockwise viewed from front of fan blade						
1-11. Operating Temperature	: -10 to +70 deg. C						
1-12. Storage Temperature	: -40 to +70 deg. C						
1-13. Bearing System	: Vapo bearing system						
1-14. Weight	: 1.17 g						
1-15. Safety	: CE Approvals						
1-16. Protection	: ☑Automatic Restart Capability Note: In a situation where the fan is locked by an external force while the electricity is on, an increase in coil temperature will be prevented by temporarily turning off the electrical power to the motor. The fan will automatically restart when the locked rotor condition is released. ☑Polarity Protection						
1-17. IP Class : IP55	<ul> <li>According to IEC 60529 (or IEC 34-5) IP standard, the average temperature is 23~24°C and humidity is 67% RH for Dust Water Test. The fan needs to be test and Spray Put in dust box for 8 hours for Dust Test and be sprayed low pressure jets of water from all directions for Spray Water Test. After these 2 tests, which executing by regular standard, the fan will be measured the performance is normal or not. PS. There are different applicative environments and systems by different customers, so please put the product in the most suitable environment to measure the performances.</li> </ul>						
建準電機工業股份有限公司	SPEC.NO     D01000841F-04     REVISION DATE						
SUNONWEALTH ELECTRIC MACHINE INDUSTRY CO., LTD.	ISSUE DATE         10.19.2018         E D I T I O N         0           P A G E         3 OF 12						

SUNON1 發行章



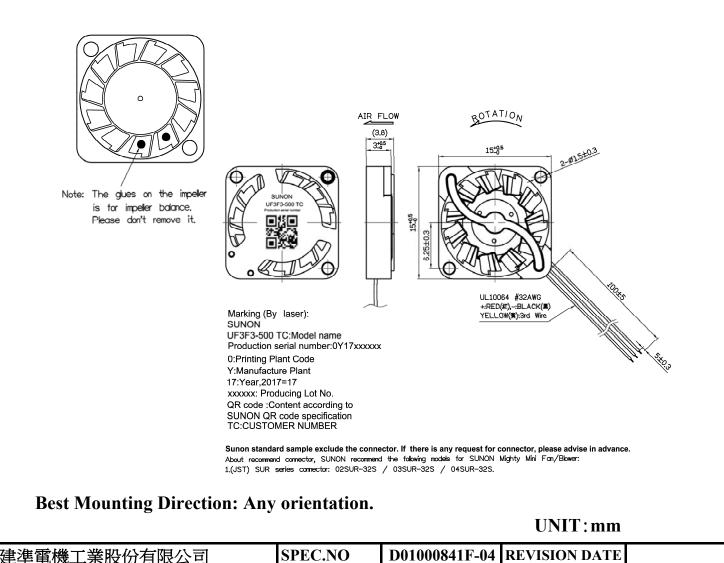
# MATERIAL

**DIMENSIONS** 

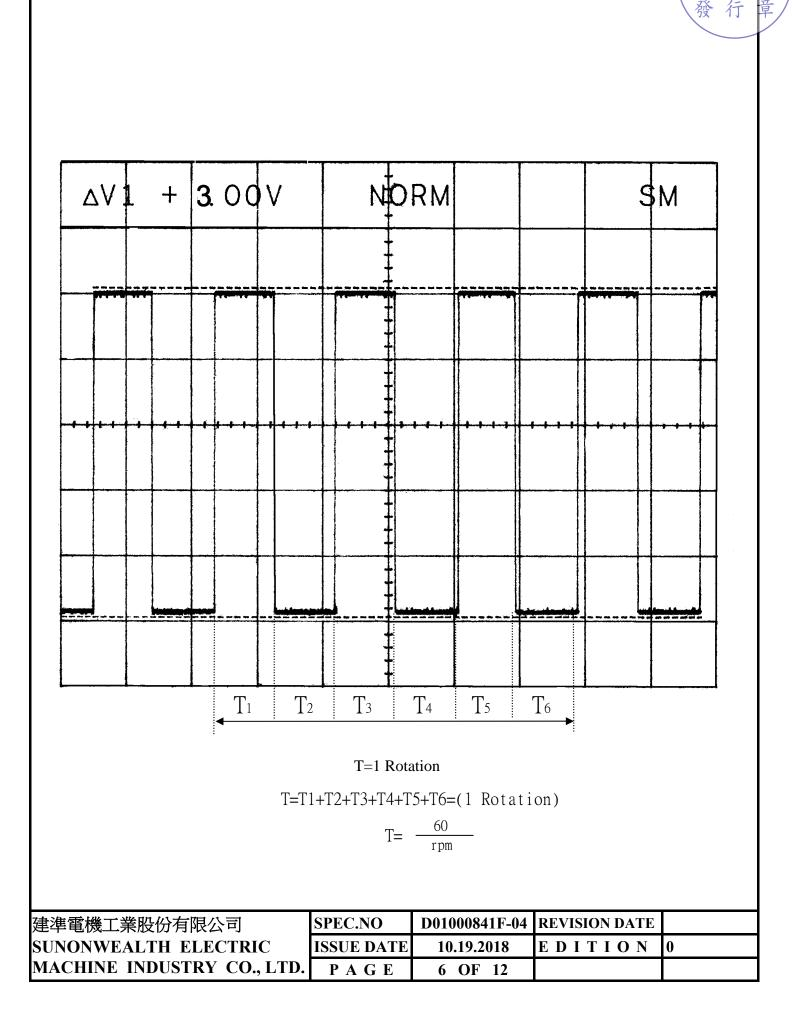
2-1. Frame:Thermoplastic LCP of UL 94V-02-2. Impeller:Thermoplastic LCP of UL 94V-02-3. Lead Wire:UL10064,32 awg,+RED,-BLACK<br/>UL10064,32 awg,YELLOW:3rd Wire

Note: SUNON recommends the screw and torque as below. Please contact SUNON, if any new requirement is requested.

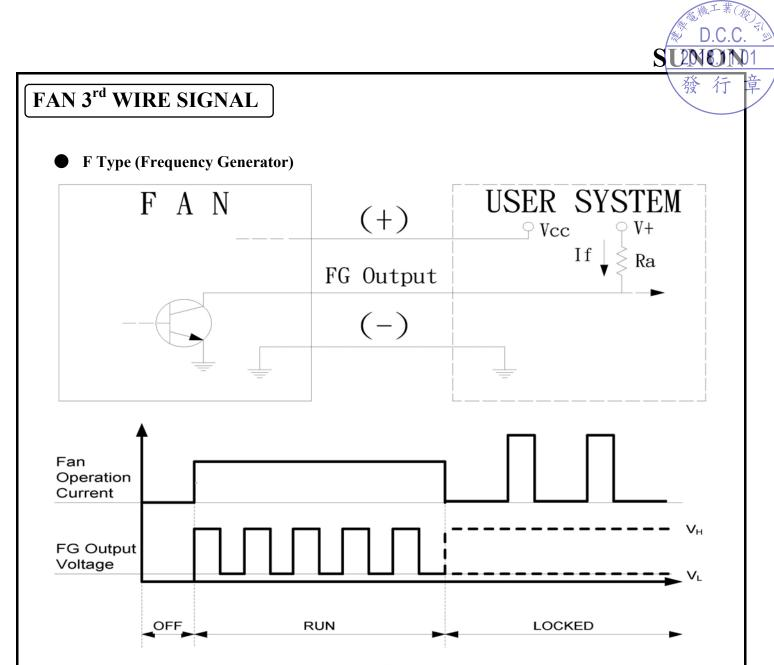
Screw Type		Torque Screw Spec		
(Pan head)		Size	Standard	
Machine screw	0.3~0.5 Kgf-cm	M1.4	JIS B1111-1974	



建準電機工業股份有限公司	SPEC.NO	D01000841F-04	<b>REVISION DATE</b>	
SUNONWEALTH ELECTRIC	<b>ISSUE DATE</b>	10.19.2018	ΕΟΙΤΙΟΝ	0
MACHINE INDUSTRY CO., LTD.	PAGE	5 OF 12		



2018.) NO1



★Electrical Characteristics : (at Ta = 25°C,  $V_{CC}$ =3V)

Parameter		Ratings	Unit	
I arameter	min	typ.	max	Oint
FG Supply Voltage(V+)			3.5	Voltage
FG Output Current (If)			4	mA
FG Output (VL)			0.5	Voltage
FG Output (VH)		V+		Voltage

建準電機工業股份有限公司	SPEC.NO	D01000841F-04	<b>REVISION DATE</b>	
SUNONWEALTH ELECTRIC	<b>ISSUE DATE</b>	10.19.2018	ΕΟΙΤΙΟΝ	0
MACHINE INDUSTRY CO., LTD.	PAGE	7 OF 12		

# ● <u>SU2NON1</u> 發行章

# Notes

#### I .SAFETY

- 1. DO NOT use or operate this fan in excess of the limitations set forth in this specification. SUNON is not responsible for the non-performance of this fan and/or any damages resulting from its use, if it is not used or operated in accordance with the specifications.
- 2. SUNON recommends adding a protection circuit to the product or application in which this fan is installed, such as a thermo-fuse, or current-fuse or thermo-protector. The failure to use such a device may result in smoke, fire, electric shock by insulation degradation in cases of motor lead short circuit, overload, or over voltage, and/or other failure.
- 3. SUNON recommends installing a protection device to the product or application in which this fan is installed if there is a possibility of reverse-connection between VDC (+) and GND (-). The failure to install such a device may result in smoke, fire, and/or destruction, although these conditions may not manifest immediately.
- 4. This fan must be installed and used in compliance with all applicable safety standards and regulations.
- 5. Use proper care when handling and/or installing this fan. Improper handling or installation of this fan may cause damage that could result in unsafe conditions.
- 6. Use proper care during installation and/or wiring. Failure to use proper care may cause damage to certain components of the fan including, but not limited to, the coil and lead wires, which could result in smoke and/or fire.
- 7. DO NOT use power or ground PWM to control the fan speed. If the fan speed needs to be adjusted, please contact SUNON to customize the product design for your application.
- 8. For critical or extreme environments, including non stop operation, please contact SUNON and we will gladly provide assistance with your product selection to ensure an appropriate cooling product for your application.

建準電機工業股份有限公司	SPEC.NO	D01000841F-04	<b>REVISION DATE</b>	
SUNONWEALTH ELECTRIC	<b>ISSUE DATE</b>	10.19.2018	ΕΟΙΤΙΟΝ	0
MACHINE INDUSTRY CO., LTD.	PAGE	8 OF 12		

# Notes



- 1. SUNON offers engineering assistance on fan installation and cooling system design.
- 2. All changes, modifications and/or revisions to the specifications, if any, are incorporated in the attached specifications.
- 3. No changes, modifications and/or revisions to these specifications are effective absent agreement, by both SUNON and the customer, in writing.
- 4. This fan will be shipped in accordance with the attached specification unless SUNON and the customer have agreed otherwise, in writing, as specified in Paragraph 3, above.

#### III. OTHER

- 1. When building your device, please examine thoroughly any variation of EMC, temperature rise, life data, quality, etc. of this product by shock/drop/vibration testing, etc. If there are any problems or accidents in connection with this product, it should be mutually discussed and examined.
- 2. Use proper care when handling this fan. Components such as fan holders or bearings may be damaged, if touched with fingers or other objects. Additionally, static electricity (ESD) may damage the internal circuits of the fan.
- **3.** DO NOT operate this fan in proximity to hazardous materials such as organic silicon, cyanogens, formalin, phenol, or corrosive gas environments including, but not limited to, H2S, SO2, NO2, or Cl2.
- 4. SUNON recommends that you protect this fan from exposure to outside elements such as dust, condensation, humidity or insects. Exposure of this fan to outside elements such as dust, condensation, humidity or insects may affect its performance and may cause safety hazards. SUNON does not warrant against damage to the product caused by outside elements.

Re: The term can be excluded, if the fan has been with IP design and meets customer's IP requirement.

建準電機工業股份有限公司	SPEC.NO	D01000841F-04	<b>REVISION DATE</b>	
SUNONWEALTH ELECTRIC	<b>ISSUE DATE</b>	10.19.2018	ΕΟΙΤΙΟΝ	0
MACHINE INDUSTRY CO., LTD.	PAGE	9 OF 12		

# Notes

- 5. This fan must be installed properly and securely. Improper mounting may cause harsh resonance, vibration, and noise.
- 6. Fan guards may prevent injury during handling or installation of the fan and are available for sale with this fan.
- 7. Unless otherwise noted, all testing of this fan is conducted at 25°C ambient temperature and sixty-five percent (65%) relative humidity.
- 8. DO NOT store this fan in an environment with high humidity. This fan must be stored in accordance with the attached specifications regarding storage temperature. If this fan is stored for more than 6 months, SUNON recommends functional testing before using.
- 9. SUNON reserves the right to use components from multiple sources at its discretion. The use of components from other sources will not affect the specifications as described herein.
- 10.The "Life Expectancy" of this fan has not been evaluated for use in combination with any end application. Therefore, the Life Expectancy Test Reports (L10 and MTTF Report) that relate to this fan are only for reference.

#### VI. WARRANTY

This fan is warranted against all defects which are proved to be fault in our workmanship and material for one year from the date of our delivery. The sole responsibility under the warranty shall be limited to the repair of the fan or the replacement thereof, at SUNON's sole discretion. SUNON will not be responsible for the failures of its fans due to improper handing, misuse or the failure to follow specifications or instructions for use. In the event of warranty claim, the customer shall immediately notify SUNON for verification. SUNON will not be responsible for any consequential damage to the customer's equipment as a result of any fans proven to be defective.

建準電機工業股份有限公司	SPEC.NO	D01000841F-04	<b>REVISION DATE</b>	
SUNONWEALTH ELECTRIC	<b>ISSUE DATE</b>	10.19.2018	ΕΟΙΤΙΟΝ	0
MACHINE INDUSTRY CO., LTD.	PAGE	10 OF 12		

### **Declaration of Restricted Materials**

SUNONWEALTH ELECTRIC MACHINE INDUSTRY CO., LTD.

#### Control declaration of environment- related substances/ materials

1. In accordance with the Restriction of Hazardous Substances (RoHS) Directive 2011/65/EU and specific market requirements, SUNON Halogen-Free Product have complied with law and discipline not to employ the forbidden substances, and restrict the allowable concentration of some limited substances deliberately in our components.

D.C.C.

行

101

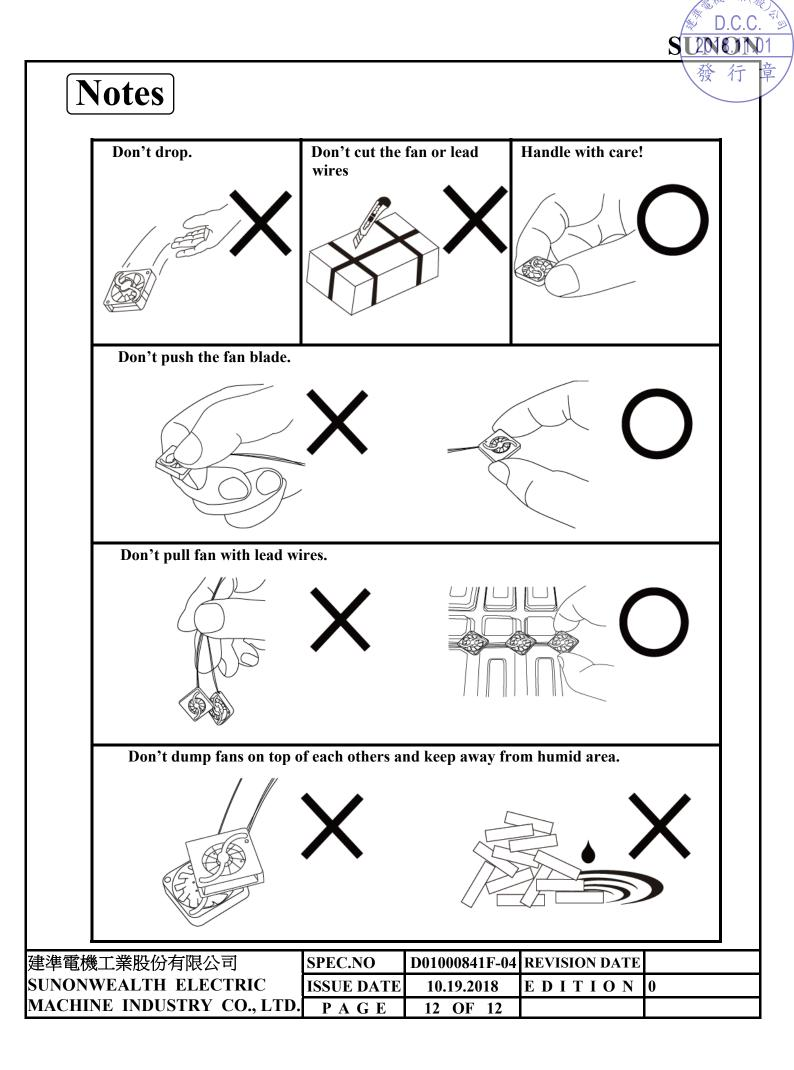
S

發

	Substance						Criteria	
1	CFCs & HCFCs (ozone depleting substances)					Forbidden		
2	Chlorinated Organic Solvent				Forbidden			
	Lead and its compounds	Plastic (Frame, Impeller, wire harness, etc.)		c.)	<100ppm			
		Solder			<1000ppm			
3		Steel alloy			<3500ppm			
		Aluminium alloy			<4000ppm			
		Copper alloy			<4wt%			
	Cadmium and its compounds	Solder			<20ppm			
4		Parts composed of metals containing zinc (e.g. brass, zinc for die casting)			<100ppm			
		Plastic			<5ppm			
5	PBBs and PBDEs					Forbidden		
6	PCB and PCT					Forbidden		
0 7	CP, Short-chain Chlorinated paraffins C10-13, Cl ≥48 wt%					Forbidden		
/ 8	Mirex				Forbidden			
<u> </u>	PCN				Forbidden			
9 10	Hexavalent Chromium compounds							
10	Mercury and its compounds					<100ppm Forbidden		
11	Asbestos					Forbidden		
12						Forbidden		
13	Organic Tin compounds					Forbidden		
14	Azo compounds TRDR A in external according points of products (RCR is exempted)							
	TBBP-A in external case plastic parts of products (PCB is exempted)           Nickeling to the second secon					<1000ppm		
16 17	Nickel in external case parts, which are likely to result in prolonged skin exposure					<1000ppm		
	Hexabromocyclododecane (HBCDD)					<1000ppm		
18	Di-butyl Phthalate (DBP)					<1000ppm		
19	Benzyl butyl Phthalate (BBP)					<1000ppm		
20	Di-ethylhexyl Phthalate (DEHP)					<1000ppm		
21	Di-isobutyl Phthalate (DIBP) Brominated/chlorinated flame retardants (other than PBBs or PBDEs),					<1000ppm		
22					Br<900ppm Cl<900ppm			
22	insulator.				Br+Cl<1500ppm			
						BaP < 20ppm		
23	PAHs and its 16 compounds in unusual contact material					Total <200ppm		
24	PCB and electroplating material, PFOS content complianced with 2006/122/EC					PFOS ≤1000ppr coating material PFOS ≤ 1µg/m <sup>2</sup>		
準電機工業股份有限公司			SPEC.NO	D01000841F-04	<b>REVISION DATE</b>			
NONWEALTH ELECTRIC			<b>ISSUE DATE</b>	10.19.2018	EDITION 0		0	

PAGE

11 OF 12



### **X-ON Electronics**

Largest Supplier of Electrical and Electronic Components

Click to view similar products for DC Fans category:

Click to view products by Sunon manufacturer:

Other Similar products are found below :

614R AUB0612L AFB0948HH-S687 G2E085-AA05-10 4318/12T AUB0912H-F00 3412N/2ME W2G110-AM39-01 8412GLV 8412NGL-12 6448-384 4114N/17-251 4318/2R 4412F/2D 424JMU 4414/2HH 4112 N/12GL-175 9GA0912F402 9GA0812B20011 AFB0824SHBAV1 DV5214/2NP-230 9GA0912H4021 THC1548MGDJJ 9GA0812B2001 GFB1224SHG 8500NU 9WG1212E101-E 3241.124 DC0401012V2B-3T0 ASFP14391 ASFP64371 ASFP64391 ASFP84391 ASFP92391 9A0612G402 AD5012HB-C71 AD5012MB-C71 ASFP84372 ASFP64372 31100-000440-RS 026758A 514F MEC0381V1-000U-G99 4292 MF60152V1-1000U-G99 3610KL-04W-B50-D00 109P0412K3023 EE92251B1-000U-F99 8218J/2H4P PF60381B1-000U-S99