




## 8A, 200V - 600V Glass Passivated Super Fast Rectifiers

#### **FEATURES**

- Glass passivated chip junction
- High efficiency, Low VF
- High current capability
- High reliability
- High surge current capability
- Compliant to RoHS Directive 2011/65/EU and in accordance to WEEE 2002/96/EC
- Halogen-free according to IEC 61249-2-21







#### **MECHANICAL DATA**

Case: TO-220AC

Molding compound: UL flammability classification rating 94V-0

Part no. with suffix "H" means AEC-Q101 qualified

Packing code with suffix "G" means green compound (halogen-free) **Terminal:** Matte tin plated leads, solderable per JESD22-B102

Meet JESD 201 class 2 whisker test

Polarity: As marked

**Mounting torque:** 0.56 Nm max. **Weight:** 1.8 g (approximately)

## TO-220AC



MAXIMUM RATINGS AND ELECTRICAL CHARACTERISTICS (T <sub>A</sub> =25°C unless otherwise noted)						
PARAMETER	SYMBOL	MUR820	MUR840	MUR860	UNIT	
Maximum repetitive peak reverse voltage	$V_{RRM}$	200	400	600	V	
Maximum RMS voltage	$V_{RMS}$	140	280	420	V	
Maximum DC blocking voltage	$V_{DC}$	200	400	600	V	
Maximum average forward rectified current	I <sub>F(AV)</sub>	8			Α	
Peak forward surge current, 8.3 ms single half sine-wave superimposed on rated load	I <sub>FSM</sub>	100			А	
Maximum instantaneous forward voltage (Note 1) $I_F$ =8 A	V <sub>F</sub>	0.975	1.30	1.70	V	
Maximum reverse current @ rated $V_R$ $T_J$ =25°C $T_J$ =100°C	I <sub>R</sub>	5 250			μA	
Maximum reverse recovery time (Note 2)	t <sub>rr</sub>	25	50		ns	
Typical thermal resistance	$R_{ heta JC}$	3	2		°C/W	
Operating junction temperature range	TJ	-55 to +175			°C	
Storage temperature range	T <sub>STG</sub>	-55 to +175			°C	

Note 1: Pulse test with PW=300 $\mu$ s, 1% duty cycle Note 2: Test conditions:  $I_F$ =0.5A,  $I_R$ =1.0A,  $I_{RR}$ =0.25A



ORDERING INFORMATION						
PART NO.	PART NO. SUFFIX	PACKING CODE	PACKING CODE SUFFIX <sup>(*)</sup>	PACKAGE	PACKING	
MUR8x0 (Note 1)	Н	C0	G	TO-220AC	50 / Tube	

Note 1: "x" defines voltage from 200V (MUR820) to 600V (MUR860)

<sup>\*:</sup> Optional available

EXAMPLE						
EXAMPLE P/N	P/N PART NO. SUFFIX PACKING CODE		PACKING CODE	PACKING CODE SUFFIX DESCRIPTION		
MUR820HC0G	MUR820	Н	CO	G	AEC-Q101 qualified Green compound	

#### **RATINGS AND CHARACTERISTICS CURVES**

(T<sub>A</sub>=25°C unless otherwise noted)

FIG.1 MAXIMUM FORWARD CURRENT DERATING CURVE

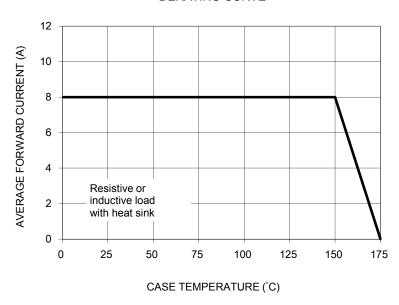


FIG. 2 MAXIMUM NON-REPETITIVE FORWARD SURGE CURRENT

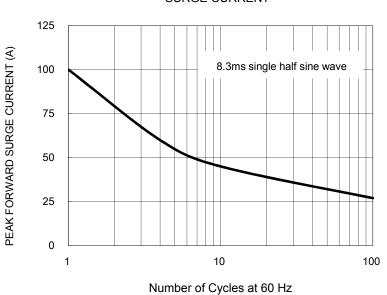


FIG. 3 TYPICAL INSTANTANEOUS FORWARD CHARACTERISTICS

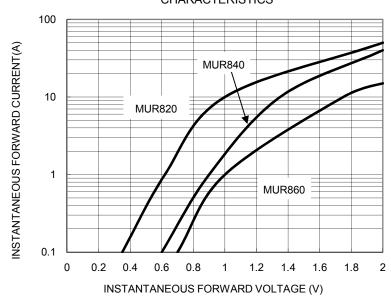
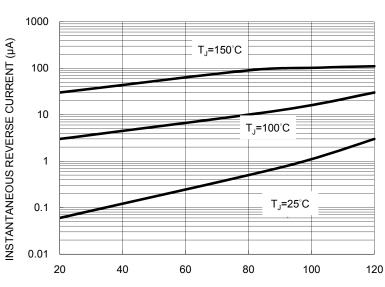


FIG. 4 TYPICAL REVERSE CHARACTERISTICS

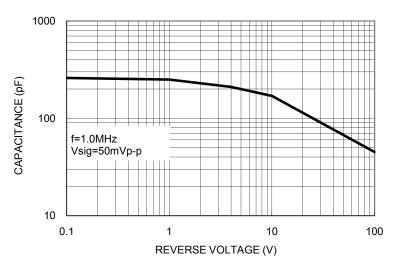


PERCENT OF RATED PEAK REVERSE VOLTAGE.(%)

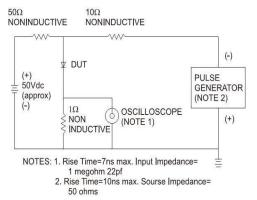


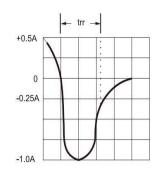


FIG. 5 TYPICAL JUNCTION CAPACITANCE

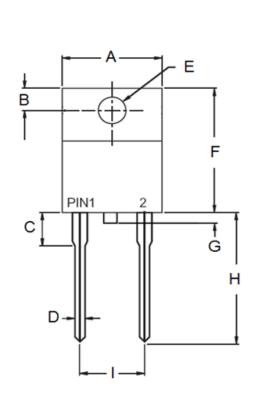


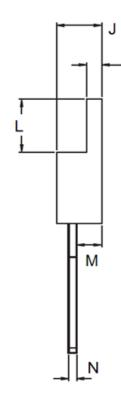
#### FIG.6 REVERSE RECOVERY TIME CHARACTERISTIC AND TEST CIRCUIT DIAGRAM





# PACKAGE OUTLINE DIMENSIONS TO-220AC





DIM.	Unit	(mm)	Unit (inch)		
	Min	Max	Min	Max	
Α	-	10.50	-	0.413	
В	2.62	3.44	0.103	0.135	
С	2.80	4.20	0.110	0.165	
D	0.68	0.94	0.027	0.037	
Е	3.54	4.00	0.139	0.157	
F	14.60	16.00	0.575	0.630	
G	0.00	1.60	0.000	0.063	
Н	13.19	14.79	0.519	0.582	
I	4.95	5.20	0.195	0.205	
J	4.42	4.76	0.174	0.187	
K	1.14	1.40	0.045	0.055	
L	5.84	6.86	0.230	0.270	
М	2.20	2.80	0.087	0.110	
N	0.35	0.64	0.014	0.025	

#### **MARKING DIAGRAM**



P/N = Marking Code
G = Green Compound
YWW = Date Code
F = Factory Code



#### **Notice**

Specifications of the products displayed herein are subject to change without notice. TSC or anyone on its behalf, assumes no responsibility or liability for any errors or inaccuracies.

Information contained herein is intended to provide a product description only. No license, express or implied, to any intellectual property rights is granted by this document. Except as provided in TSC's terms and conditions of sale for such products, TSC assumes no liability whatsoever, and disclaims any express or implied warranty, relating to sale and/or use of TSC products including liability or warranties relating to fitness for a particular purpose, merchantability, or infringement of any patent, copyright, or other intellectual property right.

The products shown herein are not designed for use in medical, life-saving, or life-sustaining applications. Customers using or selling these products for use in such applications do so at their own risk and agree to fully indemnify TSC for any damages resulting from such improper use or sale.

### **X-ON Electronics**

Largest Supplier of Electrical and Electronic Components

Click to view similar products for Rectifiers category:

Click to view products by Taiwan Semiconductor manufacturer:

Other Similar products are found below:

70HFR40 RL252-TP 150KR30A 1N5397 NTE5841 NTE6038 SCF5000 1N4002G 1N4005-TR JANS1N6640US 481235F

RRE02VS6SGTR 067907F MS306 70HF40 T110HF60 T85HFL60S02 US2JFL-TP A1N5404G-G CRS04(T5L,TEMQ) ACGRA4007-HF

ACGRB207-HF CLH03(TE16L,Q) ACGRC307-HF ACEFC304-HF NTE6356 NTE6359 NTE6002 NTE6023 NTE6039 NTE6077

85HFR60 40HFR60 1N1186RA 70HF120 85HFR80 D126A45C SCF7500 D251N08B SCHJ22.5K SM100 SCPA2 SCH10000 SDHD5K

VS-12FL100S10 ACGRA4001-HF D1821SH45T PR D1251S45T NTE5990 NTE6358