

Taiwan Semiconductor

Surface Mount Fast Recovery Rectifiers

FEATURES

- Glass passivated chip junction
- Ideal for automated placement
- Fast switching for high efficiency
- Moisture sensitivity level: level 1, per J-STD-020
- Compliant to RoHS Directive 2011/65/EU and in accordance to WEEE 2002/96/EC
- Halogen-free according to IEC 61249-2-21 definition



DO-214AC (SMA)





MECHANICAL DATA

Case: DO-214AC (SMA)

Molding compound, UL flammability classification rating 94V-0

Base P/N with suffix "G" on packing code - Green compound (halogen-free)

Base P/N with prefix "H" on packing code - AEC-Q101 qualified **Terminal:** Matte tin plated leads, solderable per JESD22-B102

Meet JESD 201 class 1A whisker test

with prefix "H" on packing code meet JESD 201 class 2 whisker test

Polarity: Indicated by cathode band **Weight:** 0.06 g (approximately)

MAXIMUM RATINGS AND ELECTRICAL CHARA	- LIKIOTIOO	(· A 0	, C dim					1	ı	
PARAMETER	SYMBOL	RS	RS	RS	RS	RS	RS	RS	UNIT	
FARAIVILIER	STIVIBOL	1A	1B	1D	1G	1J	1K	1M	CIVIT	
Maximum repetitive peak reverse voltage	V_{RRM}	50	100	200	400	600	800	1000	V	
Maximum RMS voltage	V_{RMS}	35	70	140	280	420	560	700	V	
Maximum DC blocking voltage	V_{DC}	50	100	200	400	600	800	1000	V	
Maximum average forward rectified current	I _{F(AV)}	1		•	Α					
Peak forward surge current, 8.3 ms single half sine-wave superimposed on rated load	I _{FSM}	30				А				
Maximum instantaneous forward voltage (Note 1) @ 1 A	V _F	1.3				٧				
Maximum reverse current @ rated VR T_J =25 $^{\circ}$ C T_J =125 $^{\circ}$ C	I _R	5 50				μΑ				
Maximum reverse recovery time (Note 2)	Trr	Trr 150			250	50	00	ns		
Typical junction capacitance (Note 3)	Cj	10		pF						
Typical thermal resistance	R _{eJC} R _{eJA}	32 105			°C/W					
Operating junction temperature range	TJ	- 55 to +150			οС					
Storage temperature range	T _{STG}	- 55 to +150						οС		

Note 1: Pulse test with PW=300µs, 1% duty cycle

Note 2: Reverse Recovery Test Conditions: I_F=0.5A, I_R=1.0A, I_{RR}=0.25A

Note 3: Measured at 1 MHz and Applied Reverse Voltage of 4.0V D.C.





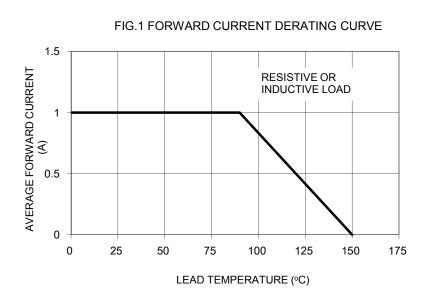
ORDERING INFORMATION					
PART NO.	AEC-Q101	PACKING CODE	GREEN COMPOUND	PACKAGE	PACKING
	QUALIFIED		CODE		
	Prefix "H"	R3	Suffix "G"	SMA	1,800 / 7" Plastic reel
		R2		SMA	7,500 / 13" Paper reel
		M2		SMA	7,500 / 13" Plastic reel
RS1x	FIGUX II	F3		Folded SMA	1,800 / 7" Plastic reel
(Note 1)		F2		Folded SMA	7,500 / 13" Paper reel
		F4		Folded SMA	7,500 / 13" Plastic reel
	N/A	E3		Clip SMA	1,800 / 7" Plastic reel
		E2		Clip SMA	7,500 / 13" Plastic reel

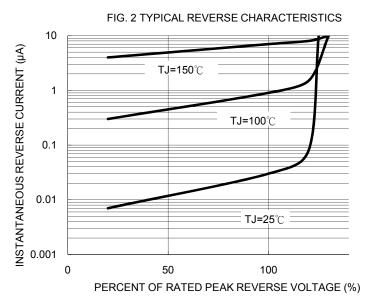
Note 1: "x" defines voltage from 50V (RS1A) to 1000V (RS1M)

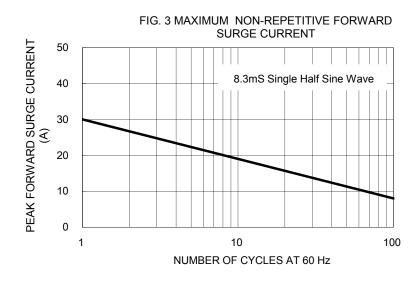
EXAMPLE						
PREFERRED P/N	PART NO.	AEC-Q101 QUALIFIED	PACKING CODE	GREEN COMPOUND CODE	DESCRIPTION	
RS1M R3	RS1M		R3			
RS1M R3G	RS1M		R3	G	Green compound	
RS1MHR3	RS1M	Н	R3		AEC-Q101 qualified	

RATINGS AND CHARACTERISTICS CURVES

(TA=25°C unless otherwise noted)







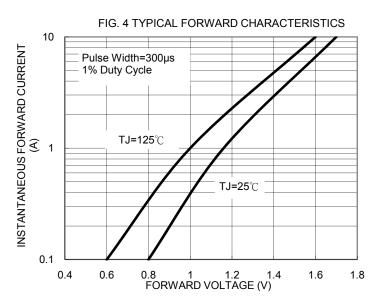
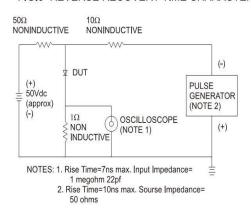
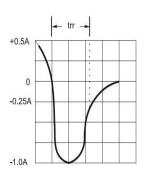




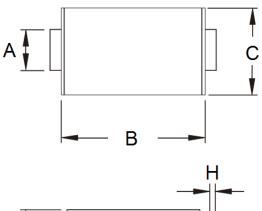


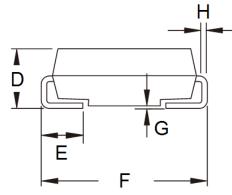
FIG.6- REVERSE RECOVERY TIME CHARACTERISTIC AND TEST CIRCUIT DIAGRAM





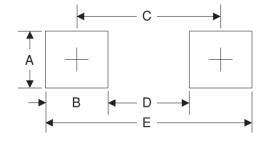
PACKAGE OUTLINE DIMENSIONS





DIM.	Unit	(mm)	Unit (inch)		
DIWI.	Min	Max	Min	Max	
Α	1.27	1.58	0.050	0.062	
В	4.06	4.60	0.160	0.181	
С	2.29	2.83	0.090	0.111	
D	1.99	2.50	0.078	0.098	
E	0.90	1.41	0.035	0.056	
F	4.95	5.33	0.195	0.210	
G	0.10	0.20	0.004	0.008	
Н	0.15	0.31	0.006	0.012	

SUGGESTED PAD LAYOUT



Symbol	Unit (mm)	Unit (inch)
Α	1.68	0.066
В	1.52	0.060
С	3.93	0.155
D	2.41	0.095
E	5.45	0.215

MARKING DIAGRAM



P/N = Specific Device Code G = Green Compound YW = Date Code

F = Factory Code





Notice

Specifications of the products displayed herein are subject to change without notice. TSC or anyone on its behalf, assumes no responsibility or liability for any errors inaccuracies.

Information contained herein is intended to provide a product description only. No license, express or implied,to any intellectual property rights is granted by this document. Except as provided in TSC's terms and conditions of sale for such products, TSC assumes no liability whatsoever, and disclaims any express or implied warranty, relating to sale and/or use of TSC products including liability or warranties relating to fitness for a particular purpose, merchantability, or infringement of any patent, copyright, or other intellectual property right.

The products shown herein are not designed for use in medical, life-saving, or life-sustaining applications. Customers using or seling these products for use in such applications do so at their own risk and agree to fully indemnify TSC for any damages resulting from such improper use or sale.

Document Number: DS_D1405049 Version: H14

X-ON Electronics

Largest Supplier of Electrical and Electronic Components

Click to view similar products for Rectifiers category:

Click to view products by Taiwan Semiconductor manufacturer:

Other Similar products are found below:

70HFR40 RL252-TP 150KR30A 1N5397 NTE5841 NTE6038 SCF5000 1N4002G 1N4005-TR JANS1N6640US 481235F
RRE02VS6SGTR 067907F MS306 70HF40 T85HFL60S02 US2JFL-TP A1N5404G-G CRS04(T5L,TEMQ) ACGRA4007-HF
ACGRB207-HF CLH03(TE16L,Q) ACGRC307-HF ACEFC304-HF NTE6356 NTE6359 NTE6002 NTE6023 NTE6039 NTE6077
85HFR60 40HFR60 70HF120 85HFR80 D126A45C SCF7500 D251N08B SCHJ22.5K SM100 SCPA2 SCH10000 SDHD5K VS12FL100S10 ACGRA4001-HF D1821SH45T PR D1251S45T NTE5990 NTE6358 NTE6162 NTE5850