

SEMICONDUCTOR

200mW SOD-323 SURFACE MOUNT Small Outline Flat Lead Plastic Package High Voltage Switching Diode

Absolute Maximum Ratings T_A = 25°C unless otherwise noted

Symbol Parameter		Value	Units
P _D	Power Dissipation	200	mW
V_{RRM}	Maximum Repetitive Reverse Voltage	250	V
T _{STG}	Storage Temperature Range	-65 to +150	°C
ΤJ	Operating Junction Temperature	+150	°C
I _{F (AV)}	Average Rectified Forward Current	200	mA
I _{FSM}	Non-repetitive Peak Forward Current Pulse Width = 1.0 Second Pulse Width = 1.0 µsecond	1.0 4.0	A A

These ratings are limiting values above which the serviceability of the diode may be impaired.

SOD-323 Flat Lead

Anode

Green Product

Specification Features:

- Flat Lead SOD-323 Small Outline Plastic Package
- Surface Device Type Mounting
- Moisture Sensitivity Level 1
- RoHS Compliant
- Green EMC
- Matte Tin(Sn) Lead Finish
- Band Indicates Cathode

DEVICE MARKING CODE:

Cathode

Device Type	Device Marking					
BAV19WS	S5					
BAV20WS	S6					
BAV21WS	S7					

ELECTRICAL SYMBOL

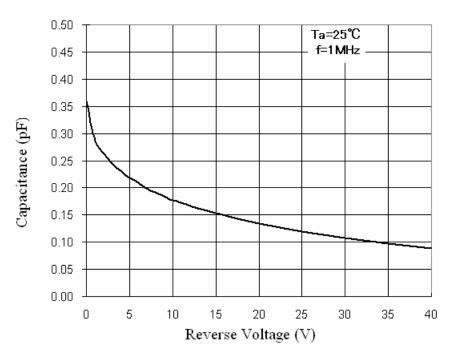
Electrical Characteristics $T_A = 25$ °C unless otherwise noted

Symbol	Parameter		Test Condition	Limits		Unit
Symbol			rest Condition	Min	Max	Oill
B _V	Breakdown Voltage	BAV19WS	I _R =100μA	120		Volts
		BAV20WS		200		Volts
		BAV21WS		250		Volts
I _R	Reverse Leakage Current	BAV19WS	V _R =100V		100	nA
		BAV20WS	V _R =150V		100	nA
		BAV21WS	V _R =200V		100	nA
V _F	Forward Voltage		I _F =100mA		1.0	Volts
			I _F =200mA		1.25	Volts
T _{RR}	Reverse Recovery Time		I _F =I _R =30mA			
			R _L =100Ω		50	nS
			I _{RR} =3mA			
С	Capacitance		V _R =0V, f=1M _{HZ}		5.0	pF

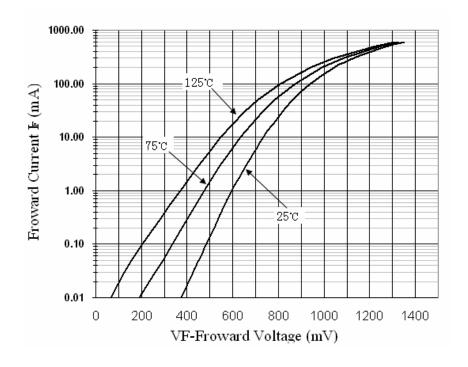


Typical Performance Characteristics

Total Capacitance

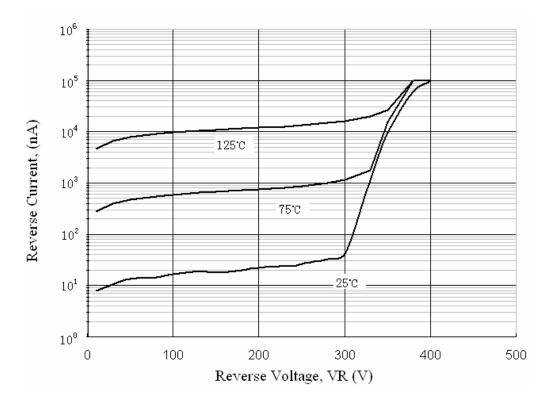


Forward Voltage vs Ambient Temperature



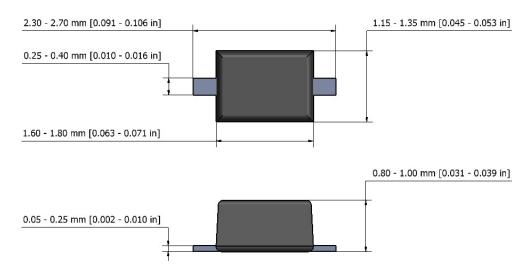


Reverse Current vs Reverse VoltageReverse





SOD-323 Package Outline



NOTE: The above package outline is similar to JEITA SC-90.

This datasheet presents technical data of Tak Cheong's Switching Diodes. Complete specifications for the individual devices are provided in the form of datasheets. A comprehensive Selector Guide is included to simplify the task of choosing the best set of components required for a specific application. For additional information, please visit our website http://www.takcheong.com.

Although information in this datasheet has been carefully checked, no responsibility for the inaccuracies can be assumed by Tak Cheong. Please consult your nearest Tak Cheong's sales office for further assistance.

Tak Cheong reserves the right to make changes without further notice to any products herein to further improve reliability, function or design, cost and productivity.

TAK CHEONG ® and are registered trademarks of Tak Cheong Electronics (Holdings) Co., Ltd.

X-ON Electronics

Largest Supplier of Electrical and Electronic Components

Click to view similar products for Diodes - General Purpose, Power, Switching category:

Click to view products by Tak Cheong manufacturer:

Other Similar products are found below:

MMBD3004S-13-F RD0306T-H DSE010-TR-E BAV17-TR BAV19-TR 1N3611 NTE156A NTE574 NTE6244 1SS181-TP 1SS193,LF 1SS400CST2RA SDAA13 SHN2D02FUTW1T1G LS4151GS08 1N4449 1N456A 1N4934-E3/73 1N914B 1N914BTR 1SS226-TP RFUH20TB3S D291S45T BAV300-TR BAW56DWQ-7-F BAW75-TAP MM230L-CAA IDW40E65D1 JAN1N3600 LL4151-GS18 053684A SMMSD4148T3G 707803H NSVDAN222T1G CDSZC01100-HF LL4150-M-08 BAV199E6433HTMA1 BAS28-7 BAW56HDW-13 BAS28 TR VS-HFA04SD60STR-M3 NSVM1MA152WKT1G RGP30D-E3/73 BAV99TQ-13-F BAS21DWA-7 NTE6250 NTE582-4 NTE582-6 MMDB30-E28X VS-HFA04SD60SL-M3