

400mW SOD-123 SURFACE MOUNT Small Outline Flat Lead Plastic Package High Voltage & High Conductance Fast Switching Diode

Absolute Maximum Ratings $T_A = 25^{\circ}\text{C}$ unless otherwise noted

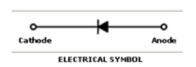
The state of the s							
Symbol	Parameter	Value	Units				
P _D	P _D Power Dissipation		mW				
T _{STG}	Storage Temperature Range	-65 to +150	°C				
TJ	Operating Junction Temperature	Temperature +150					
V _{RRM}	V _{RRM} Repetitive Peak Reverse Voltage		V				
I _{F(AV)}	Average Rectified Forward Current	200	mA				

These ratings are limiting values above which the serviceability of the diode may be impaired.

Green Product



SOD-123 Flat Lead



Specification Features:

- Fast Switching Diode
- General Purpose Diodes High Voltage Application Diodes
- Flat Lead SOD-123 Small Outline Plastic Package
- Surface Device Type Mounting
- RoHS Compliant
- Green EMC
- Matte Tin(Sn) Lead Finish
- Band Indicates Cathode

DEVICE MARKING CODE:

Device Type	Device Marking		
BAV19W	H1		
BAV20W	H2		
BAV21W	H3		

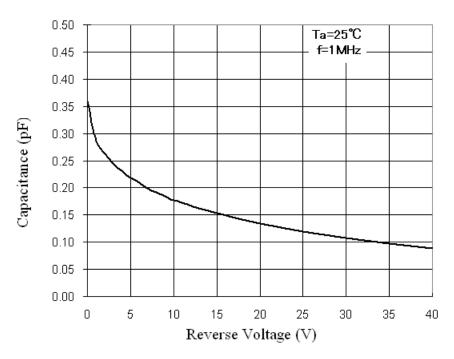
Electrical Characteristics $T_A = 25$ °C unless otherwise noted

Symbol	Parameter		Test Condition	Limits		Unit
			rest Condition	Min	Max	Unit
B _V	Breakdown Voltage	BAV19W	I _R =100μA	120		Volts
		BAV20W		200		Volts
		BAV21W		250		Volts
I _R	Reverse Leakage Current	BAV19W	V _R =100V		100	nA
		BAV20W	V _R =150V		100	nA
		BAV21W	V _R =200V		100	nA
V _F	Forward Voltage		I _F =100mA		1.0	Volts
			I _F =200mA		1.25	Volts
T _{RR}	Reverse Recovery Time		I _F =I _R =30mA			
			R _L =100Ω		50	nS
			I _{RR} =3mA			
С	Capacitance		V _R =0V, f=1M _{HZ}		5.0	pF

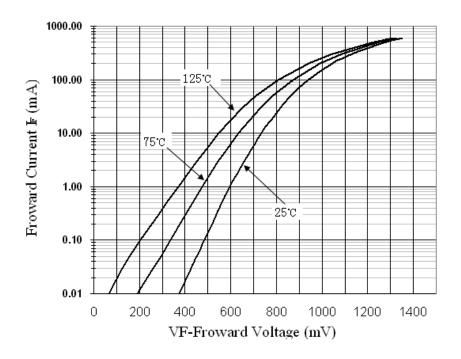


Typical Performance Characteristics

Total Capacitance

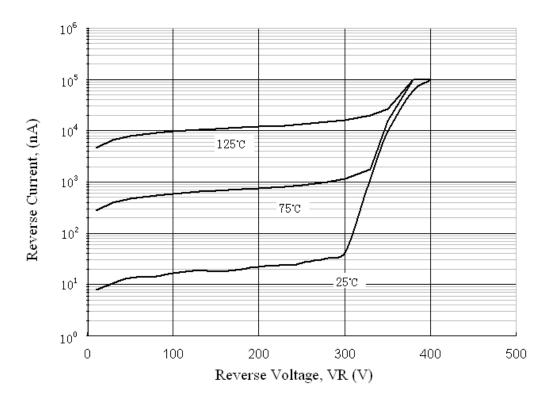


Forward Voltage vs Ambient Temperature



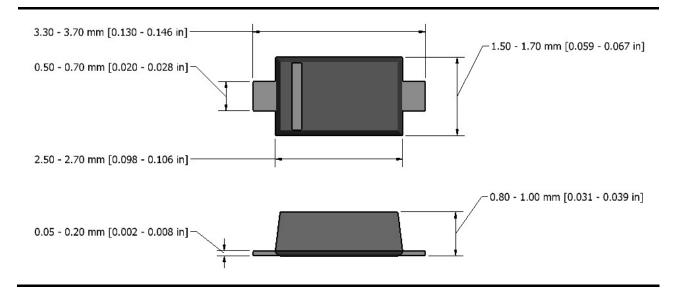


Reverse Current vs Reverse VoltageReverse





Flat Lead SOD-123 Package Outline







NOTICE

The information presented in this document is for reference only. Tak Cheong reserves the right to make changes without notice for the specification of the products displayed herein.

The product listed herein is designed to be used with ordinary electronic equipment or devices, and not designed to be used with equipment or devices which require high level of reliability and the malfunction of with would directly endanger human life (such as medical instruments, transportation equipment, aerospace machinery, nuclear-reactor controllers, fuel controllers and other safety devices), Tak Cheong Semiconductor Co., Ltd., or anyone on its behalf, assumes no responsibility or liability for any damagers resulting from such improper use of sale.

This publication supersedes & replaces all information reviously supplied. For additional information, please visit our website http://www.takcheong.com, or consult your nearest Tak Cheong's sales office for further assistance.

Number: DB-100 April 14, 2008 / A

X-ON Electronics

Largest Supplier of Electrical and Electronic Components

Click to view similar products for Diodes - General Purpose, Power, Switching category:

Click to view products by Tak Cheong manufacturer:

Other Similar products are found below:

MMBD3004S-13-F RD0306T-H BAV17-TR BAV19-TR 1N3611 NTE156A NTE574 NTE6244 1SS181-TP 1SS193,LF 1SS400CST2RA SDAA13 SHN2D02FUTW1T1G LS4151GS08 1N4449 1N456A 1N4934-E3/73 1N914B 1N914BTR 1SS226-TP RFUH20TB3S D291S45T BAV300-TR BAW56DWQ-7-F BAW75-TAP MM230L-CAA IDW40E65D1 JAN1N3600 LL4151-GS18 053684A SMMSD4148T3G 707803H NSVDAN222T1G CDSZC01100-HF LL4150-M-08 BAV199E6433HTMA1 BAS28-7 BAW56HDW-13 BAS28 TR VS-HFA04SD60STR-M3 NSVM1MA152WKT1G RGP30D-E3/73 BAV99TQ-13-F BAS21DWA-7 NTE6250 NTE582-4 NTE582-6 MMDB30-E28X VS-HFA04SD60SL-M3 IDP20C65D2XKSA1