

Corporation of America

Model

PAM250

250 Watts_{max} output power

Power Factor Correction

Single Output

Electrical Specifications

Input Voltage: 85-132/180-264 VAC, 47-63 Hz, 1 phase

Input Current: <6A RMS @ 115 VAC @ full load

<3A RMS @ 230 VAC @ full load

Inrush Current: <35A, pk @ 265 VAC @ cold start

<75A, pk @ 132 VAC @ cold start

Harmonic Distortion: Meets EN61000-3-2 for Class A

EMI Filtering: Meets CISPR 11 and 22 and FCC Part 15

Class B (conducted)

Input Protection: Internal AC line fuse; 250 VAC, 8A

Output Power: 250W with 25CFM air; 130W Convection

Line Regulation: $\pm 0.3\%$ Load Regulation: $\pm 0.5\%$

PARD: <1% or 50mV;

20MHz bandwidth

Hold-up Time: 16 ms @ full load (120 VAC)

Output Polarity: Output is floating Minimum Load: 0% of rated load

Transient Response: 3% for 25% load change @ 1A/µs;

50% duty cycle 50/60 Hz

Output Rise Time: <100 ms (10% to 90%)

Current Limit: 105-130% of rated current; Hiccup

Remote Sense: Compensates for up to 250mV of total cable

drop


Remote On/Off: Optional Leakage Current: < 300 µA **Switch Mode Power Supply**



TESTED

Medical Grade Certifications

Highly
Accelerated
Life
Testing



Thermal Shutdown Standard

DC OK: Standard; Open Collector

Turn-on Delay: <1 second after application of AC Input

Stability: <0.1% for 8 hours

after 1/2-hour warm up

Isolation: $>20 \text{ M}\Omega$ @ 100 VDC between output

terminals and chassis ground

AC Power Fail: TTL_{LOW} logic "0" at least 2 ms before output drops 5%; Open collector

Overvoltage Protect: Factory set, 125% ±5%,

cycle AC to reset

Reverse Voltage: Output has reverse voltage protection;

Reverse current limited to 100% of output

rating

Efficiency: Up to 85%

MTBF: MIL-STD-HDBK 217E

>200,000 hours @ 25°C Highly Accelerated Life Testing

Available Voltage Outputs*

Voltage	Voltages	Continuous Current
Voltage Codes	Voltages (Volts)	Current (Amps)
-4	12.0	21
-5	15.0	17
-6	24.0	10.5
-7	28.0	9.0
-8	36.0	7.2
-9	48.0	5.5

^{*} Consult factory for other voltages and OEM quantities. Note: Standard models are shown **bold**

PART # STRUCTURE:

MODEL - VOLTAGE CODE - OPTION CODES (back)

· V1 -

PAM250 - X - ABC....

Example: Part Number <u>PAM250-6-OR</u>= 250W Power Factor Corrected, 24V @ 10.5A with an OR-ring Diode and Remote On/Off. See 3rd page for PAM250 CODE TABLE AND AVAILABLE OPTIONS.



TAMURA Corporation of America

Model M250 Options (code)

12V@0.5A Aux./Fan Drive (A)

Fan Assembly (C) PF Invert (F)

Single Wire Current Share ±5% (I) Molex Connector (K)

OR-ing Diode (O) Remote On/Off Invert (S) Droop Current Share ±10% (B) DC OK Invert (E)

Field-Configurable (G)

Square Current Limit (J) Metric Mounting (M) Remote On/Off (R)

GUZYhmi7 ca d`]UbWY

Recognition to UL60601-1 CSA C22.2 No. 601.1

BAUART Certification to EN60601-1

CB Test Report in Accordance with IEC60601-1 CE Decleration to Low Voltage Directive 2006/95/EC



Surge & ESD Test Levels

EN61000-4-5 Level 3 EN61000-4-2 Level 2

EN61000-3-2 for Class A EN61000-4-2 Level 3 (Air Only)

EN61000-4-4 Level 3 EN61000-4-11 CISPR 11 and 22 FCC Part 15 Class B (conducted)

Physical Specifications

Dimensions: (HxWxL) 1.5" x 4.0" x 7"

0 to 70°C; rated power to 50°C Operating Temp:

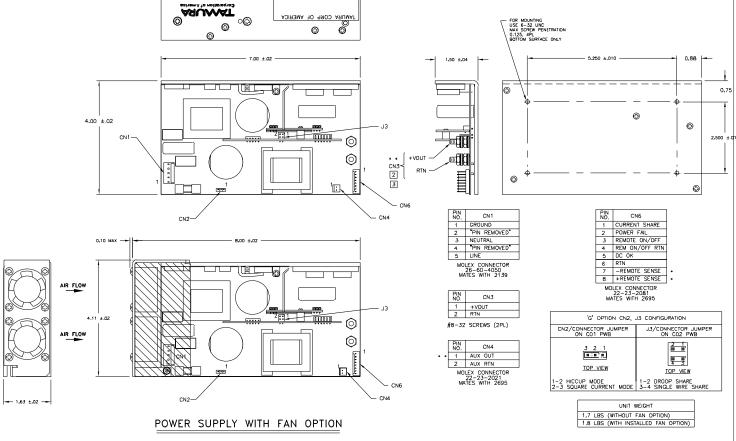
derate linearly to 50% at 70°C.

Relative Humidity: 5% to 90%, non-condensing

Storage: -50 to 85°C/20-90% RH

Altitude:

40,000' storage



3 OPTIONAL-MOLEX CONNECTOR (OPTION 'K'-LIMITED TO 7A) MAY BE SPECIFIED FOR CNJ INSTEAD OF STANDARD OUTPUT STUDS.

2 DO NOT EXCEED 17 INCH-LBS (MAX TORQUE) WHEN INCHENNING TOP NUTS ON OUTPUT STUDS,

1. FOR CLARITY NOT ALL ITEMS ARE SHOWN IN EACH VIEW.

* WARNING:

DAMAGE WILL OCCUR IF REMOTE SENSE LEADS (CN6-7 & CN6-8) ARE REVERSED OR USED WITH LOAD DISCONNECTED FROM OUTPUT (CN3).

FOR PROPER REGULATION OF AUXILIARY OUTPUT, APPLY AT LEAST 10% OF RATED LOAD TO VOUT. * * NOTE:

© Copyright 2011 TAMURA CORPORATION OF AMERICA. Specifications subject to change without notice.







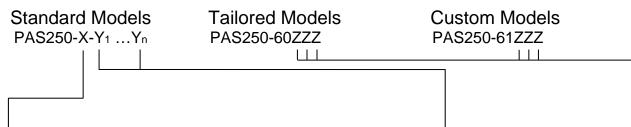




PRODUCT CODE TABLE



PAM250 Series Power Supply



	•			
	Voltage and Co	urrent Ratings	Standard Options	
X Codes	Volts	Amps	Y Code Descriptions	
1	Not Available		A 12Vdc, 0.5A Auxiliary Output** B Droop Share*	
2	Not Available		C Fan Assembly** E DCOK Invert F PF Invert	
3	Not Available		G Field configurable options – B, I, and J I Single Wire Share*	
4	12.0	21.0	J Square Current Limit K Molex Connector, 7A max. (#8 stud standard)	
5	15.0	17.0	M Metric Mounting O ORing Diode	
6	24.0	10.5	R Remote On/Off (closed is OFF) S Remote On/Off Invert (open is OFF)	
7	28.0	9.0	*Includes Option J	
8	36.0	7.2	**Options A and C are not available together	
9	48.0	5.5	Tailored Units (no safety changes)	
			60ZZZ, where ZZZ = Factory Assigned Number Harnesses Added, Special test data, Etc.	
			Custom Units (safety critical changes)	
			61ZZZ, where ZZZ = Factory Assigned Number	

X-ON Electronics

Largest Supplier of Electrical and Electronic Components

Click to view similar products for Switching Power Supplies category:

Click to view products by Tamura manufacturer:

Other Similar products are found below:

70841011 73-551-0005 AAD600S-4-OP R22095 HWS50A-5/RA KD0204 9021 S-15F-12 LDIN100150 LPM000-BBAR-01 LPX17S-C EVS57-10R6/R FDC40-24S12 FRV7000G 22929 CQM1IA121 40370121900 VI-PU22-EXX 40370121910 LDIN5075 432703037161 WRB01X-U LPX140-C 08-30466-1040G 09-160CFG 70841004 70841025 VPX3000-CBL-DC LPM000-BBAR-05 LPM000-BBAR-08 LPM124-OUTA1-48 LPM000-BBAR-07 LPM109-OUTA1-10 LPM616-CHAS 08-30466-1055G 08-30466-2175G DMB-EWG TVQF-1219-18S 6504-226-2101 CQM1IPS01 XPFM201A+ MAP80-4000G LFP300F-24-TY SMP21-L20-DC24V-5A VI-MUL-ES 08-30466-0065G CME240P-24 VI-RU031-EWWX 08-30466-0028G S82Y-TS01