

Radial Lead Inductors(Coils) For Power Line

Conformity to RoHS Directive

SL Series SL1215

FEATURES

- This is a low Rdc, best for the power supply line.
- There is a series of many types from low inductance to high inductance in large current.
- It is a product conforming to RoHS directive.

APPLICATIONS

Televisions, CRT displays, printers, and various types of electronic products.

SPECIFICATIONS

Operating temperature range	−40 to +85°C
Operating temperature range	[Including self-temperature rise]
Storage temperature range	-40 to +85°C [Unit of products]
Terminal strength	9.8N min.*
Flow soldering condition	260°C /10 seconds

^{*} Only for lead type specification. Wire type's specification depends on the vibration test.

PRODUCT IDENTIFICATION

SL	1215 -	100	Κ	3R6	- PF
(1)	(2)	(3)	(4)	(5)	(6)

(1)Series name

(2)Dimensions

Туре	Dimension	Lead pitch
1215 ø12×14.5mm	11mm (10 to 100μH for wire type)	
1215	Ø12×14.511111	7.5mm (150 to 5600µH for lead type)

(3)Inductance value

100	10μΗ	
102	1000μΗ	

(4)Inductance tolerance

٠,		
	K	±10%

(5)Rated current

3R6	3.6A	
R20	0.2A	

(6)Lead-free compatible product

PF Lead-free compatible product	
---------------------------------	--

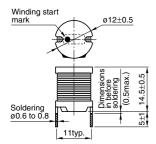
PACKAGING STYLE AND QUANTITIES

Packaging style	Quantity	
Bulk	100 pieces/tray	

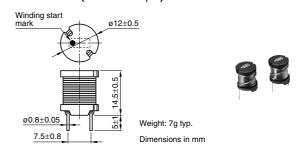
[•] Conformity to RoHS Directive: This means that, in conformity with EU Directive 2002/95/EC, lead, cadmium, mercury, hexavalent chromium, and specific bromine-based flame retardants, PBB and PBDE, have not been used, except for exempted applications.



SHAPES AND DIMENSIONS WIRE TYPE (10 to 100µH)



LEAD TYPE (150 to 5600μH)



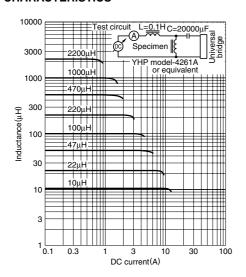
ELECTRICAL CHARACTERISTICS

lundi rata una a	Inductance tolerance	DC resistance (Ω)max.	Rated current(A)*max.			
Inductance (μΗ)			Based on inductance	Based on	Part No.	Lead wire style
		(22)111021.	change	temperature rise		
10	±10%	0.019	9.8	3.6	SL1215-100K3R6-PF	Wire type
15	±10%	0.022	8.9	3.3	SL1215-150K3R3-PF	Wire type
22	±10%	0.031	7.2	2.8	SL1215-220K2R8-PF	Wire type
33	±10%	0.044	6	2.3	SL1215-330K2R3-PF	Wire type
47	±10%	0.059	4.9	2	SL1215-470K2R0-PF	Wire type
68	±10%	0.073	4.2	1.8	SL1215-680K1R8-PF	Wire type
100	±10%	0.1	3.4	1.5	SL1215-101K1R5-PF	Wire type
150	±10%	0.15	2.8	1.3	SL1215-151K1R3-PF	Lead type
220	±10%	0.26	1.9	1	SL1215-221K1R0-PF	Lead type
330	±10%	0.32	1.8	0.91	SL1215-331KR91-PF	Lead type
470	±10%	0.48	1.6	0.72	SL1215-471KR72-PF	Lead type
680	±10%	0.73	1.3	0.58	SL1215-681KR58-PF	Lead type
1000	±10%	0.96	1.1	0.51	SL1215-102KR51-PF	Lead type
1500	±10%	1.4	0.9	0.42	SL1215-152KR42-PF	Lead type
2200	±10%	2.5	0.7	0.31	SL1215-222KR31-PF	Lead type
3300	±10%	3.3	0.6	0.27	SL1215-332KR27-PF	Lead type
5600	±10%	6.4	0.47	0.2	SL1215-562KR20-PF	Lead type

 $^{^{\}ast}$ Rated current: Value obtained when current flows and self-temperature has risen to 25 $^{\circ}\text{C}.$

Rdc: MILLIOHM METER VP-2941A MATSUSHITA, or equivalent

TYPICAL ELECTRICAL CHARACTERISTICS INDUCTANCE CHANGE vs. DC SUPERPOSITION CHARACTERISTICS



[•] Test equipment Inductance:LCR METER YHP4261A, or equivalent

[•] All specifications are subject to change without notice.

X-ON Electronics

Largest Supplier of Electrical and Electronic Components

Click to view similar products for Fixed Inductors category:

Click to view products by TDK manufacturer:

Other Similar products are found below:

MLZ1608M6R8WTD25 MLZ1608N6R8LT000 MLZ1608N3R3LTD25 MLZ1608N3R3LTD00 MLZ1608N150LT000 MLZ1608N150LT000 MLZ1608M150WTD25 MLZ1608M3R3WTD25 MLZ1608M3R3WTD00 MLZ1608M150WT000 MLZ1608A1R5WT000 MLZ1608N1R5LT000 PCMB053T-1R0MS PCMB053T-1R5MS PCMB104T-1R5MS CR32NP-100KC CR32NP-151KC CR32NP-180KC CR32NP-181KC CR32NP-390KC CR32NP-3R9MC CR32NP-680KC CR32NP-820KC CR32NP-8R2MC CR43NP-390KC CR43NP-560KC CR43NP-680KC CR54NP-181KC CR54NP-470LC CR54NP-820KC CR54NP-8R5MC MGDQ4-00004-P MGDU1-00016-P MHL1ECTTP18NJ MHL1JCTTD12NJ PE-51506NL PE-53601NL PE-53630NL PE-53824SNLT PE-92100NL PG0434.801NLT PG0936.113NLT PM06-2N7 PM06-39NJ HC2LP-R47-R HC3-2R2-R HC3-R50-R HC8-1R2-R HCF1305-3R3-R 1248AS-H-6R8N=P3