



# 3-terminal filters

For automotive large-current power line

# YFF-AH series

YFF31AH 3216 [1206 inch]\* Feed through filter

\* Dimensions Code JIS[EIA]



## REMINDERS FOR USING THESE PRODUCTS

Before using these products, be sure to request the delivery specifications.

#### SAFETY REMINDERS

Please pay sufficient attention to the warnings for safe designing when using this products.

⚠ REMINDERS
Do not use or store in locations where there are conditions such as gas corrosion (salt, acid, alkali, etc.).
Before soldering, be sure to preheat components.  The preheating temperature should be set so that the temperature difference between the solder temperature and product temperature does not exceed 150°C.
Soldering corrections after mounting should be within the range of the conditions determined in the specifications.  If overheated, a short circuit, performance deterioration, or lifespan shortening may occur.
Self heating (temperature increase) occurs when the power is turned ON, so the tolerance should be sufficient for the set thermal design.
Do not use for a purpose outside of the contents regulated in the delivery specifications.
The products listed on this catalog are intended for use in automotive electronic equipment under a normal operation and use condition.
The products are not designed or warranted to meet the requirements of the applications listed below, whose performance and/or quality require a more stringent level of safety or reliability, or whose failure, malfunction or trouble could cause serious damage to society, person or property.

If you intend to use the products in the applications listed below or if you have special requirements exceeding the range or conditions

- (1) Aerospace/aviation equipment
- (2) Transportation equipment (electric trains, ships, etc.)

set forth in the each catalog, please contact us.

- (3) Medical equipment
- (4) Power-generation control equipment
- (5) Atomic energy-related equipment
- (6) Seabed equipment
- (7) Transportation control equipment

- (8) Public information-processing equipment
- (9) Military equipment
- (10) Electric heating apparatus, burning equipment
- (11) Disaster prevention/crime prevention equipment
- (12) Safety equipment
- (13) Other applications that are not considered general-purpose applications

When designing your equipment even for general-purpose applications, you are kindly requested to take into consideration securing protection circuit/device or providing backup circuits in your equipment.



## 3-terminal filters

Product compatible with RoHS directive Lead-free compatible

For automotive large-current power line

## Overview of the YFF-AH series

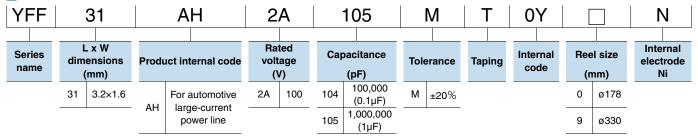
#### **FEATURES**

- Ocompact and high-performance EMC countermeasure components specialized for in-vehicle applications Also demonstrates an excellent effect for decoupling use
- Ocompliant with AEC-Q200
- OGood attenuation characteristic in wide bandwidth.
- OSupports large current (6 to 10 A)

#### **APPLICATION**

EMC countermeasure and decoupling in power lines for various in-vehicle electronic equipment such as ECUs, car navigation systems, invehicle camera systems, millimeter wave radar systems, etc.

#### PART NUMBER CONSTRUCTION



#### PACKAGING STYLE AND SPECIFICATIONS

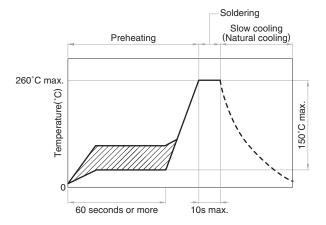
Type	Package quantit	Individual weight		
туре	ø178	ø330	(g)	
YFF31AH	2,000	10,000	0.0342	

RoHS Directive Compliant Product: See the following for more details. https://product.tdk.com/info/en/environment/rohs/index.html

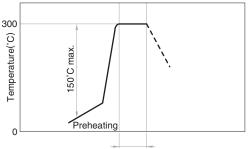
## Overview of the YFF-AH series

#### RECOMMENDED SOLDERING CONDITION

#### **■ REFLOW SOLDERING**



#### ☐HAND SOLDERING



Make as short as possible (within three seconds)

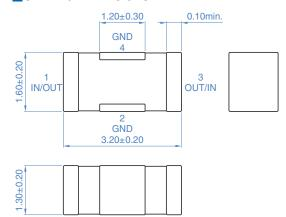
#### PRECAUTIONS FOR HANDLING

- $\bigcirc$  Before soldering, be sure to preheat components. The  $\Delta T$  preheating temperature must be 150°C max. with attention paid to thermal shock.
- Onatural cooling of components in the air is recommended. On the other hand, when dipping them in a solvent for purposes, such as cleaning, make sure that the temperature difference  $(\Delta T)$  is 100°C.
- Owhen performing hand soldering for circuit modification, apply the soldering iron to the copper foil area of the printed circuit board for 3 seconds or less. The temperature of the iron tip should not exceed 300°C.
- Ouse a wrist band to discharge static electricity in your body through the grounding wire.
- When incorporating the printed circuit board on which this product is mounted into a frame, etc., do not apply stress to the product through local bending of the board by tightening of screws, etc.

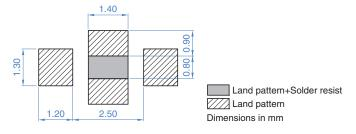


# YFF-AH series YFF31AH type (Feed through filter)

#### **SHAPE & DIMENSIONS**



#### ■ RECOMMENDED LAND PATTERN



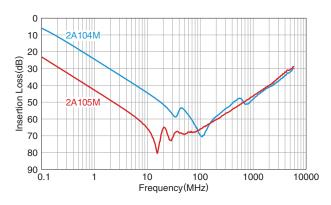
#### **ELECTRICAL CHARACTERISTICS**

#### **□CHARACTERISTICS SPECIFICATION TABLE**

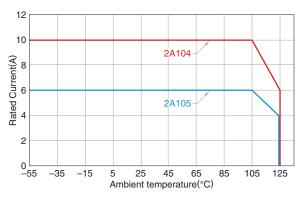
Insertion loss 40dB frequency range (MHz)	Rated voltage Edc (V)	Rated current ldc (A)	Operating temperature range (°C)	Storage temperature range (After mount) (°C)	Part No.*
0.8 to 2000	100	DC6A/105°C DC4A/125°C	-55 to +125	-55 to +125	YFF31AH2A105MT0Y0N
0.8 to 2000	100	DC6A/105°C DC4A/125°C	-55 to +125	-55 to +125	YFF31AH2A105MT0Y9N
7 to 2000	100	DC10A/105°C DC6A/125°C	-55 to +125	-55 to +125	YFF31AH2A104MT0Y0N
7 to 2000	100	DC10A/105°C DC6A/125°C	-55 to +125	-55 to +125	YFF31AH2A104MT0Y9N

<sup>\*</sup> The part numbers are TDK's standard specification products.

#### ■INSERTION LOSS VS. FREQUENCY CHARACTERISTICS



#### ■ ELECTRICAL CURRENT RATING DERATING



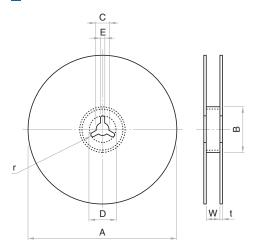
<sup>\*</sup> Make sure to connect the GND terminal of this product and the GND of the mounting circuit board by using through holes so that the distance between them is the shortest.

A Please be sure to request delivery specifications that provide further details on the features and specifications of the products for proper and safe use. Please note that the contents may change without any prior notice due to reasons such as upgrading.



# YFF-AH series Packaging style

#### REEL DIMENSIONS

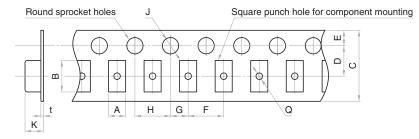


Unit: mm

Reel	A	В	С	D	E	W	t	r
ø178	ø178±2.0	ø60±2.0	ø13±0.5	ø21±0.8	2.0±0.5	9.0±0.3	2.0±0.5	1.0
ø330	ø382 max.(ø330 nom.)	ø50 min.	ø13±0.5	ø21±0.8	2.0±0.5	10.0±1.5	2.0±0.5	1.0

#### **TAPE DIMENSIONS**

#### Plastic tape



Unit: mm

Туре	Α	В	С	D	Е	F	G	Н	J	K	t	Q
YFF31AH	1.9 typ.	3.5 typ.	8.0±0.3	3.5±0.05	1.75±0.1	4.0±0.1	2.0±0.05	4.0±0.1	ø1.5+0.1/-0	2.5 max.	0.3 max.	ø0.5 min.

## **X-ON Electronics**

Largest Supplier of Electrical and Electronic Components

Click to view similar products for Feed Through Capacitors category:

Click to view products by TDK manufacturer:

Other Similar products are found below:

4700-003MLF 4700-053LF 4701-001MLF 4701-002MLF 0805J1000101MCTE01 SSM1-402E-05B SSM1-402E-10B SSM1-501P-10T1 SSM1-402E-10T1 SSM1-152P-05T1 4700-009MLF SSM1-101Z-05B SSM1F-402E-10T1 SSM1-202P-05T1 0805J0500471MATE03 PSM4-103Z-20T0 0805J1000470MATE03 SSM1-402Z-10T1 PSM4F-402Z-20T0 NFM31HK103R2A3L NFM15CC222D1C3D NFM18PC225B1A3D NFM18PS105D0J3D NFM18CC101R1C3D/BKN CX0603MRX5R6BB224 CX0603MRX7R9BB103 CX0805MRX7R0BB103 CX1206MKX7R7BB224 0805J0500473MXTE03 0805J0500223MXTE03 0805J1000102MXTE07 CX0603MRX7R0BB472 PSM4-103Z-20B DSS1NB32A223Q91A DSS1NB31H104Q91A NFE61PT330B1H9L NFM21HC223R1H3D NFM21PC225B0J3D NFM31KC104R1H3L NFM3DCC102R1H3L NFM3DCC223R1H3L NFM3DPC223R1H3L NFM41CC471R2A3L DSS1NB32A102Q91A NFM18CC222R1C3D NFM18PS474R0J3D NFM21HC105R1C3D NFM21PC224R1C3D NFM31KC104R2A3L NFM31KC223R1H3L