

RoHS

### **FEATURES**

- 0.25% linearity (100% stroke)
- Large 1/16" core-to-bore clearance
- Shock and vibration tolerant
- Electromagnetic/electrostatic shielding
- High temperature (220°C) version available
- Calibration certificate supplied with each unit

### **APPLICATIONS**

- Process control
- Factory automation
- Materials testing
- Metrology
- Applications with large misalignments
- General industrial

# HR SERIES

General Purpose LVDT

### **SPECIFICATIONS**

- High Reliability
- Large core-to-bore clearance
- Stroke ranges from ± 0.05 to ±10 inches
- \* AC operation from 400Hz to 5kHz
- Stainless steel housing
- Imperial or metric threaded core
- Many options and accessories

The **HR Series** general purpose LVDTs provide the optimum performance required for a majority of applications. The large 1/16 inch [1.6mm] bore-to-core radial clearance provides for ample installation misalignments and therefore reduces the application costs. Featuring a high output voltage and a broad operating frequency range, these versatile and highly reliable LVDTs deliver worry-free and precise position measurements.

Available in a variety of stroke ranges from ±0.05 to ±10 inches, the HR Series can be configured with a number of standard options including guided core, small diameter/low mass core. High temperature (200°C) operation and Mild Radiation Resistance versions are also available *(consult factory)*. The HR Series is compatible with the full line of Measurement Specialties LVDT signal conditioners.

Like in most of our LVDTs, the HR windings are vacuum impregnated with a specially formulated, high temperature, flexible resin, and the coil assembly is potted inside its housing with a two-component epoxy. This provides excellent protection against hostile environments such as high humidity, vibration and shock.

### PERFORMANCE SPECIFICATIONS

ELECTRICAL SPECIFICATIONS												
Parameter	HR 050	HR 100	HR 200	HR 300	HR 500	HR 1000	HR 2000	HR 3000	HR 4000	HR 5000	HR 7500	HR 10000
Stroke range	±0.05 [±1.27 ]	±0.1 [±2.54]	±0.2 [±5.08]	±0.3 [±7.62]	±0.5 [±12.7]	±1 [±25.4]	±2 [±50.8]	±3 [±76.2]	±4 [±101.6]	±5 [±127]	±7.5 [±190.5]	±10 [±254]
Sensitivity V/V/inch [mV/V/mm]	5.8 [228]	4.2 [165]	2.5 [98.4]	1.3 [51.2]	0.7 [27.6]	0.39 [15.4]	0.23 [9.1]	0.25 [9.8]	0.20 [7.9]	0.14 [5.5]	0.13 [5.1]	0.07 [2.8]
Output at stroke ends, mV/V (*)	290	420	500	390	350	390	460	750	800	700	975	700
Phase shift	-1°	-5°	-4°	-11°	-1°	-3°	+5°	+11°	+1°	+3°	+1°	-5°
Input impedance (PRIMARY)	430Ω	1070Ω	1150Ω	1100Ω	460Ω	460Ω	330Ω	315Ω	275Ω	310Ω	260Ω	550Ω
Output impedance (SECONDARY)	4000Ω	5000Ω	4000Ω	2700Ω	375Ω	320Ω	300Ω	830Ω	400Ω	400Ω	905Ω	750Ω
Non-linearity		•		•		±%	of FR	•				
@ 50% stroke	0.10	0.10	0.10	0.10	0.15	0.15	0.15	0.15	0.15	0.15	/	0.15
@100% stroke (maximum)	0.25	0.25	0.25	0.25	0.25	0.25	0.25	0.25	0.25	0.25	0.25	0.25
@125% stroke	0.25	0.25	0.25	0.35	0.35	1.00	0 .50 (**)	0 .50 <i>(**)</i>	0 .50 (**)	1.00 <i>(**</i> )	/	1.00 (**)
@150% stroke	0.50	0.50	0.50	0.50	0.75	1.30 (**)	1.00 (**)	1.00 (**)	1.00 (**)	/	/	/
Input voltage	3 VRMS sine wave											
Input frequency	400Hz to 5kHz											
Test frequency	2.5kHz	2.5kHz										
Null voltage	0.5% of	0.5% of FRO, maximum										

ENVIRONMENTAL SPECIFICATIONS & MATERIALS					
Operating temperature	-65°F to +300°F [-55°C to 150°C]				
Shock survival	1,000 g (11ms half-sine)				
Vibration tolerance	20 g up to 2KHz				
Housing material	AISI 400 Series stainless steel				
Electrical connection	Six lead-wires, 28 AWG stranded Copper, PTFE insulated, 1 foot [30cm] long (longer wires optional)				
IEC 60529 rating	IP61				

Notes:

Dimensions are in inch [mm]

All values are nominal unless otherwise noted

Electrical specifications are for the test frequency indicated in the table

FR: Full Range is the stroke range, end to end; FR=2xS for  $\pm S$  stroke range

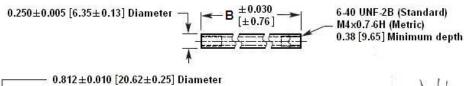
FRO (Full Range Output): Algebraic difference in outputs measured at the ends of the range

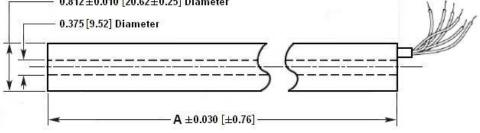
(\*) Unit for output at stroke ends is millivolt per volt of excitation (input voltage)

(\*\*) Requires special reduced core length

### MECHANICAL SPECIFICATIONS

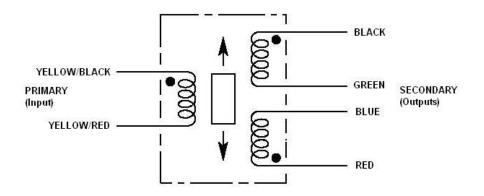
Parameter	HR 050	HR 100	HR 200	HR 300	HR 500	HR 1000	HR 2000	HR 3000	HR 4000	HR 5000	HR 7500	HR 10000
Body length "A"	1.13	1.81	2.50	3.22	5.50	6.63	10.00	12.82	15.64	17.88	24.09	30.85
	[28.7]	[46.0]	[63.5]	[81.8]	[139.7]	[168.4]	[254]	[325.6]	[397.3]	[454.2]	[611.9]	[783.6]
Core length "B"	0.80	1.3	1.65	1.95	3.45	4.00	5.30	5.60	7.00	7.00	7.00	8.50
	[20.3]	[33.0]	[41.9]	[49.5]	[87.6]	[101.6]	[134.6]	[142.2]	[177.8]	[177.8]	[177.8]	[215.9]
Body weight, oz	1.13	1.69	2.12	2.72	3.85	4.45	5.93	7.94	10.41	11.99	16.16	20.46
[g]	[32]	[48]	[60]	[77]	[109]	[126]	[168]	[225]	[295]	[340]	[458]	[580]
Core weight, oz	0.14	0.21	0.28	0.35	0.64	0.74	0.95	0.99	1.27	1.27	1.27	1.52
[g]	[4]	[6]	[8]	[10]	[18]	[21]	[27]	[28]	[36]	[36]	[36]	[43]





Dimensions are in inch [mm]

### WIRING INFORMATION



Connect blue (BLU) to green (GRN) for differential output

#### **ORDERING INFORMATION**

Description	Model	Part Number	De	escription	Model	Part Number		
±0.05 inch LVDT	HR 050	02560389-000 ±2 i		inch LVDT	HR 2000	02560396-000		
±0.1 inch LVDT	HR 100	02560390-000 ±3 i		inch LVDT	HR 3000	02560398-000		
±0.2 inch LVDT	HR 200	02560391-000 ±4 i		inch LVDT	HR 4000	02560399-000		
±0.3inch LVDT	HR 300	02560392-000 ±5 i		inch LVDT	HR 5000	02560400-000		
±0.5 inch LVDT	HR 500	02560394-000 ±7.5		.5 inch LVDT	HR 7500	02561011-000		
±1 inch LVDT	HR 1000	02560395-000 ±10		0 inch LVDT	HR 10000	02560401-000		
OPTIONS								
5.0 kHz calibration			HR 050, 100, 200 and 500 only		XXXXXXXX-002			
Metric threaded core	9		All models		XXXXXXXX-006			
Guided core			All models		XXXXXXXX-010			
Small-diameter/low-	mass core (con	sult factory for mass a	Consult factory		XXXXXXXX-020			
10 foot long lead-wir	es		Consult factory		XXXXXXXX-040			

<u>Note</u>: Add multiple option dash numbers together to determine proper ordering suffix Example: HR 1000, ±1 inch, with 5 kHz calibration and guided core, P/N 02560395-012

ACCESSORIES						
Core connecting rod, 6 inches long, 6-40 threads	05282947-006					
Core connecting rod, 12 inches long, 6-40 threads	05282947-012					
Core connecting rod, 24 inches long, 6-40 threads	05282947-024					
Core connecting rod, 36 inches long, 6-40 threads	05282947-036					
Core connecting rod, 6 inches long, M4x0.7 metric threads	05282978-006					
Core connecting rod, 12 inches long, M4x0.7 metric threads	05282978-012					
Mounting block	04560952-000					

#### **NORTH AMERICA**

Measurement Specialties, Inc., a TE Connectivity company Tel: 800-522-6752 Email: <u>customercare.frmt@te.com</u>

#### EUROPE

Measurement Specialties (Europe), Ltd., a TE Connectivity Company Tel: 800-440-5100 Email: <u>customercare.bevx@te.com</u>

#### ASIA

Measurement Specialties (China) Ltd., a TE Connectivity company Tel: 0400-820-6015 Email: <u>customercare.shzn@te.com</u>

#### TE.com/sensorsolutions

Measurement Specialties, Inc., a TE Connectivity company.

Measurement Specialties, TE Connectivity, TE Connectivity (logo) and EVERY CONNECTION COUNTS are trademarks. All other logos, products and/or company names referred to herein might be trademarks of their respective owners.

The information given herein, including drawings, illustrations and schematics which are intended for illustration purposes only, is believed to be reliable. However, TE Connectivity makes no warranties as to its accuracy or completeness and disclaims any liability in connection with its use. TE Connectivity's obligations shall only be as set forth in TE Connectivity's Standard Terms and Conditions of Sale for this product and in no case will TE Connectivity be liable for any incidental, indirect or consequential damages arising out of the sale, resale, use or misuse of the product. Users of TE Connectivity products should make their own evaluation to determine the suitability of each such product for the specific application.

 $\ensuremath{\textcircled{\sc 0}}$  2015  $\ensuremath{\sc TE}$  Connectivity Ltd. family of companies  $\ensuremath{\sc All}$  Rights Reserved.



## **X-ON Electronics**

Largest Supplier of Electrical and Electronic Components

Click to view similar products for Linear Displacement Sensors category:

Click to view products by TE Connectivity manufacturer:

Other Similar products are found below :

 9810405
 9810421
 Z4D-F04A
 05282945-012
 67010001-000
 ZG-RPD11
 9810907
 9810908
 04-0760-0006
 LCPL Wiper-01
 04-0882-0237

 02560412-006
 04-0847-0023
 02560618-000
 RP12250L223BWB
 RP12300L223BWB
 02560390-000
 02350512-000
 02560394-000

 HMC1512-TR
 E3S-DBP21
 E3FC-RN21
 E3FC-DP23
 E3FC-DP13 2M
 LCPL400-10K
 060-3613-02
 F38000100
 F38000105
 F38000205

 F38000206
 SPS-L035-LATS
 SPS-L075-HALS
 SPS-L225-HALS
 SPS-L225-HDLS
 02560407-000
 02560405-000
 02560408-000

 000
 02560406-000
 02560542-000
 02560541-000
 02560545-000
 02560992-000
 05282946-006
 02560395-000
 02560389-000
 02560391-000

 05282947-012
 02560398-000
 04560950-000
 02560545-000
 02560992-000
 05282946-006
 02560395-000
 02560391-000